CANADIAN JOURNAL OF DENTAL HYGIENE · JOURNAL CANADIEN DE L'HYGIÈNE DENTAIRE
THE OFFICIAL JOURNAL OF THE CANADIAN DENTAL HYGIENISTS ASSOCIATION



Exploring the views of and challenges experienced by dental hygienists practising in a multicultural society: A pilot study

The influence of social support on dental care utilization among older adults in Canada

Proceedings of the 3rd North American/Global Dental Hygiene Research Conference

**EDITORIALS** 

Personal technology in the classroom Beyond the boundaries: Discovery, innovation, and

transformation...through collaboration



When it comes to lasting results and efficacy, Philips Zoom WhiteSpeed LED outshines the competition. In a clinical study, WhiteSpeed provided over 50% better whitening than Opalescence Boost, both immediately following the procedure and after seven and 30 days. It's clinically proven to whiten teeth up to eight shades in just 45 minutes, and 99% of consumers experienced little to no sensitivity with WhiteSpeed. Lasting results with minimal sensitivity — that's the bright side of Zoom WhiteSpeed.

Ask about Philips Zoom WhiteSpeed today.

Call (800) 278-8282 or visit philipsoralhealthcare.com

- \* In the United States
- <sup>1</sup> Data on file, 2013.
- <sup>2</sup> Excluding prep time.

© 2014 Philips Oral Healthcare, Inc. All rights reserved. PHILIPS and the Philips shield are trademarks of Koninklijke Philips N.V. Sonicare, the Sonicare logo, DiamondClean, FlexCare Platinum, FlexCare, FlexCare+, ProResults, Sonicare For Kids and AirFloss are trademarks of Philips Oral Healthcare. All other trademarks are property of Discus Dental, LLC.





#### Katherine Zmetana, DipDH, DipDT, EdD Regina, Saskatchewan

#### **Editorial Board**

Arlynn Brodie, BPE, MHS, RDH University of Alberta Ava Chow, PhD, RDH University of Alberta Laura Dempster, PhD, RDH University of Toronto Indu Dhir, MS, RDH Canadian Academy of Dental Health Sciences Leeann Donnelly, PhD, RDH University of British Columbia Zul Kanji, MSc, RDH University of British Columbia Denise Laronde, PhD, RDH University of British Columbia Barbara Long, BGS, SDT, RDH Kingston, Ontario Peggy J. Maillet, DipDH, MEd Dalhousie University Rae McFarlane, MEd, RDH University of British Columbia

#### Publisher

Canadian Dental Hygienists Association 1122 Wellington St W, Ottawa, ON K1Y 2Y7 Tel: 613-224-5515 or 1-800-267-5235 Fax: 613-224-7283; Email: journal@cdha.ca

#### **Managing Editor**

Megan Sproule-Jones, MA

#### Production

Mike Roy, Daniel Bianchi

#### Advertising

Peter Greenhough, Keith Communications Inc. 1-800-661-5004 or pgreenhough@keithhealthcare.com

©2014 CDHA. All material subject to this copyright may be photocopied or downloaded from www.cdha.ca/cjdh for non-commercial scientific or educational purposes. All uses of journal content must include a bibliographic citation, including author(s), article title, journal name, year, volume and page numbers, and URL.

Front cover: ©iStockphoto.com/ aleksandarvelasevic, modified to represent the seasonal quarterly publication of the journal.

ISSN 1712-171X (Print) ISSN 1712-1728 (Online)

Canada Post Publications Mail agreement #40063062. Return undeliverables to CDHA, 1122 Wellington St W, Ottawa, ON K1Y 2Y7

Printed by Dollco/LoweMartin Group.



			IΔ	

Beyond the boundaries: Discovery, innovation, and transformationthrough collaboration
Personal technology in the classroom/L'utilisation des technologies personnelles en classe
ORIGINAL RESEARCH
Exploring the views of and challenges experienced by dental hygienists practising in a multicultural society: A pilot study
The influence of social support on dental care utilization among older adults in Canada
PROCEEDINGS OF THE 3RD NORTH AMERICAN/GLOBAL DENTAL HYGIENE RESEARCH CONFERENCE
<b>Overview</b>
Plenary and scientific sessions: Short papers161
Poster session: Topics and presenters
Oral free papers: Topics and presenters
BOOK REVIEW
What's in Your Mouth? Your Guide to a Lifelong Smile and Smile! Your Guide to Esthetic Dental Treatment
INFORMATION
CJDH call for scientific editor
Letter to the editor212
CDHA national conference 2015: call for abstracts213
CJDH call for papers215
Advertisers' index215
Index to volume 48 (2014)216

The Canadian Journal of Dental Hygiene is the official peer-reviewed publication of the Canadian Dental Hygienists Association (CDHA). Published in February, May, August, and November, the journal invites submissions of original research, literature reviews, case studies, and short communications of scientific and professional interest to dental hygienists and other oral health professionals. Bilingual Guidelines for Authors are available at www.cdha.ca/cjdh.

All editorial matter in the journal represents the views of the authors and not necessarily those of CDHA or its board of directors. CDHA cannot guarantee the authenticity of the reported research. Advertisements in the journal do not imply endorsement or guarantee by CDHA of the product, service, manufacturer or provider.

CJDH is indexed in the following databases: CINAHL; EBSCOhost; ProQuest; Thomson Gale



# Sensodyne® Repair & Protect

Powered by NovaMin®

Sensodyne Repair & Protect is the first fluoride toothpaste to harness patented NovaMin® calcium and phosphate technology to do more than treat the pain of dentin hypersensitivity.

- Repairs exposed dentin\*: Builds a robust hydroxyapatite-like layer over exposed dentin and within dentin tubules. \*\*
- Protects patients from the pain of future sensitivity\*: The hydroxyapatite-like layer is up to 50% harder than the underlying dentin<sup>6</sup> and resistant to daily mechanical and chemical challenges.<sup>16-8</sup>

\* With twice-daily brushing



Think beyond pain relief and recommend Sensodyne Repair & Protect

"/® or licensee **GlaxoSmithKline** Consumer Healthcare Inc. Mississauga, Ontario L5N 6L4 ©2014 GlaxoSmithKline

## Beyond the boundaries: Discovery, innovation, and transformation. . . through collaboration

Rebecca S Wilder\*, MS, RDH; Katherine Zmetana<sup>§</sup>, DipDH, DipDT, EdD

The third North American/Global Dental Hygiene Research Conference, held in October in Bethesda, Maryland, was a resounding success. It certainly held true to its mandate to go beyond boundaries, with dental hygienists from 13 countries participating as presenters and as attendees. Discovery, innovation, and transformation were around every corner of the conference venue and in every workshop. But the spirit that animated those conceptual goals was one of collaboration.

Nowhere was this intention observed more explicitly than at the pre-conference working meetings of the Canadian Dental Hygienists Association's Research Advisory Committee and the National Center for Dental Hygiene Research and Practice. After daylong separate meetings to revise, develop, and discuss respective strategic plans and research priorities, the groups came together with representatives of the International Federation of Dental Hygienists as well as members of the American Dental Hygienists' Association Council on Research. This meeting of national and international minds resulted in a sharing of research agendas and visions of future research focus for our dental hygiene profession.

The collective research meeting also resulted in the recognition that our dental hygiene organizations share essentially common interests and goals. Of no surprise, global areas of concern include oral cancer, tobacco cessation, infection control, and health care for aging populations. Yet we also continue to discover, and confirm, more and more oral—systemic links that will have profound effects on the health care professions in general. Consensus appears to be that research strategies should be both patient/client centred and population focused. Core professional



Rebecca S Wilder



Katherine Zmetana

education and continuing development, including augmented training in research, are also considered of high importance.

impact of this discovery commonalities was immediate. What followed in the meeting was a brainstorming of ways that our common research efforts could be not only shared, but also collected in a more central manner. Participants acknowledged that, although the dental hygiene research community is relatively small, it is growing. Coordinating our research in a purposeful way could advance our efforts maximally using the minimum resources that are available. Working collaboratively, not in independent silos, just makes sense if we hope to realize our ambitious agendas. To open lines of communication and promote cooperation it was agreed that meeting together more often would be ideal; with social technology, that shouldn't be too difficult! Suggestions were made about exploring the possibilities of accessing a common research portal for reference and resources to help fulfill this dream of active sharing and collaboration. We await the exciting new opportunities that may come of this first brief get-together.

Not only does research give rise to clinical results in the way of improved

treatment, better materials, and advanced applications of technology, but it also has a social impact—on access to care, education, and public and private policies on oral health. The Bethesda conference brought together like minds who reiterated the value of such achievements and confirmed that the world is indeed small. As oral health professionals, we have much in common in our research visions; what was made clear at this conference was that together we are stronger. Here's to a future of continuing the discovery, innovation, and transformation. . .through global collaboration.

Correspondence to: Katherine Zmetana; scientificeditor@cdha.ca

<sup>\*</sup>Editor-in-chief, Journal of Dental Hygiene, American Dental Hygienists' Association; Professor, University of North Carolina School of Dentistry, Chapel Hill, NC, USA \*Scientific editor, Canadian Journal of Dental Hygiene, Canadian Dental Hygienists Association

<sup>© 2014</sup> American Dental Hygienists' Association and the Canadian Dental Hygienists Association

#### IN THIS ISSUE

In this issue of the journal, we are proud to present the collected proceedings of the 3rd North American/Global Dental Hygiene Research Conference (p. 159) for your review. They provide a body of reading that is rich in discovery, innovative in presentation, and transformational in information that will support our professional practice. Thank you to the conference organizers, Dr. Jane Forrest and Dr. Ann Spolarich, as well as to the conference presenters and corporate sponsors for making the meeting possible.

In addition, this issue features two original research articles on timely topics, particularly given the global arena of research as described above. The first, by Carole Charbonneau, Deirdre Kelly, and Leeann Donnelly (p. 139), explores the challenges experienced by dental hygienists practising in a multicultural society. The second, by Michael Campo

and Yongjie Yon (p. 147), examines the influence of social support on dental care utilization among older adults in Canada, using data from Statistics Canada's Canadian Community Health Survey (cycle 2.1).

You will also find among these pages Mandy Hayre's first editorial as CDHA president, on the use of personal technology in the classroom (p. 133), a letter to the editor from Heather Nelson in support of researching dental hygiene education (p. 212), and the complete index to volume 48 (p. 216). Finally, we are delighted to offer you the first instalment from our new book review program, which is aptly managed by editorial board member Rae McFarlane: What's in Your Mouth? Your Guide to a Lifelong Smile and Smile! Your Guide to Esthetic Dental Treatment, reviewed by Michelle Blumer and Connie Goertson (p. 210).

### Personal technology in the classroom

Mandy Hayre, DipDH, BDSc, PID, MEd

### L'utilisation des technologies personnelles en classe

As an educator, I am naturally drawn to issues of education in my professional life. I am passionate about sharing my knowledge and clinical experience with students, and about mentoring our future dental hygienists. While clinic is often the focus of dental hygiene education, a great deal of knowledge is acquired in the classroom which is then translated and applied in clinic.

One thing that mystifies and confounds me is how the classroom has changed radically through the years. The traditional approach where students learned from the "expert" teacher standing in front of the room

has long been left behind. Gone are the days of teachers being the ultimate authority, lecturing respectful students for hours on end without challenge. Instead, behaviours such as chewing gum, eating and drinking in class, arriving late and leaving early, sleeping, and wearing inappropriate attire to class are now commonplace. This change has left the instructor in a vulnerable and difficult position. It's not easy being a faculty member in today's learning environment.

Over the last decade, an additional challenge has emerged that has all educators, including dental hygiene educators and myself, struggling to find ways to address it. This challenge is the use of personal technology, whose affordability and availability make it something that students increasingly bring and use in the classroom. My students have brought cell phones, laptops, tablets, and many other devices with Internet/interactive capabilities to class. These devices are increasingly being used during class time to text, play games, interact on social media sites such as Facebook/Twitter/WhatsApp, surf the Web or shop on eBay.<sup>1,2</sup> The two questions that my dental hygiene educator colleagues and I are trying to answer are whether or not using this technology for purposes other than learning is disrespectful and/or unprofessional; and whether multitasking during class impacts student learning and success.3



Mandy Hayre CDHA President/Présidente de l'ACHD

Attirée aux questions relatives à l'éducation, dans ma vie professionnelle. Partager mes connaissances et mes expériences cliniques avec des étudiants et agir comme mentor auprès des futures hygiénistes dentaires me passionnent. Alors que l'enseignement de l'hygiène dentaire est souvent axé sur l'aspect clinique, un vaste ensemble de connaissances est d'abord acquis en classe, avant d'être transposé et appliqué en clinique.

Ce que je trouve étonnant et déconcertant, c'est à quel point les salles de classe ont changé au cours des années. L'approche traditionnelle où les étudiants apprennent d'un professeur « expert » qui enseigne debout devant la classe appartient désormais

au passé. Finie l'époque où les enseignants ont l'autorité ultime et enseignent, sans contestation et pendant des heures interminables, à des étudiants respectueux. En revanche, les comportements tels que mâcher de la gomme, arriver en retard, partir tôt, manger, boire, dormir et porter des vêtements inappropriés en classe sont maintenant monnaie courante. Ce changement laisse l'enseignant dans une situation vulnérable et difficile. Il n'est pas facile d'être un membre du corps enseignant dans les milieux d'apprentissage d'aujourd'hui.

Au cours de la dernière décennie, un défi supplémentaire est apparu et tous les pédagogues, y compris les enseignants en hygiène dentaire et moi-même, cherchent avec difficulté des moyens d'y remédier. Ce défi est l'utilisation des technologies personnelles, ces dispositifs que les étudiants apportent et utilisent de plus en plus en classe, grâce à leur prix abordable et à leur accessibilité. Mes étudiants ont apporté en classe des téléphones cellulaires, des ordinateurs portatifs, des tablettes et plusieurs autres appareils qui permettent l'accès à Internet et ont des fonctions interactives. Ces dispositifs sont de plus en plus utilisés pendant les heures de classe pour envoyer des messages textes, jouer à des jeux, interagir sur les médias sociaux comme Facebook, Twitter, WhatsApp, naviguer sur le Web ou magasiner sur eBay. 1,2 Mes collègues en enseignement de l'hygiène dentaire et moi aimerions savoir si l'utilisation de ces appareils à des fins autres que l'acquisition de connaissances démontre un manque de respect ou de professionnalisme et si l'exécution de plusieurs tâches en même temps pendant les heures de classe aura un effet sur l'apprentissage et la réussite des étudiants.<sup>3</sup>

Les normes sociales sont des comportements approuvés par la société ou par un groupe. La problématique que crée l'utilisation

Social norms are accepted behaviours within a society or group. The problem with the use of personal technology devices is that there is currently no consensus on whether or not their use in public is acceptable etiquette.4 Instead, people are making their own decisions about what they feel is appropriate, which has resulted in both teachers and students being unsure of how to handle the issue of personal technology in the classroom. Research has shown differences in opinion between the older and younger generations, with the older generation of teachers believing that multitasking in the classroom is inappropriate while the younger generation of students is much more accepting because they have grown up with technology and use it routinely in everything they do-including learning.<sup>2,5</sup> A study of education majors found that, although 73% of students thought it may be unprofessional to text in class, 79% did so anyway; even when students are aware that texting is not permitted, they continue to do so because it is such an integral part of their lives.6 Personal technology is so intimately linked with young adults' lives that 90% report sleeping with their cell phones.6 Therefore, it is difficult to ascertain when a social norm governing the use personal technology will emerge. This makes my question of whether or not it is disrespectful or unprofessional to use personal technology in class a difficult one to answer. The resolution to the dilemma may rest with recent research findings on the impact that multitasking has on learning.

A survey of college students reported that 95% of students take their phones to class, and 92% of them use their phones for non-class related activities.<sup>7</sup> Shockingly, 10% of students reported texting during an exam,7 and another 35% of teenagers surveyed in a poll by Common Sense Media indicated that they had used their cell phone to cheat.8 Leaving aside the obvious issue of academic integrity, research is also showing that multitasking during class is negatively impacting student learning. When people perform two cognitive tasks simultaneously, there are decrements in performance and in at least one of the tasks.<sup>2,6,9</sup> This finding is supported by research which shows that distracted students perform lower than their undistracted peers,9 by as much as 30%.10 Another significant finding is that the other students who were in direct view of a multitasking peer also scored lower on the test than those who were not.9 These results demonstrate that multitasking poses a significant distraction to both the multitasker and his or her fellow students.9

My students, like students in other disciplines, want to be able to use their personal technology in class, yet evidence shows that multitasking is detrimental to their learning. How can we address this paradox? While some have suggested that perhaps banning the use of personal technology in the classroom could prove beneficial, there are strong opinions among educators both for and against this solution. Other educators have discouraged the use of technology, and some schools have considered blocking

des technologies personnelles est qu'aucun consensus n'existe quand il faut déterminer si leur usage en public est une pratique sociale acceptable.4 Les personnes décident plutôt d'ellesmêmes quel comportement est approprié, ce qui fait que les enseignants sont aussi confus que les étudiants en ce qui a trait à l'utilisation des technologies personnelles dans les salles de classe. Les recherches ont démontré des différences d'opinions entre les jeunes et leurs aînés; les enseignants plus âgés croient qu'exécuter plusieurs tâches en même temps en classe n'est pas un comportement approprié tandis que les étudiants plus jeunes acceptent cette pratique plus facilement puisqu'ils ont grandi avec la technologie et l'utilisent de façon systématique dans tout ce qu'ils font, y compris apprendre.<sup>2,5</sup> Une étude faite auprès des étudiants au niveau d'études supérieures a démontré que, même si 73 % des étudiants pensent qu'il n'est pas professionnel d'envoyer des messages textes en classe, 79 % le font quand même; même quand les étudiants sont conscients qu'il est interdit d'envoyer des messages textes, ils le font quand même parce que cela fait partie intégrante de leur vie.<sup>6</sup> Les technologies personnelles sont tellement liées à la vie des jeunes adultes que 90 % d'entre eux disent dormir avec leur téléphone portatif.<sup>6</sup> Par conséquent, il est difficile de savoir quand une nouvelle norme sociale surgira. Ceci fait que ma question à savoir si l'utilisation d'une technologie personnelle en classe est un manque de respect ou de professionnalisme en est une qui est difficile à répondre. La réponse à ce dilemme peut s'appuyer sur les résultats d'études récentes sur les effets sur l'apprentissage de l'exécution simultanée de plusieurs tâches.

Un sondage mené auprès des étudiants de niveau collégial démontre que 95 % des étudiants apportent leur téléphone portatif en classe et 92 % d'entre eux l'utilisent pour des activités non liées à leur classe.7 Incroyable, mais 10 % des étudiants ont admis avoir envoyé des textos durant un examen<sup>7</sup> et un autre 35 % des adolescents interrogés dans le cadre d'un sondage mené par Common Sense Media ont indiqué qu'ils avaient utilisé leur téléphone portatif pour tricher.8 Mis à part la question évidente de l'intégrité académique, les recherches démontrent aussi que l'exécution simultanée de plusieurs tâches en classe a des répercussions négatives sur l'apprentissage des étudiants. Lorsqu'une personne exécute deux tâches cognitives en même temps, des baisses de performance en résultent dans au moins une des tâches.<sup>2,6,9</sup> Cette conclusion est appuyée par des recherches qui démontrent que des étudiants distraits performent moins bien que leurs pairs non distraits,9 et ce dans une proportion pouvant atteindre 30 %. 10 Les recherches ont aussi démontré que les étudiants qui avaient une vue directe d'un pair qui exécutait plusieurs tâches simultanément, comparativement aux étudiants qui ne les voyaient pas, ont également obtenu des résultats plus faibles à l'examen. Ces résultats démontrent que l'exécution de plusieurs tâches en même temps génère une importante source de distraction autant pour la personne qui adopte ce comportement que pour ses pairs.9

Mes étudiants, comme les étudiants d'autres domaines, veulent pouvoir utiliser les technologies personnelles en classe, mais les preuves démontrent que l'exécution de plusieurs tâches en même temps est nuisible à leur apprentissage. Comment pouvons-nous résoudre ce paradoxe? Alors que certains ont proposé que l'interdiction de l'utilisation de technologies personnelles en classe puisse s'avérer bénéfique, les enseignants ont de fortes opinions tant pour que contre cette solution. D'autres enseignants ont

cell phone signals in classrooms. This option was met with great resistance from students.<sup>1</sup> When students were asked about potential actions by faculty to "police" the use of personal technology, they reported that they thought it was inappropriate for faculty to criticize them or to make demeaning comments about their technology use; very few students thought a grade-based penalty was appropriate.<sup>5</sup>

Faculty have also attempted to control multitasking by appealing to the logic and good manners of students or by using either the incentive of grades or authority; yet the findings reveal that these strategies have been largely ineffective.<sup>6</sup> Other faculty have accepted the use of personal technology, such as cell phones to text, in the classroom and others have incorporated their use into classroom teaching activities.<sup>6</sup> Some research suggests that students multitask, with or without technology, when they are bored. Perhaps using technology to keep the students' interest deserves more consideration. Other faculty report negotiating the guidelines under which technology can be used in the classroom with students.

While a clear solution to the use of personal technology in the classroom has not been found, what is clear is that students have it and will continue to use it. With technology here to stay, my dental hygiene faculty colleagues will need to consider how, when, and if to integrate it into teaching and continue to look to the research on the topic of technology and its impact on learning. In my opinion, the best solution in the interim may be for both faculty and students to understand the detrimental effects of offtopic technology use during class time,2 and for faculty to educate the students at the outset of class about the professional expectations of technology use and the advantages for them of compliance. 6.9 I believe that my role as their teacher should be to educate them about the consequences of off-topic technology use so they can make an informed decision regarding technology use in class. Ultimately, it will be their decision to make.

déconseillé l'utilisation de dispositifs technologiques<sup>9</sup> et quelques écoles ont envisagé de bloquer les signaux de téléphones portatifs en classe. Cette option a fait l'objet de beaucoup de résistance de la part des étudiants.¹ Lorsque les étudiants ont été interrogés sur les mesures que le corps enseignant pourrait prendre pour « règlementer » l'utilisation des technologies personnelles, ils ont signalé qu'ils croyaient qu'il était inapproprié que le corps enseignant les dénigre ou fasse des remarques désobligeantes à propos de la technologie qu'ils utilisent; très peu d'étudiants étaient d'avis qu'une pénalité imposée sur les notes était une sanction appropriée.

Les enseignants ont aussi tenté de contrôler l'exécution de plusieurs tâches en même temps en faisant appel à la logique et aux bonnes manières des étudiants, en incitant les étudiants avec des notes ou en imposant leur autorité; mais les résultats démontrent que ces stratégies se sont révélées en grande partie inefficaces.6 Certains ont accepté l'utilisation de technologies personnelles comme les téléphones portatifs pour envoyer des messages en classe et d'autres ont intégré leur utilisation lors des activités d'enseignement en classe.<sup>6</sup> Quelques recherches suggèrent que les étudiants exécutent plusieurs tâches simultanément, avec ou sans dispositifs technologiques, quand ils s'ennuient. Il serait peut-être bon de considérer attentivement l'utilisation des dispositifs technologiques afin de garder l'intérêt des étudiants. D'autres enseignants ont indiqué qu'ils discutent actuellement des lignes directrices pour permettre aux étudiants de se servir de la technologie en classe.

Alors qu'une solution claire pour l'utilisation des technologies personnelles en classe n'a pas été trouvée, il est évident que les étudiants qui possèdent de tels dispositifs, continueront à s'en servir. Puisque la technologie est là pour rester, mes collègues enseignants à la faculté d'hygiène dentaire devront continuer à consulter les recherches sur le sujet de la technologie et à déterminer quand, comment, et si les intégrer à l'enseignement aura un impact sur l'apprentissage. Personnellement, je trouve que la meilleure solution pour le moment est que les enseignants et les étudiants, les uns comme les autres, apprennent quels sont les effets néfastes de l'utilisation de la technologie en classe pour des raisons autres que pour l'acquisition de connaissances.<sup>2</sup> De plus, le corps professoral doit informer les étudiants des attentes professionnelles en ce qui concerne l'utilisation de la technologie et doit leur indiquer comment ils bénéficieront s'ils coopèrent, et ce, dès le début des classes.<sup>6.9</sup> Je crois que mon rôle en tant qu'enseignante devrait être de les renseigner sur les conséquences de l'usage de la technologie à des fins autres que l'acquisition de connaissances, afin qu'ils puissent prendre une décision éclairée quant à leur utilisation en classe. Ultimement, c'est à eux de prendre cette décision.

#### **REFERENCES**

- Brazeau GA, Brazeau DA. The challenge of educating in a highlyconnected and multitasking world. J Pharm Educ. 2009;73(7):1–2.
- Wood E, Zivcakova L, Gentile P, Archer K, De Pasquale D, Nosko A. Examining the impact of off-task multi-tasking with technology on real-time classroom learning. *Computers Educ.* 2012;58(1):365–74.
- Junco R. The relationship between frequency of Facebook use, participation in Facebook activities, and student engagement. Computers Educ. 2012;58(1):162–71.
- Campbell SW. Perceptions of mobile phones in college classrooms: Ringing, cheating, and classroom policies. Commun Educ. 2006;55(3):280–94.
- Baker WM, Lusk EJ, Neuhauser KL. On the use of cell phones and other electronic devices in the classroom: Evidence from a survey of faculty and students. *J Educ Business*. 2012;87:275–89.
- Clayson DE, Haley DA. An introduction to multitasking and texting: Prevalence and impact on grades and GPA in marketing classes. J Marketing Educ. 2012;35(1):26–40.

- Tindell DR, Bohlander RW. The use and abuse of cell phones and text messaging in the classroom: A survey of college students. College Teaching. 2012;60:1–9.
- Common Sense Media & Benson Strategy Group. Hi-tech cheating: Cell phones and cheating in schools a national poll. San Francisco, CA: Common Sense Media; 2009. Available from: http://msnbcmedia.msn.com/i/msnbc/sections/news/pdfs/2010\_ pdfs/100202\_cellphoneschoolcheating.pdf
- 9. Sana F, Weston T, Cepeda NJ. Laptop multitasking hinders classroom learning for both users and nearby peers. *Computers Educ*. 2013;62(1):24–31.
- Froese AD, Carpenter CN, Inman DA, Schooley JR, Barnes RB, Brecht PW, Chacon JD. Effects of classroom cell phone use on expected and actual learning. College Student J. 2012;46(2):323–32.

#### **SUNSTAR**





### Not all toothbrushes are alike in cleaning performance



#### Patented Quad-Grip® Thumb Pad

Designed to guide the hand to hold the brush at 45° in all quadrants so the bristles are properly positioned at the sulcus for optimal subgingival cleaning.<sup>1</sup>



THAT .



Extremely Ordinary Tapered Bristle Bristle

#### Cleans 2.8 mm Into the Sulcus<sup>2</sup>

Reaches Between the Teeth 1.4 mm<sup>2</sup>

### Extremely Tapered Bristles

Precision tapering enables the Extremely Tapered Bristles to penetrate more deeply (2.8 mm) into the sulcus, along the gingival margin and interproximally.

1. Study conducted at University of Louisville, Data on file. 2. In-Vitro Test, YRC Inc., September 2008

#### Order Now!

Call Sunstar at **1-800-265-8353** OR Visit **GUMbrand.ca** for more information



### You're here for them.

We're here for you.



You're a vital part of your loved ones' lives. What would happen if you couldn't work or weren't here to take care of them? The CDHA insurance program offers flexible coverage that provides peace of mind should the unexpected happen.

- Critical Illness insurance
- Long Term Disability (LTD) insurance
- Term Life insurance
- Extended Health Care (EHC) insurance
- Accidental Death & Dismemberment (AD&D) insurance

And, there's additional coverage to suit your needs:

- Dental Care insurance
- Office Overhead Expense (OOE) insurance

Take advantage of CDHA group pricing to help protect yourself and your family.

For more information visit www.cdha.ca/benefits today.





# Exploring the views of and challenges experienced by dental hygienists practising in a multicultural society: A pilot study

Carole J Charbonneau\*, BDSc, MEd, RDH; Deirdre M Kelly<sup>§</sup>, BA, MA, PhD; Leeann R Donnelly<sup>†</sup>, BDSc, MSc, PhD, RDH

#### **ABSTRACT**

Background: Canada is becoming increasingly culturally diverse. Evidence indicates that certain cultural groups, such as new immigrants and refugees, Aboriginal people, and people of low economic status experience health (including oral health) disparities as well as unequal access to care. Improving cultural competence (CC) within the health care professions has been identified as a strategy to help reduce health disparities. However, there appears to be a lack of awareness of the importance of CC in health care and how it can be consistently and effectively taught. This pilot project was undertaken to explore the views of and challenges experienced by dental hygienists practising in a multicultural society. Methods: A focus group was conducted with 5 dental hygienists to explore their understanding of CC and their experiences in caring for clients of different cultural backgrounds. Interpretive analysis was conducted to identify major themes within the transcript of the discussion.

Results: The major themes that emerged from the analysis were the meaning of culture; the meaning of CC; the difficulties of practising CC; education needs related to CC; CC in oral health care education. Conclusion: Cultural competence and how it can be effectively practised was not well understood by the participants, indicating that, similar to other professions, dental hygiene may need to re-examine how this complex topic is delivered in undergraduate dental hygiene education and how the profession can ensure that continuing education on this important topic is provided. Education focusing on the social determinants of health and power imbalances in society may aid in this re-examination.

#### RÉSUMÉ:

Contexte: La diversité culturelle du Canada s'accroit. Il est évident que certains groupes culturaux, tels les nouveaux immigrants et réfugiés, les peuples autochtones et les gens de faible statut économique, vivent divers problèmes de santé, y compris la santé buccodentaire, ainsi que de disparités d'accès aux soins. L'amélioration de la compétence culturelle (CC) au sein des professions de soins de santé a été définie comme étant une stratégie visant à réduire les disparités en matière de santé. Toutefois, il semble y avoir un manque de conscience concernant l'importance de celle-ci dans les soins de santé et la nature de son enseignement constant et efficace. Ce projet pilote a été amorcé afin d'examiner les perspectives et les défis que les hygiénistes dentaires expérimentent dans une société multiculturelle. Méthodes: Un groupe témoin a permis à cinq hygiénistes dentaires d'examiner leur compréhension de leur CC et leurs expériences dans la prise des soins de leurs clients de divers antécédents culturels. L'analyse interprétative a été effectuée en explorant les vues et les défis d'expérience des hygiénistes dentaires dans une société multiculturelle. Résultats: Les principaux thèmes qui ont émergé de l'analyse furent: le sens de la culture; le sens de la CC; les difficultés de la CC dans la pratique; les besoins en matière d'éducation concernant la CC; la CC dans les programmes de formation en santé buccodentaire. Conclusion: Les participants n'ont pas bien compris la compétence culturelle ni les modalités d'application efficace, Cela indiquait que, comme d'autres professions, celle de l'hygiène dentaire peut avoir besoin de réexaminer la façon de présenter ce sujet complexe dans la formation étudiante en hygiène dentaire et comment la profession peut assurer la formation continue de ce sujet important. La formation mettant l'accent sur les déterminants sociaux de la santé et les déséquilibres des pouvoirs sociaux peut aider dans ce réexamen.

Key words: acculturation; cultural competency; dental education; diversity; oral health; social determinants of health

#### INTRODUCTION

Canada is becoming increasingly culturally diverse, with more than 200 ethnic origins identified by respondents in the 2011 National Household Survey (NHS). Consequently, meeting the health care needs of a changing population has necessitated an examination of the impact of the current health care system on different cultural groups. Evidence indicates that certain groups, such as new immigrants and refugees, Aboriginal people, and people of low economic

status, experience health (including oral health) disparities as well as unequal access to care.<sup>2</sup> The health disparities are linked to social, economic, cultural, and political inequities which also contribute to the marginalization of such populations.<sup>3,4</sup>

In health care, problems with communication are generally attributed to language barriers, culturally inappropriate words, and images which, in turn, contribute

Correspondence to: Carole Charbonneau; carole.charbonneau@vch.ca Submitted 26 May 2014; revised 20 August 2014; accepted 2 September 2014

<sup>\*</sup>Department of Educational Studies, University of British Columbia, Vancouver, BC

 $<sup>{}^{\</sup>rm s}\textsc{Faculty}$  of Education, University of British Columbia, Vancouver, BC

<sup>\*</sup>Faculty of Dentistry, University of British Columbia, Vancouver, BC

<sup>© 2014</sup> Canadian Dental Hygienists Association

to a host of problems such as the misuse of medication or the misunderstanding of prevention messages and/or recommendations.<sup>5</sup> However, other key factors can also negatively impact health care, such as the acculturation process of new Canadians, especially when it is not well understood by health care providers.<sup>6</sup> Similarly, issues related to the colonization of Aboriginal people, when not well understood among health care providers, can contribute to the marginalization of Aboriginal people. For example, poor health outcomes experienced by Aboriginal people are often mistakenly viewed by health care providers as being associated with non-compliance with preventive strategies rather than related to the effects of colonization.<sup>3,4</sup>

Extant literature indicates that not only is there a lack of awareness of the importance of cultural competence (CC) in health care, but that this concept has not been consistently or adequately taught in health care programs. Cultural competence has been defined as a set of congruent behaviours, attitudes, and policies that come together in a system, agency or amongst professionals and enables that system, agency or those professionals to work effectively in cross-cultural situations. The concept of culture is also often misunderstood as ethnicity, yet it is much more complex and extends to beliefs, values, common interests, and common needs shared by a group.

In addition, key terminology regarding CC and issues of diversity within cultural groups has been found to be missing from curricula in health care programs. <sup>7,12,13</sup> Systemic issues with programs, such as limited curriculum time, have also contributed to the inadequacy of CC education. <sup>8,10</sup> Moreover, there is concern among students and CC education scholars that formal CC training may result in stereotyping or the introduction of bias. <sup>12,13,16</sup>

Most CC models used in health care program curricula tend to focus on a list of cultural traits and sensitivity to cultural differences between health care provider and client, which, in turn, can lead to racial stereotypes and bias. 12,13,17,18 As a result, it is recommended to apply a model that focuses on power differences between health care practitioners and clients to avoid issues of stereotyping and misunderstandings of diversity within cultural groups. 12,13,17,18

Focusing on power imbalances rather than cultural traits and characteristics implies applying the critical theory paradigm, which Gephart describes as a model that seeks to understand and uncover social inequities and injustice to transform society into a "more democratic institution." Fenwick et al. explain that the critical theory orientation is based on the humanist tradition and "true humanization develops only when people understand how they are situated in society (their classed, raced, or gendered positions) and how their thoughts and behaviours are shaped by the position they hold and how society regards them." The authors add, "through

powerful analysis of society, individuals can learn to critique inequality in society and recognize their human agency for creating personal and social transformation within these historical constraints."<sup>20</sup>

May and Sleeter also recommend applying a critical view of culture, stating that "a structural analysis via critical multiculturalism frames culture in the context of how unequal power relations, lived out in daily interactions, contribute towards its production, rather than framing it primarily as an artifact of the past. Culture and identity are understood here as multilayered, fluid, complex, and encompassing multiple social categories, and at the same time as being continually reconstructed through participation in social situations."<sup>21</sup>

Albino, Inglehart, and Tedesco have come to similar conclusions and suggest that dental education programs adopt a "General Relations Model" to address the issue of stereotyping.<sup>12</sup> The model stimulates greater awareness of the complexity of CC interactions by encouraging students to focus on understanding their own personal, social, and cultural backgrounds and how their circumstances can affect their relationships and communication with others.<sup>12</sup>

The examination of CC within health care is an emerging trend, and it is argued that appropriately addressing its development and utilization by health care professionals may improve health outcomes and reduce health disparities. A critical perspective on culture and CC in health care is recommended to better understand the less than obvious contributing factors to health disparities and to improve the delivery of culturally competent care. 12,13,17,18

Research indicates that CC has not been consistently developed or taught from a critical theory perspective, nor is key terminology familiar to most health care practitioners. 12,13,16,18 Although health care students recognize the importance of including CC in the curriculum, 23,24 there appears to be a lack of understanding as to what the students' needs are. In the field of dental hygiene specifically, the literature fails to explain the perspective of practising dental hygienists working in a multicultural society and how they have learned to practise in a culturally appropriate manner. Moreover, it is unclear if a critical theory paradigm has been a part of dental hygiene CC education. Consequently, this pilot study was undertaken to explore the views of and challenges experienced by dental hygienists in Vancouver, British Columbia, in an effort to better understand their educational needs in providing care in a multicultural society.

#### **METHODS**

An interview was conducted by one investigator with a focus group of 5 dental hygienists to explore their experiences in caring for clients of cultural backgrounds different from their own, as well as to discuss their individual understanding of culturally competent care. The intention of the focus group was to generate discussion about the participants' understanding of CC, how they gained this knowledge, and what further educational needs were required in order to be better prepared to care for a diverse client base.

Upon approval from the University of British Columbia Behavioural Research Ethics Board, a letter of introduction and consent was forwarded to the manager of a dental hygiene study club. The manager purposefully selected 5 registered dental hygienists of various ethnicities who currently work with a culturally diverse clientele in a private dental office. The 5 female dental hygienists had varied educational backgrounds (diploma or baccalaureate in dental hygiene); their work experience ranged from 3 to 29 years. The interview script (Appendix A) and literature on the topic of CC were provided for prior reading.

The focus group lasted approximately 1 hour, was facilitated by one investigator, and audio recorded. Using the questions as a guide, discussion among the focus group participants was relaxed and flowed freely. The investigator took notes on the environment and mood during the discussion to add context to the narrative analysis. The audio recording was reviewed numerous times and then transcribed verbatim by the investigator. The transcript was read and re-read in order to identify major themes arising from the discussion. The audio recording, transcript, field notes, and interpretive analysis25 were reviewed by the research team to ensure that the transcription was accurate and that the analysis was well grounded in the data. Differences in the analysis of the data were discussed until consensus was reached among the team. A copy of the final report and analysis was forwarded to all participants upon completion, and no concerns were raised.

#### **RESULTS**

The analysis revealed the following major themes.

#### The meaning of culture

The meaning of culture was quite varied among the participants. While as a whole, the group recognized ethnic diversity in their client base, only one member included physically challenged individuals in that classification. The group was unsure if the term "diversity" meant ethnic diversity exclusively or diversity in clients' needs (such as with physically and mentally challenged individuals), values, and beliefs. The group was also uncertain about the inclusion of certain cultures, such as First Nations individuals, because "it was difficult to tell" if an individual was from that culture if they did not exhibit stereotypical traits. Some discussion also revolved around the lack of acknowledgement that "European or North American Caucasian is a culture." This discussion led to the revelation among the group that culture is not only skin deep or related to ethnicity, but it also encompasses shared values, needs, and beliefs, as well as the role and power of groups in society.

#### The meaning of CC

For the most part, the group felt that cultural competence being "non-judgemental," "open-minded," "sensitive to others' values and beliefs," and "able to get your point across to the patient so that they understand." One participant felt quite strongly that, if the client kept coming back, then he or she was "happy with you" and the dental hygienist must have been practising in a way that was respectful. It had not occurred to the group that, in some cultures, it might be considered rude or impolite to question the health care practitioner. Nor had it occurred to the group that clients may not necessarily be "happy" to return to their dental office, but instead do so because they feel it is not their place to challenge a health care practitioner's recommendations. Yet, when asked if the clients' values and beliefs also included why they access health care, the group resoundingly responded "yes." This response led to a discussion of the fact that, in some countries, prevention-focused programs such as dental hygiene were relatively non-existent until recent years. As a result, clients from those countries may have had little access to or knowledge of preventive dentistry. Those participants who did not know this previously began to develop a greater appreciation for clients who approach a dental office only when they have symptoms such as a toothache or a broken tooth. There were misconceptions and little understanding among focus group participantsapart from those who had grown up abroad-of how other countries approach preventive oral health care.

#### Difficulties in practising CC care

The difficulties that most participants experienced when working with a culturally diverse clientele revolved around language barriers and the ensuing ethical dilemmas. In particular, emphasis was placed on the difficulty of ensuring that the client understood the information provided in order to give informed consent. The group discussed how they would ask the help of a "family member who could speak English" to translate the information. Initially the group did not believe that there had been any misunderstandings when using such a person as an interpreter, and that there were no ethical issues to doing so. However, once it was suggested that this could be problematic, because the family member may not interpret the information in its entirety depending on his or her own views of health care, the family's financial situation or their comprehension of the information being provided, they agreed that a family member might not be the best person to act as interpreter. It also did not occur to the group that, within different cultures, there may be a hierarchy of decision making within the family unit that could lead to a less than accurate translation. One member shared a story about an elderly client who was living in a residential care facility for whom she recommended oral hygiene aids as well as dental treatment. The client's son had rejected the recommendations because, as he said, "well he's not going to need his teeth much longer so what's the point." The group realized that a language barrier was not an issue in this case, but that there were differences in values, which made the group wonder how much more problematic this scenario could have been if there had been a language barrier as well.

Another recalled a client who came to an office where she was practising, seeking dental care but who could not speak English. After unsuccessfully attempting to complete a medical and dental history with the client, the dentist "just sent him away" because they could not communicate. This was upsetting to the group, as evidenced by one participant's comments: "I mean he got no dental care. That wasn't good. This [dentist] was bewildered...what if he had a toothache? He just didn't get any attention." The group expressed sympathy for the client because he was not able to receive dental services nor was he able to communicate his dental concern to the dentist. The group felt that the client should have been referred to another dental office where the client's language was spoken. The group also felt that it was important for staff in health care facilities to be multicultural and multilingual to accommodate clients of various cultures and who speak various languages, but recognized this could be very difficult to accomplish in small dental offices.

#### Education needs related to CC

The group believed that the topic of CC was important and should be addressed in a continuing education workshop or conference. They indicated that, although most of them had never heard the term before, they were mindful of practising culturally competent care. Nonetheless, they felt that there was a need for more awareness of this topic.

The group also reinforced the importance of being "authentic" when working with clients from diverse cultural backgrounds. As one participant remarked, "I think if you truly don't understand a person's situation, their emotions, how they're feeling, that person's experience, don't lie to them that you're totally sympathetic and you totally understand them...it's kind of condescending." Another participant highlighted the need to have a better understanding of where the clients come from and the struggles they may experience when trying to adapt to Canadian society. Although the acculturation process was a new concept for the group and they required further clarification on the topic, they agreed that it was extremely important to learn about and understand the process that new immigrants undergo when they first arrive in a new country. They suggested that CC should be taught not only in health care programs, but in elementary schools as well. They seemed to feel more comfortable learning about the acculturation process than learning about different cultures, because as one participant said, "I didn't think of how difficult it would be to adapt." This participant also felt that, if there were greater awareness of the "sociopolitical environments" from which some new immigrants came, it might prevent people from "putting our foot in our mouth." However, the group as a whole was less eager to learn about the sociopolitical environment of the countries of origin of Canada's new immigrants, explaining that it might introduce bias and stereotyping, in addition to being "too difficult to learn about all the countries." One participant remarked that, although she saw the benefit in learning about the sociopolitical environment, others might not be "politically minded" and might resist the idea of learning about this topic. There was also concern about the potential for bias in a sociopolitical course if it did not present information from the inhabitants of the countries themselves but rather from a purely "western point of view." Yet one member felt learning much more than just the generalities would be "too difficult [and] too dangerous."

The group was primarily interested in being given tools they could use in their daily practice; that is, as one participant stated, "...how to deal with the situation not the people." Another participant responded that acquiring skills in how to "deal with someone who doesn't speak English" would be beneficial, such as how to access interpreters and translated materials. However, one participant pointed out that her experience with interpreters was that they interrupt the delivery of care and that "they [the dental hygienists] just wanted to get the work done." Yet she also stated that it might help with informed consent as opposed to the implied consent that practitioners often rely upon: "If they open their mouth, they come to your office, then obviously they are giving consent."

#### Cultural competence in oral health care education

The educational background of the focus group participants varied, as did their CC education experiences. One participant described how meaningful it was for her to have attended a seminar led by someone in a wheelchair, who addressed the topic from "her point of view." It seemed quite important to have people from their own culture discuss how they would like to be cared for in a dental office, rather than learning from a dental professional to avoid misunderstandings. This discussion prompted another member to describe a course she took on multiculturalism as part of her dental hygiene education. She spoke very favourably about this course, describing how the students in the class were from many different cultures; the instructor was able to form working groups with the students so they could discuss their own cultural backgrounds and the sociopolitical environment of their country of origin. This group member felt the informal format in which the content was delivered, coupled with the multicultural composition of the class, was very helpful to her learning, because it allowed students to learn from each other. Similarly, one participant described how she learned about the British dental health care system from a dental hygienist colleague who had previously worked in Britain. Another participant described a course on community health where the students were asked to

provide oral health care education to a group of people attending an ESL (English as a second language) class. She believed that, by participating in the activity, the students learned much about immigration and the "multiculturalism process." This comment led another participant to observe that learning about international health care systems in her dental hygiene degree program helped her to better understand the health care beliefs and views of many of Canada's new immigrants.

The group in general agreed that study clubs would be a good venue for practising dental professionals to learn more about CC. There was also some discussion about an "online" option, but the group displayed a preference for the study club, which would allow a discussion, much like what had just taken place in the focus group, with a facilitator who is knowledgeable on the topic. The group felt they learned much about CC through participating in the focus group and sharing ideas and stories with each other.

#### DISCUSSION

This pilot study explored, with a purposefully selected group of dental hygienists, their understanding of CC and how it affects their practice within a culturally diverse society. The discussion revealed a need to provide CC education for practising dental professionals, as it may not have been part of their undergraduate education. This gap in training may impede their ability to provide oral health care in an increasingly multicultural society. Indeed, the participants expressed a sense of urgency regarding the need to learn more about this topic given the diverse makeup of the Canadian population and the clients they see on a day-to-day basis. The group identified the ethnic diversity even among themselves and how little awareness they had of each other's cultural backgrounds. Additionally, consistent with the study by Dogra and Karnik,7 the group felt that they were mindful of practising culturally competent care. However, key terminology and the concept of power imbalances between clinician and client were unfamiliar to them.

The participants expressed concern that the concept of CC might be misinterpreted and thus introduce stereotyping and generalizations about cultural groups rather than promote individualized care. To avoid introducing bias and stereotyping in CC education, a critical view of culture, multiculturalism, and acculturation may be required, highlighting the unequal power relations that marginalized groups experience rather than focusing on cultural traits and characteristics. <sup>12,13,17</sup> In short, a focus on how society, policies, and power imbalances affect health outcomes and the role that dental hygienists can play in advocating for policy change to reduce health disparities would be beneficial.

Albino, Inglehart, and Tedesco argue that, for CC curricula to be effective, it must promote awareness not only of one's own biases and stereotypes, but also of how one's own culture and experiences affect communication

with clients, since "this kind of awareness provides a foundation for gaining the skills necessary to be a successful provider in a diverse society." In addition, making a distinction between race/ethnicity and culture is essential in highlighting the fact that the concept of culture implies not only skin colour, but also shared interests, values, traditions, and beliefs. This understanding of culture goes beyond race and ethnicity and encourages an examination of other social determinants of health when trying to address the complex nature of culture and how it relates to health care.

Although the group recognized a difference between culture and ethnicity, there was very little discussion regarding diversity within cultural groups or the power relations that exist in society. The group, however, was very cautious about generalizing and stereotyping, indicating some awareness of diversity within cultures and the need to avoid making unwarranted assumptions based on ethnicity. The concern over stereotyping was evident throughout the interview, which aligns with statements that others have made on the topic of CC in health care education. 12,13,16,18,23

Another important finding from the focus group discussion, and consistent with the literature, is the idea that culturally competent care means being non-judgemental, open-minded, and sensitive to others' values and beliefs. 12,13,16-18,23 Missing from the discussion was a more critical view of CC displaying an understanding of how power imbalances between client and practitioner and societal factors can affect client care and health outcomes.

Acquiring an understanding of the structure of international dental and health care systems was also important to the group. Although it was not discussed in depth, it was felt that such understanding would help in reducing judgemental attitudes towards new immigrants' views of health care and prevention and how they approach it in Canada, thus removing the blame from the client for poor health outcomes. Only one member reported learning about international health care systems in her dental hygiene program; this was at the baccalaureate level.

A new concept for the group was the acculturation process that new immigrants experience when they first arrive to Canada; participants lacked a clear understanding of how acculturation might impact their ability to provide oral health care, which aligns with the study by Dong et al.<sup>6</sup> The group was very open to learning more about this concept and process, believing it would improve their sensitivity and understanding of another's struggles. Similarly, the process of acculturation could be extrapolated to other "cultural" groups such as those with a newly acquired disability or those who find themselves homeless for the first time. The focus group participants found it hard to see groups, other than those from ethnic backgrounds, as having difficulty coping and adapting to a dramatic life change.

It was strongly recommended that CC education be

available as continuing competency through conference workshops, study club meetings or even as online/distance learning. The group also alluded to the need for "tools" to help with providing care in a diverse society. Participants were concerned that learning about cultural issues might contribute to biases and stereotyping when they needed to learn, instead, how to interact and care for clients from a different cultural background than their own. This realization echoes the findings of the study by Shapiro et al.16 in which medical students felt the CC curriculum allowed them to recognize their own biases but was less helpful in providing "tools" for addressing those biases. The desire for practical instruction on how to address certain issues may stem from how CC has been previously taught in dental hygiene programs that have a very full curriculum, largely focused on the clinical skills needed to perform dental hygiene services. Additionally, the positivist paradigm has been dominant in traditional dental hygiene education, leaving little time to allow for in-depth analysis within a critical theory paradigm to broadly understand how culture is entwined with health.26 While having access to "tools" or a list of instructions would be viewed as a time saver by some dental hygienists, it would most likely not meet their needs in the longer run, given their stated commitment to provide respectful care. A better understanding of the barriers that cultural groups face in accessing oral healthcare would be more beneficial.

The concept of cultural safety in relation to Aboriginal clients was not discussed by the focus group, primarily because the group felt they had few Aboriginal clients in their practice. However, considering the evidence from the literature supporting the inclusion of the critical theory paradigm in CC education, the concept of cultural safety, which is rooted in the critical theory paradigm, would help oral health care practitioners in understanding how their own values, beliefs, and behaviour can influence the oral health outcomes of their clients.27,28 Cultural safety not only asks the health care provider to look at his or her own views and attitudes towards Aboriginal people, but it also provides a deeper understanding of the pre-colonial and colonial history of Aboriginal people and how this history has impacted their lives and contributed to the health challenges experienced in their communities today. 27,28

#### Limitations

One of the limitations of a focus group interview is the lack of confidentiality. In a focus group, the researcher cannot control what the participants might say outside of the interview. This might create a certain level of stress among the participants and ultimately influence how much participants will disclose during the interview.

Although the group members appeared to be relaxed and comfortable discussing CC issues, it is unknown if members of this focus group withheld opinions for fear that their comments might be misinterpreted or repeated outside of the group.

Second, researchers should not assume that results from a focus group interview can be generalized to a larger population.<sup>29</sup> The intent of the focus group interview is to explore the views of the participants rather than to find generalizable solutions. In this case, therefore, the data collected from the focus group are the views and experiences of the dental hygienists interviewed. Other dental hygienists in Vancouver or in Canada might not share these same views, challenges or experiences.

Furthermore, the focus group moderator was conscious of the fact that the group may have viewed her as more knowledgeable on the topic of CC, which may have shaped responses in unknown ways. Although the moderator attempted to remain neutral to the opinions presented during the interview, periodically further clarification was required, and it was not possible to determine whether and how these interjections influenced the group members' answers.

Other limitations of this study include the small size of the focus group and the fact that all participants were female and practising in a private dental office setting. Male participants and dental hygienists from alternative practice settings may have different views and experiences. Further research with a larger sample of dental hygienists working in various practice settings and including male participants would enhance this study.

#### CONCLUSION

The term CC and how it can be effectively practised was not well understood by the participants, indicating that the dental hygiene profession, like others, may need to re-examine how this complex topic is addressed in undergraduate dental hygiene education and how continuing education on this important topic may be developed and delivered. The use of a critical theory lens focusing on the social determinants of health and power imbalances in society may aid in this re-examination. While this pilot study has provided valuable preliminary qualitative data to help inform dental hygiene continuing education as well as highlight the importance and value that a critical theory paradigm can bring to the dental hygiene profession, CC is a complex topic and further research is required to achieve consistency in how this topic is taught.

#### APPENDIX A

#### Focus Group Interview Script

- 1. How many years of experience do you have in providing oral health care?
- 2. How diverse is your client base? Which cultural or ethnic groups are represented?
- 3. What does culturally competent care mean to you?
- 4. What are your views about practising culturally competent care in the oral health care field?
- 5. If you have had a chance to read the literature on cultural competence provided to you, how do you feel about it? Can you relate to any of the issues that were presented? Do you disagree with any of the issues or concepts mentioned?
- 6. How do you presently communicate with clients who do not speak English or other languages that you know? If the response is: "I ask a family member to translate." What has your experience been with a family member interpreting? Have there been any misunderstandings?
- 7. What are your views about having access to a cultural interpreter in your practice?

- 8. What do you think about the idea of learning about the acculturation process that new immigrants experience? What would you need to know about the country of origin of some new Canadians?
- 9. How has your dental hygiene program prepared you to practise culturally competent care?
- 10. What was missing from your program that might help in practising culturally competent care? What was beneficial?
- 11. If a cultural competence course were offered to practising oral health care providers for continuing competence credits, what format would best meet your needs?
- 12. Is there anything else you would like to add that was not mentioned in this interview?
- 13. What has been your experience of being interviewed; how does it feel to respond to these questions? What changes might you suggest for future interviews?

#### **REFERENCES**

- Statistics Canada. 2011 National household survey: Immigration, place of birth, citizenship, ethnic origin, visible minorities, language and religion. [Retrieved 2014 Apr 16] Available from http://www.statcan.gc.ca/daily-quotidien/130508/dq130508beng.htm
- Beiser M, Stewart M. Reducing health disparities: A priority for Canada. Can J Public Health. 2005;96(Supplement 2):S4–S5.
- 3. Adelson N. The embodiment of inequity: Health disparities in Aboriginal Canada. *Can J Public Health*. 2005;96:S45–S61.
- Peiris D, Brown A, Cass A. Addressing inequities in access to quality health care for Indigenous people. CMAJ. 2008;179(10):985–86.
- Hamrosi S, Taylor S, Aslani P. Issues with prescribed medications in Aboriginal communities: Aboriginal health workers' perspectives. Rural Remote Health. 2006 [retrieved 2007 Feb 11]. Available from http://www.rrh.org.au/publishedarticles/ article\_print\_557.pdf
- Dong M, Loignon C, Levine A, Bedos C. Perceptions of oral illness among Chinese immigrants in Montreal: A qualitative study. J Dent Educ. 2007;71(10):1340–47.
- Dogra N, Karnik N. First-year medical students' attitudes toward diversity and its teaching: An investigation at one US medical school. Acad Med. 2003;78(11):1191–1200.
- Weissman J, Betancourt J, Campbell E, Park E, Kim M, Clarridge B, Blumenthal D, Lee K, Maina A. Resident physicians' preparedness to provide cross-cultural care. *JAMA*. 2005;294(9):1058–67.

- Donate-Bartfield E, Lausten L. Why practice culturally sensitive care? Integrating ethics and behavioural science. J Dent Educ. 2002;66(9):1006–11.
- Rayman S, Almas K. Transcultural barriers and cultural competence in dental hygiene practice. J Contemp Dent Pract. 2007;8(4):43-51.
- DeWald J, Solomon E. Use of the cross-cultural adaptability inventory to measure cultural competence in a dental hygiene program. J Dent Hyg. 2009;83(3):106–110.
- Albino J, Inglehart M, Tedesco L. Dental education and changing oral health care needs: Disparities and demands. J Dent Educ. 2012;76(1):75–88.
- Gregorczyk S, Bailit H. Assessing the cultural competency of dental students and residents. J Dent Educ. 2008;72(10):1122–27.
- Cross T, Bazron B, Dennis K, Isaacs M. Towards a culturally competent system of care: A monograph on effective services for minority children who are severely emotionally disturbed. Washington, DC: National Technical Assistance Center for Children's Mental Health, Georgetown University; 1989.
- Schim SM, Doorenbos A, Benkert R, Miller J. Culturally congruent care: Putting the puzzle together. J Transcult Nurs. 2007;18(2):103–10.
- Shapiro J, Lie D, Gutierrez D, Zhuang G. "That never would have occurred to me": A qualitative study of medical students' views of a cultural competence curriculum. BMC Med Educ. 2006;6:31.

- Lee SA, Farrell M. Is cultural competency a backdoor to racism? Anthropology News. 2006 [accessed 2013 Sept 6]. Available from http://www.understandingrace.org/resources/pdf/rethinking/ lee\_farrell.pdf
- Kumas-Tan Z, Beagan B, Loppie C, MacLeod A, Frank B. Measures of cultural competence: Examining hidden assumptions. Acad Med. 2007;82(6):548–57.
- Gephart R. Paradigms and research methods. Research Methods Forum. 1999; 4.
- Fenwick T, Nesbitt T, Spencer B. Contexts of adult education: Canadian perspectives. Toronto: Thompson Educational Publishing, Inc.; 2006.
- 21. May S, Sleeter CE. *Introduction in critical multiculturalism: Theory and praxis.* New York: Routeledge; 2010. p. 1–16.
- Horner R, Salazar W, Geiger J, Bullock K, Corbie-Smith G, Cornog M, Flores G. Changing health care professionals' behaviors to eliminate disparities in health care: What do we know? How might we proceed? Am J Manag Care. 2004;10:SP12–SP19.
- Wagner J, Redford-Badwal D. Dental students' beliefs about culture in patient care: Self-reported knowledge and importance. J Dent Educ. 2008;72 (5):571–76.
- Hewlett ER, Davidson PL, Nakazono TT, Baumeister SE, Carreon DC, Freed JR. Effect of school environment on dental students' perceptions of cultural competency curricula and preparedness to care for diverse populations. J Dent Educ. 2007;71(6):810–18.

- 25. Thorne S, Kirkham SR, O'Flynn-Magee K. The analytic challenge in interpretive description. *Int J Qual Meth.* 2004;3(1). Article retrieved 16 March 2014 from http://www.ualberta.ca/~iiqm/backissues/3\_1/pdf/thorneetal.pdf
- 26. Cobban S. Evidence-based practice and the professionalization of dental hygiene. *Int J Dent Hyg.* 2004;2:152–60.
- Anderson J, Perry J, Blue C, Browne A, Henderson A, Khan K, Kirkham S, Lynam J, Semeniuk P, Smye V. "Rewriting" cultural safety within the postcolonial and postnational feminist project: Toward new epistemologies of healing. *Adv Nurs Sci.* 2003;26(3):196–214.
- 28. Hart-Wasekeesikaw F, Gregory D, Hart M. Cultural competence and cultural safety in First Nations, Inuit and Metis nursing education: An integrated review of the literature. Ottawa: Aboriginal Nurses Association of Canada; 2009 [accessed 2014 May 16]. Available at https://www.uleth.ca/dspace/bitstream/handle/10133/720/An\_Integrated\_Review\_of\_the\_Literature.pdf%3Fsequence%3D1
- 29. Vaughn S, Schumm J, Sinagub J. Focus group interviews in education and psychology. Thousand Oaks, CA: Sage Publications; 1996.

# The influence of social support on dental care utilization among older adults in Canada

Michael Campo\*, MA; Yongjie Yon§, MA

#### **ABSTRACT**

Background: Older adults are more likely than any other segment of the population to have poor oral health and tend to utilize dental care services less frequently than their younger counterparts. Despite various investigations to identify key predictors of dental care utilization among older adults, the influence of social support on their use of dental care services remains unclear. The purpose of this investigation was to explore the relationship between social support and regular use of dental care services among independent dwelling older adults in Canada. Methods: Data on dental care utilization from 13,134 individuals (ages 60 or higher) residing in British Columbia and Ontario were drawn from the Canadian Community Health Survey and analysed using hierarchical logistic regression. Results: While the study found that being married and having a stronger sense of community belonging increased the likelihood of regularly visiting a dentist, living with others produced mixed results. Additionally, the impact of living arrangement on dental care utilization was specific to gender and denture use. Conclusion: These findings indicate that, while social support does play an important role in dental care utilization, its role is much more complex than is noted in the literature and warrants further consideration in oral health promotion initiatives.

#### RÉSUMÉ

Contexte: Les adultes plus âgés sont plus sujets que tout autre segment de population à avoir une mauvaise santé buccodentaire, mais ils sont moins enclins à recourir aux services de soins buccodentaires que leurs homologues plus jeunes. Malgré diverses investigations cherchant à identifier les principaux indicateurs de l'utilisation des soins buccodentaires chez les adultes ainés, l'influence du soutien social sur leurs services de soins dentaires ne demeure pas claire. Cette investigation a pour objet d'examiner la relation entre le soutien social et l'utilisation régulière des services de soins buccodentaires chez les adultes âgés des logements indépendants du Canada. Méthodes: Des données d'utilisation des soins buccodentaires de 13 134 personnes (de 60 ans et plus), demeurant en Colombie-Britannique et en Ontario, ont été relevées dans l'Étude de santé des communautés canadiennes et analysées selon une régression logistique hiérarchique. Résultats: Alors que l'étude a révélé que le fait d'être marié et d'avoir un sens plus vigoureux de la communauté augmente la probabilité de consultation régulière du dentiste et que la vie avec des autres personnes donne des résultats mitigés. En outre, l'impact des conditions de résidence sur l'utilisation des soins buccodentaires était spécifique selon le sexe et l'utilisation dentaire. Conclusion: Les résultats indiquent que, alors que le soutien social joue un rôle important dans l'utilisation des soins dentaires, son rôle est beaucoup plus complexe que ce dont en fait état la littérature et justifie de plus amples réflexions concernant les initiatives de promotion de la santé buccodentaire.

Key words: dental care utilization; older adults; oral health; seniors; social support

#### INTRODUCTION

Recent statistics show that close to 5 million people, or approximately 14.4% of Canada's population, are adults ages 65 years or older.¹ Due to several factors, older adults are living longer and are healthier than ever before.² Although living longer is a great accomplishment, living longer with good health is even more important.

According to Rowe and Kahn, "successful aging" is defined as having a low probability of disease and disease-related disability, high mental and physical functioning, and active engagement with life. 3 However, one key factor that is often overlooked is oral health, which is recognized as a key component of general health, 4 quality of life throughout the lifespan, 5 and psychological well-being. 6

#### Dental care utilization and older adults

The issue of oral health among seniors has recently garnered considerable attention, both in Canada<sup>7</sup> and

abroad.<sup>8</sup> According to the Canadian Dental Association, oral health is defined as a state of oral and related tissues that "contributes positively to your physical, mental, and social well-being ... by allowing you to speak, eat, and socialize unhindered by pain, discomfort, or embarrassment." Older adults are more susceptible than other age groups to poor oral health. As a result, it is important to examine factors associated with both oral health status and dental care utilization, since understanding these relationships can help to improve both the existing health care system and the health of seniors.

One of the most studied and well-documented aspects of oral health among older adults has been dental care service utilization. Not surprisingly, it has been suggested that seniors who visit their dentist more frequently have better oral health than those who do not visit regularly. Yet despite encouragement from seniors' health advocates

Correspondence to: Mr. Yongjie Yon; yyon@usc.edu

Submitted 16 June 2014; revised 8 September 2014; accepted 11 September 2014

<sup>\*</sup>Doctoral student, Department of Gerontology, Simon Fraser University, Vancouver, BC

<sup>&</sup>lt;sup>§</sup>Doctoral student, Davis School of Gerontology, University of Southern California, Los Angeles, CA

<sup>© 2014</sup> Canadian Dental Hygienists Association

to maintain regular dental visits, seniors tend to access dental care services less frequently than other adults.<sup>11</sup>

#### Barriers to dental services

Low income and lack of dental insurance coverage have been identified as key barriers to accessing dental services.<sup>12</sup> Within Canada, the lack of coverage for dental services may be attributed to the funding structure for Canada's health care system (known as Medicare), which only finances medically necessary, insured hospital and physician services. 13 Consequently, dental care services are out-of-pocket expenses for most Canadians, unless private insurance is obtained.

Additionally, research indicates that seniors who have poorer overall health and have chronic diseases are less likely to utilize dental care services. 12 Similarly, individuals who are limited in their activities of daily living (ADL) are less likely to seek dental care than their less restricted counterparts.14 Furthermore, other researchers have found that people with higher levels of education seek dental care services more frequently.15 Other barriers to accessing dental services include geography (living in rural neighbourhoods), culture (belonging to ethnic minority groups), as well as beliefs and attitudes associated with dental care utilization.14

#### Predicting dental service utilization

Several studies of dental services utilization draw on Andersen and Newman's model of predisposing, enabling, and need factors to help predict dental visits among older adults.4,16 According to this model, dental visits by seniors are influenced by 1) predisposing factors, such as gender, age, race, living arrangement, and education; 2) enabling factors, including family and community resources such as income, availability of health insurance and health facilities; and 3) need factors, such as immediate health status or illness/pain.17

#### Oral health status, dental care utilization, and social support

According to social network and social support theories of health behaviour, people with close ties or social support generally have a health advantage over those who have weaker support systems.18 There is greater awareness now of the positive influence of social support, networks, and integration within one's community on overall health. 19,20

Despite the continued focus on social support, however, very little attention has been given to the role of social support in relation to oral health and dental care utilization. Avlund and colleagues have found that social relations are associated with oral health among older adults over the age of 80.21 Additionally, Marino, Browning, and Kendig suggest that the recent use of dental care services may be predicted by the level of social support.<sup>15</sup> In Great Britain, McGrath and Bedi contend that social support among seniors, as measured by living arrangement, is associated with oral health status and dental care service utilization.<sup>22</sup> Although these results are encouraging, there is a need for further research in this area within the Canadian context.

#### Rationale and hypotheses

Given the importance of oral health for overall health and well-being, the infrequency of dental visits by older adults, and the seemingly positive impact of social support on both of these factors, an investigation was undertaken to determine whether a relationship exists between social support (independent variable) and dental care utilization (dependent variable).

This investigation is unique from others in delineating the relationship between social support and oral health/ dental care use, as many studies do not use multiple measures of social support, nor do they account for several key mediating variables when predicting dental care utilization. For example, McGrath and Bedi only use one measure of social support (i.e., living arrangement) and do not control for important variables such as general or functional health. 22 In contrast, several measures of social support were included in this study: living arrangement; marital status; sense of belonging to local community; and receipt of home support services. Hence, it is hypothesized that dental care utilization will be positively associated with social support variables and that this relationship will hold true after controlling for sociodemographic variables, measures of health status, and availability of dental insurance.

Additionally, as the literature reveals, certain variables may alter the relationship between social support and dental care utilization. Specifically, attitudinal variables appear to have a large impact on service utilization. For example, high self-perceived oral health may act as a mediating variable, making one less likely to visit a dentist, regardless of social support. As a result, it is predicted that individuals who have experienced oral or facial pain more frequently are more likely to seek dental care regardless of social support. Furthermore, this study hypothesizes that older males are more likely to live with someone else and to be married (i.e., high social support<sup>21</sup>) and thus may have a greater opportunity for assistance in seeking dental care. Consequently, it is predicted that more males than females use dental care services.

#### **METHODS**

#### Data and research sample

The Canadian Community Health Survey (CCHS) Cycle 2.1 conducted by Statistics Canada was identified to address the research questions. 23 Although this survey was undertaken in 2003, it is the only cycle to date that has information regarding the health status, health care utilization, and health determinants of the Canadian population.<sup>24</sup>

A subsample of the total sample size was used for the current investigation. This subsample includes only adult respondents, ages 60 years or older, who reside in either British Columbia or Ontario. These 2 geographic regions were selected because they were the only 2 provinces with content modules on oral health and dental visits. The sample selected was weighted in order to ensure that the larger population within Canada was reflected in the data set. In an attempt to provide more accurate conclusions with regards to the population under analysis, statistics were used to fill in probable values for missing data.

#### Description of key variables

Table 1 displays key variables, including frequencies and percentages. A brief description of the variables is provided here.

#### Table 1. Descriptive profile of key variables<sup>a</sup>

#### Dependent variable

Dental care utilization: Frequency of dental visits was selected to tap into the concept of regular dental visits (i.e., non-emergency appointments). Such measurement

Variable description	Categories	Frequency	Percent (%)
Dependent variable <sup>b</sup>			
Dental care utilization	Visits dentist once a year or more Visits dentist less than once a year or for emergency visits only		63.3 36.7
Independent variable: Predisposing factors			
Age	60 to 64 years	3392	25.8
	65 to 69 years	2974	22.6
	70 to 74 years	2594	19.8
	75 to 79 years	2150	16.4
	80 years or older	2024	15.4
Gender	Male	6033	45.9
	Female	7101	54.1
Education	Less than secondary school diploma Secondary school graduate Some post-secondary education Post-secondary graduate	4445 2527 726 5437	33.8 19.2 5.5 41.4
Independent variable: Enabling factors			
Income	Low (<\$15,000)	4174	31.8
	Medium (\$15,000-\$49,999)	7380	56.2
	High (>\$50,000)	1581	12.0
Dental insurance	Yes	5357	40.8
	No	7777	59.2
Independent variable: Need factors			
Self-perceived oral health	Good	10813	81.3
	Poor	2321	18.8
Dentate status	Wears dentures Does not wear dentures	7669 5465	58.4 41.6
Oral or facial pain in past month	Yes	4527	34.5
	No	8607	65.5
Has chronic condition	Yes	11779	89.7
	No	1355	10.3
Self-perceived health	Good	9873	75.2
	Poor	3262	24.8
Restrictions in activities of daily living (ADL) scale	Sometimes	4485	34.1
	Rarely	8649	65.9
Independent variable: Social support measure	- 25		
Living arrangement	Alone	3102	23.6
	With others	10033	76.4
Marital status	Married	8847	67.4
	Not married	4287	32.6
Sense of community belonging	Very strong Somewhat strong Somewhat weak Very weak	2814 6588 2552 1180	21.4 50.2 19.4 9.0
Receives home support	Yes	1619	12.3
	No	11515	87.7
Member of voluntary organization	Yes	4967	37.8
	No	8167	62.2

<sup>&</sup>lt;sup>a</sup>All variables have been adjusted for missing cases.

 $<sup>{}^{\</sup>mbox{\tiny b}}\mbox{Dental}$  care utilization is the main dependent variable for this investigation.

is consistent with current research. Within the subsample selected, 63.3% of seniors visit their dentist once a year or more (i.e., regularly/frequently), whereas 36.7% visit their dentist less than once a year or for emergency visits only.

#### *Independent variables*

Fourteen independent variables were identified to account for changes in dental care utilization. They are organized into Andersen-Newman's model of health service utilization—predisposing factors, enabling factors, and need factors—with 2 exceptions. <sup>16</sup> According to that model, variables such as living arrangement and marital status are considered predisposing factors. In the context of this investigation, however, these variables refer specifically to the level of support received and are, hence, included under enabling factors (Table 2).

#### Need factor variables

Difficulty with activities of daily living (ADL) was used as a substitute to assess functional health, because restriction in these activities may indicate that an individual is not capable of maintaining oral health or even seeking oral health care. A crude scale attempting to measure the construct of restriction of activities of daily living was developed for this analysis. A reliability analysis was conducted on this scale and was found stable with a Cronbach's alpha value of 0.843.

#### Social support measures

Marital status was included in the study to tap into the emotional and informational aspects of social support. Marital status was dichotomized into married (married and common-law responses) and not married (widowed, separated, divorced, single, and never married). In the subsample, 67.4% are married and 32.6% are not.

Living arrangement was dichotomized into lives alone (unattached and alone) and not alone (unattached other, spouse, children, and other). While 23.6% of the subsample live alone, 76.4% do not. For the purposes of this research, living arrangement was recoded into 6 categories: lives alone; lives with spouse/partner; lives with spouse and child(ren); lives with others (non-marital relationship or with parent/sibling); and lives with others—not specified.

*Sense of community belonging* was included in the study as it taps into the concept of connectedness to others. Those who feel more connected may be more likely to seek dental care.

Receiving home support may also serve as a measure of social support. Recipients of home care services may benefit from additional social resources (i.e., either in the booking of appointments or arranging for transportation) for dental care utilization.

#### Bivariate and multivariate analyses

Bivariate analyses were conducted to provide preliminary insights into the hypotheses in order to identify key independent variables for the multivariate analysis (i.e., Logistic or Linear/Ordinary Least Square [OLS] regressions).

In attempt to answer the research questions, a hierarchical model was developed. This type of model is useful as it allows researchers to specify when each predictor variable is entered into the regression analysis.<sup>25</sup> Specifically, by entering independent variables into different "blocks," it becomes possible to examine the impact of specific variables after controlling for all other variables (i.e., measured in blocks of the hierarchy).

While the Andersen-Newman model of health care utilization is often used to explain dental care utilization and provided the basis for the hierarchical model outlined in Table 2, it is critical to note that some key modifications were made in this study. <sup>16</sup> Recall that independent variables were previously arranged into 1) predisposing factors; 2) enabling factors; and 3) need factors. While these categories were maintained, social support was created as a separate category within the hierarchical model in order to gain greater insight into the role of social support measures on dental care utilization. This modification allowed changes in the association strength/direction between social support variables and dental care utilization to be more closely examined.

Another distinct category was created to examine interaction effects in order to ensure that associations seen were the results of key independent variable(s) and not of other underlying variable(s). Separate analyses were conducted to determine what happens to the original association between 2 variables when controlling for a

Table 2. Selected independent variables from the CCHS cycle 2.1, categorized according to Andersen-Newman's model of health service utilization

Predisposing factors	Enabling factors	Need factors
Age Gender Education	Income Dental insurance Social support Marital status Living arrangement Sense of belonging Receives home support Member of voluntary organization	Oral or facial pain Self-perceived oral health Self-perceived health Chronic conditions Difficulty with ADL

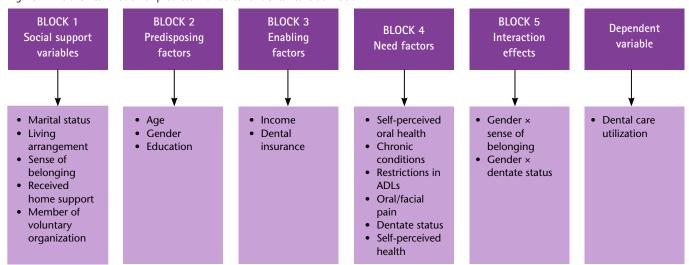


Figure 1. Hierarchical model for predictor variables for dental care utilization

third one. Interaction effect was established through the observation of percentage changes in Tau C associations when various control or layering variables were added to each model. These analyses revealed 2 interaction effects whereby gender mediates the relationship between social support and dental care utilization: gender  $\times$  sense of belonging and gender  $\times$  denture use. These interaction effects were subsequently included in the hierarchical model for predictor variables, as presented in Figure 1.

In an effort to create a parsimonious model, only key independent variables (i.e., social support variables) that were found to have a statistically significant association with the dependent variable during bivariate analysis were included in the regression analyses. Furthermore, prior to logistic regression analyses, tests for multicollinearity were conducted. It was found that marital status and living arrangement variables (living with spouse + marital status = 0.878; living with spouse and child + marital status = 0.759) were highly correlated. Consequently, marital status was excluded from the model, but it was included in a separate analysis with living arrangement excluded. The results from both analyses did not differ substantively.

The logistic regression was analysed to determine the strength, direction, and significance level of each association by observing statistical significance value (β-value) and the odds ratio (Exp[β]). The values were interpreted according to the language outlined by DeMaris, who acknowledges that the odds ratio is the estimated likelihood (odds) of having a positive value for a dichotomous dependent variable (i.e., visits dentist once or more per year) for respondents with membership in one category, compared to the reference category (for categorical variables), after statistically controlling for predictor variables in the model.<sup>26</sup>

However, for interval/continuous variables, the odds ratio represents the odds of having a positive value for the dependent variable for each unit of change within the independent variable (i.e., restriction in ADL scale). Thus, odds ratios greater than 1 indicate a positive association (increased likelihood), whereas an odds ratio between 0 and 1 indicates a negative association (decreased likelihood) between the independent variable category (vs. reference category) and the positive value of the dichotomous dependent variable. Only the results of multivariate analysis are presented.

#### **RESULTS**

The direction, strength, and level of statistical significance for each association, along with statistical tests for estimated models (model  $\chi^2$ ) and block within each model (block  $\chi^2$ ), are shown in Table 3. These variables were entered into the model in 5 separate blocks: social support; predisposing factors; enabling factors; need factors; and interaction effects. The estimated model (including all five blocks) was found to be statistically significant (model  $\chi^2$ =2679.99, p<0.001) with a crude predictive model accuracy of 70.9% in assessing dental care utilization. The results of the logistic regression are presented based on the final model after controlling for all variables (i.e., predisposing, enabling, and need factors as well as interaction effects).

#### Social support factors

The 5 social support variables—living arrangement, sense of community belonging, having received home support, belonging to a community organization, and marital status (included in separate analysis)—appear to have a modest influence ( $\chi^2$ =438.15, p<0.001) on individuals in terms of visiting their dentist on a regular basis (i.e., once or more per year).

#### Living arrangement

There were mixed findings between using dental care services more frequently (i.e., once or more per year) and living arrangement. The odds of visiting a dentist more

Table 3. Logistic regression for dental care utilization among older Canadian adults

With spouse/partner  With spouse fe hidleren  0.530" 1.699 0.502" 1.653 With children 0.050" 1.653 With children 0.056" - 0.064 - 0.064 With other-mot specified 0.0565 - 0.068 - 0.068 - 0.007 - 0.051 - 0.068 With other-mot specified 0.0565 - 0.068 - 0.061 - 0.069 With other-mot mate 0.007 - 0.007 - 0.051 - 0.068 With other-mot mate 0.007 - 0.007 - 0.051 - 0.068 With other-mot mate 0.007 - 0.007 - 0.051 - 0.068 Were strong 0.054" 1.830 0.571" 1.771 Daniel Strong 0.054" 1.830 0.571" 1.771 Daniel Strong 0.052" 1.465 0.052" 1.495 Daniel Strong 0.032" 1.465 0.032" 1.382 Were strong 0.032" 1.495 0.032" 1.382 Were strong 0.032" 1.495 0.032" 1.392 Were strong 0.033" 1.354 0.175" 1.191 Member of voluntary organization (Ref: No) Yes 0.030" 1.354 0.175" 1.191 0.700 0.748 0.049 years 0.048 0.049 years 0.044" 0.087" 0.087 Daniel Cleft: Mole female Education (Ref: Mole female 0.044" 0.087" 0.087 Education (Ref: Mole female 0.044" 0.087" 0.087 United income 0.0600 0.087" 0.087 United income 0.0800 0.		Bloc	k 1 (Social support)	Block	<b>k 2</b> (B1 + predisposing)	
With spouse for holidron		В	Exp[ß]	В	Exp[ß]	
Very strong	With spouse & child(ren) With children With other—not specified	0.530*** 0.061 0.065	1.699 - -	0.502*** 0.054 0.068	1.653 - -	
Member of voluntary organization (Ref: No)	Somewhat strong	0.773***	2.166	0.762***	2.142	
Yes	Home support (ref: No) Yes	-0.114*	0.892	0.004	-	
65-69 years		0.303***	1.354	0.175***	1.191	
Education (Ref: < Secondary)	70–74 years 75–79 years			-0.290*** -0.326***	0.748 0.722	
Secondary graduate   0.642"   1,905   50m post-secondary   0.662"   1,938   0.874"   2,397	Gender (Ref: Male) Female			0.234***	1.264	
Low middle income High middle income High middle income High middle income  Dental insurance (Ref: No) Yes  Perceived health (Ref: Poor) Excellent Very good Good Fair  Chronic conditions (Ref: Yes) No  Restriction in ADLs (Interval)  Oral pain in past month (Ref: No) Yes  Denture use (Ref: No) Yes  Denture use (Ref: No) Yes  Perceived oral health (Ref: Poor) Excellent Very good Good Fair  Interaction effects (Ref: Male x very weak) Gender x sense of belonging (somewhat strong) Gender x sense of belonging (somewhat weak)  Interaction effects (Ref: Male x No) Gender x sense of belonging (somewhat weak)  Interaction effects (Ref: Male x No) Gender x denture use  Block chi square (χ²)  χ² = 438.15, p<0.001  χ² = 520.52, p<0.001	Some post-secondary			0.662***	1.938	
Perceived health (Ref: Poor) Excellent Very good Good Fair  Chronic conditions (Ref: Yes) No  Restriction in ADLs (Interval)  Oral pain in past month (Ref: No) Yes  Penture use (Ref: No) Yes  Perceived oral health (Ref: Poor) Excellent Very good Good Fair  Interaction effects (Ref: Male x very weak) Gender x sense of belonging (very strong) Gender x sense of belonging (somewhat strong) Gender x sense of belonging (somewhat weak)  Interaction effects (Ref: Male x No) Gender x denture use  Block chi square (x²)  x² = 438.15, p<0.001  x² = 520.52, p<0.001	High middle income					
Excellent Very good Good Fair  Chronic conditions (Ref: Yes) No  Restriction in ADLs (Interval)  Oral pain in past month (Ref: No) Yes  Denture use (Ref: No) Yes  Perceived oral health (Ref: Poor) Excellent Very good Good Fair  Interaction effects (Ref: Male x very weak) Gender x sense of belonging (somewhat strong) Gender x sense of belonging (somewhat weak)  Interaction effects (Ref: Male x No) Gender x denture use  Block chi square (x²)  x² = 520.52, p<0.001	Dental insurance (Ref: No) Yes					
No  Restriction in ADLs (Interval)  Oral pain in past month (Ref: No) Yes  Denture use (Ref: No) Yes  Perceived oral health (Ref: Poor) Excellent Very good Good Fair  Interaction effects (Ref: Male x very weak) Gender x sense of belonging (very strong) Gender x sense of belonging (somewhat strong) Gender x sense of belonging (somewhat weak)  Interaction effects (Ref: Male x No) Gender x denture use  Block chi square ( $\chi^2$ ) $\chi^2 = 520.52$ , p<0.001	Very good Good					
Oral pain in past month (Ref: No) Yes  Denture use (Ref: No) Yes  Perceived oral health (Ref: Poor) Excellent Very good Good Fair  Interaction effects (Ref: Male x very weak) Gender x sense of belonging (very strong) Gender x sense of belonging (somewhat strong) Gender x sense of belonging (somewhat weak)  Interaction effects (Ref: Male x No) Gender x denture use  Block chi square ( $\chi^2$ ) $\chi^2 = 438.15$ , p<0.001 $\chi^2 = 520.52$ , p<0.001	Chronic conditions (Ref: Yes) No					
Yes  Denture use (Ref: No) Yes  Perceived oral health (Ref: Poor) Excellent Very good Good Fair  Interaction effects (Ref: Male x very weak) Gender x sense of belonging (very strong) Gender x sense of belonging (somewhat strong) Gender x sense of belonging (somewhat weak)  Interaction effects (Ref: Male x No) Gender x denture use  Block chi square (χ²)  χ² = 438.15, p<0.001  χ² = 520.52, p<0.001	Restriction in ADLs (Interval)					
Yes  Perceived oral health (Ref: Poor) Excellent Very good Good Fair  Interaction effects (Ref: Male x very weak) Gender x sense of belonging (very strong) Gender x sense of belonging (somewhat strong) Gender x sense of belonging (somewhat weak)  Interaction effects (Ref: Male x No) Gender x denture use  Block chi square (χ²)   x² = 438.15, p<0.001  x² = 520.52, p<0.001	Yes					
Excellent Very good Good Fair  Interaction effects (Ref: Male x very weak) Gender x sense of belonging (very strong) Gender x sense of belonging (somewhat strong) Gender x sense of belonging (somewhat weak)  Interaction effects (Ref: Male x No) Gender x denture use  Block chi square ( $\chi^2$ ) $\chi^2 = 438.15$ , p<0.001 $\chi^2 = 520.52$ , p<0.001						
Gender x sense of belonging (very strong) Gender x sense of belonging (somewhat strong) Gender x sense of belonging (somewhat weak)  Interaction effects (Ref: Male x No) Gender x denture use  Block chi square ( $\chi^2$ ) $\chi^2 = 438.15$ , p<0.001 $\chi^2 = 520.52$ , p<0.001	Very good Good					
Gender x denture use $\chi^2 = 438.15$ , p<0.001 $\chi^2 = 520.52$ , p<0.001	Gender x sense of belonging (somewhat strong)					
	Interaction effects (Ref: Male x No) Gender x denture use					
	Block chi square $(\chi^2)$ Model chi square $(\chi^2)$					

<sup>\*</sup>p<0.05, "p<0.01, ""p<0.001

Exp[ $\beta$ ] = odds ratio; Model  $\chi^2$  = 2679.99"\*

Predictive validity: Block 1 = 62.5%; Blocks 1 and 2 = 66.5%; Blocks 1, 2, and 3 = 68.7%; Blocks 1, 2, 3, and 4 = 70.8%; Blocks 1, 2, 3, 4, 5 = 70.9%

Block 3 (B2 + enabling)		Block 4 (B3 + need)		Block 5 (B4 + interaction)	
В	Exp[ß]	В	Exp[ß]	В	Exp[ß]
0.117* 0.258** -0.228* -0.152* -0.243*	1.124 1.295 0.796 0.859 0.784	0.109° 0.283° -0.172 -0.113 -0.300°	1.115 1.295 - - 0.741	0.098 0.264" -0.152 -0.102 -0.295	- 1.302 - - 0.745
0.473 <sup>***</sup> 0.664 <sup>***</sup> 0.238 <sup>**</sup>	1.604 1.944 1.269	0.477 <sup>***</sup> 0.711 <sup>***</sup> 0.267 <sup>**</sup>	1.611 2.035 1.306	0.471*** 0.705*** 0.264**	1.601 2.024 1.302
0.048	-	-0.055	-	-0.050	_
0.122**	1.129	0.070	-	0.062	-
-0.050 -0.007 -0.048 -0.122	- - -	-0.028 0.096 0.076 -0.050	- - -	-0.020 0.089 0.075 -0.049	- - -
0.395***	1.485	0.334***	1.397	0.431***	1.538
0.402 <sup></sup> 0.419 <sup></sup> 0.588 <sup></sup>	1.495 1.521 1.800	0.347 <sup></sup> 0.353 <sup></sup> 0.495 <sup></sup>	1.415 1.423 1.642	0.348*** 0.365*** 0.503***	1.417 1.440 1.654
0.432 <sup>···</sup> 0.872 <sup>···</sup> 1.51 <sup>···</sup>	1.541 2.393 4.523	0.398 <sup></sup> 0.801 <sup></sup> 1.37 <sup></sup>	1.489 2.229 3.924	0.403*** 0.805*** 1.39***	1.496 2.236 4.005
0.737***	2.090	0.714***	2.042	0.707***	2.029
		0.159 -0.086 -0.018 -0.119	- - -	0.169 -0.074 -0.005 -0.110	- - -
		-0.443***	0.642	-0.441***	0.643
		-0.086***	0.918	-0.089***	0.915
		0.226***	1.254	0.227***	1.255
		-1.02***	0.362	-1.02***	0.362
		0.905"" 0.902"" 0.960"" 0.408""	2.473 2.465 2.613 1.503	0.913*** 0.926*** 0.978*** 0.419***	2.493 2.524 2.660 1.520
				0.237 0.156 0.207	- -
	1.28, p<0.001 39.95, p<0.001	$\chi^2 = 819.1$ $\chi^2 = 2609.$	7, p<0.001 12, p<0.001		0.489 88, p<0.001 .99, p<0.001

frequently were increased by a factor of 1.30 for people living with a spouse and children (p<0.01), while the odds of visiting a dentist more frequently were decreased by a factor of 0.745 for people living with others in a non-marital or parental and sibling relationship (p<0.05), when compared to those people living alone.

#### Marital status

As previously discussed, due to multicollinearity, a separate analysis was conducted to highlight the impact of marital status on dental care utilization. The study found that the odds of visiting the dentist more frequently were increased by a factor of 1.18 for people who were married (p<0.01).

#### Sense of belonging

There is an increased likelihood of using dental care services more frequently when a person has a strong sense of belonging. In particular, it was found that the likelihood of visiting a dentist increased the most for individuals with a somewhat strong sense of belonging (odds ratio = 2.02, p<0.001); they are more than 2 times as likely to utilize dental care services than people with a very weak sense of belonging. Similarly, the likelihood of visiting a dentist was increased by a factor of 1.60 and 1.30 for individuals with a very strong sense of belonging (p<0.001) and very weak sense of belonging (p<0.001) respectively.

#### Receives home support

There was an initial decreased likelihood of using dental care services for individuals who receive home support. However, no association was found between dental care and home support after controlling for variables.

#### Member of voluntary organization

There was an increased likelihood of visiting a dentist among individuals who are members of a voluntary organization, but the association disappeared after controlling for need factors.

#### **Predisposing factors**

Three predisposing factor variables were included in the second block of the model estimating dental care utilization: age, gender, and education level. The inclusion of these variables in the model appears to have a modest influence in predicting frequency of dental visits ( $\chi^2$ =831.28, p<0.001).

#### Age

Upon controlling for all other variables within the model, no statistically significant associations were revealed for any of the age groups.

#### Gender

There was an increased likelihood of females using dental care services. In particular, the strength of this association increased by a factor of 1.54 for females (p<0.001), compared to males.

#### Education

The likelihood of visiting a dentist increased by the greatest factor for those individuals with the highest level of education. For instance, the odds of visiting the dentist increased by a factor of 1.65 (p<0.001) for individuals with a post-secondary education, 1.44 (p<0.001) for people with some post-secondary education, and 1.42 (p<0.001) for those who had graduated from secondary school.

#### **Enabling factors**

Income adequacy and dental insurance were included in the third block of the model estimating dental care utilization. The model appears to have the largest influence in predicting frequency of dental visits, as indicated by the block chi-square ( $\chi^2$ =831.28, p<0.001).

#### Income adequacy

The odds of visiting the dentist more frequently increased by a factor of 4.00 (p<0.001) for people with high incomes, compared to 2.24 (p<0.001) for those with high middle incomes and 1.50 (p<0.001) for those with low middle incomes.

#### Dental insurance

Having dental insurance increased the odds of dental visits by a factor of 2.03 (p<0.001), compared to those without.

#### **Need factors**

Six health-related variables—perceived health, presence of chronic conditions, restrictions in activities of daily living, oral pain in the past month, denture use, and self-perceived oral health—were in the fourth block of the model. The model appears to have a strong influence in predicting frequency of dental visits, as indicated by the block chi-square ( $\chi^2$ =819.17, p<0.001).

#### Self-perceived health

After controlling for all other variables within the model, it appears that there are no statistically significant associations between perceived health and dental care utilization.

#### Chronic conditions

The odds of visiting the dentist more frequently were found to decrease by a factor 0.64 for people who did not have chronic conditions compared to those who did (p<0.001).

#### Restrictions in activities of daily living

Having fewer restrictions in activities of daily living was inversely associated with dental care utilization. The likelihood of visiting a dentist more frequently decreased by a factor of 0.915 for each increment of change in the level of restrictions of activities of daily living (i.e., for each decrease in ADL restriction; p<0.001).

#### Oral pain in past month

The odds of visiting a dentist more frequently increased by a factor of 1.26 for people who reported oral or facial pain in the past month (p<0.001), compared to those who did not.

#### Denture use

After controlling for all variables within the model, it was found that the likelihood of visiting the dentist more frequently was decreased by a factor of 0.36 for older adults who wear dentures (p<0.001) in comparison to those who do not.

#### Perceived oral health

The odds of visiting the dentist more frequently were increased by factors of 2.66, 2.52, and 2.49, respectively, for people with a good (p<0.001), very good (p<0.001), and excellent (p<0.001) perceived oral health compared to those with a poor perceived oral health. However, for individuals who have a fair perceived oral health, the likelihood of visiting the dentist only increases by a factor of 1.52 (p<0.001).

#### Interaction effects

Two interaction effects were tested within the logistic regression analysis: 1) gender × sense of belonging; and 2) gender × denture use. Including both of these interaction effects raised the predictive power of the model chi-square  $(\chi^2=2679.99, p<0.001)$ .

#### $Gender \times sense of belonging$

After controlling for all other variables within the model, there was no statistically significant association between visiting the dentist more frequently and any of the interaction terms.

#### *Gender* × *denture* use

The odds of visiting a dentist more frequently per year decreased by almost half for females who wear dentures (odd ratios = 0.49, p<0.001), in comparison to denturewearing males.

#### DISCUSSION

The purpose of this study was to determine whether a relationship exists between social support and dental care utilization. Despite several unexpected associations (or lack thereof) between the social support variables and dental care utilization, it is clear that social support does have a substantive influence on dental care utilization among older adults in Canada. After controlling for predisposing, enabling, need, and interaction effect factors, there are statistically significant associations between visiting the dentist once or more per year and the following variables: living arrangement (living with spouse and a child, living with others-non-marital or parent/sibling arrangement), marital status (being married), and sense of community belonging (increased belonging).

This study reveals that living with others may not always be beneficial in terms of visiting a dentist on a regular basis as it appears to depend somewhat on the relationship that individuals have with those living around them. For example, in cases where the co-inhabitants do not have a marital relationship or where an individual is living with his or her parents and/or siblings, the likelihood of seeking oral care on a regular basis decreases (i.e., living alone is more advantageous in terms of seeking dental care). This set of circumstances may indicate a unique situation in which the older adult is acting as a caregiver to their parents and/or siblings. In this type of situation, it is probable that these caregivers are not receiving social support, but are in reality the givers of it.

Being a caregiver can have a deleterious effect on one's health (and similarly on oral health) because the burden of care may result in taking less care of oneself. In fact, some research suggests that being an older adult caregiver restricts instrumental activities of daily living and consequently overall well-being.<sup>27</sup>

Furthermore, living with a spouse only or a child only does not increase the likelihood of dental care utilization compared to living alone. However, in light of the results, it is important to note that this situation is not worse either. In contrast, living with a spouse and child (together) does increase the likelihood of dental care utilization, suggesting that it is the quantity of social support as opposed to the quality of social support that influences dental care utilization. When there are 2 or more individuals who reside in this type of household, there is an increased opportunity to take advantage of the social supports (informational, emotional, transportation, etc.) available, thus enabling older adults to seek and obtain dental care more easily. Indeed, a separate analysis of marital status found that those who are married would be more likely to visit their dentist once or more per year than those who were not married.

Consequently, although this analysis does confirm the hypothesis to some degree, caution must be exercised when interpreting living arrangement as a positive influence on dental care utilization. This social support indicator appears to be a very complex and interesting dynamic.

Although this study found that a greater sense of belonging leads to more regular use of dental care services, it should be highlighted that the relationship between sense of belonging and dental care utilization is curvilinear. Specifically, having a very strong sense of belonging does not result in the greatest likelihood that a person will visit their dentist regularly. Perhaps this reflects anomalies in the distribution of people responding to the sense of belonging question (i.e., a much greater number of people responded "somewhat strong" for this variable) resulting in much greater frequency of responses for this category as opposed to the others.

Alternatively, having too strong a sense of belonging

may prove to be slightly disadvantageous. For example, people who have a strong sense of belonging tend to report being in good physical and mental health, which may alter the perception of need for regular health care (and similarly oral health care). Additionally, from an intuitive perspective, people who have a very strong sense of community may fall victim to learned dependency when it comes to personal health care as individuals may come to rely too much on their social network and may be unable to seek dental care services without the assistance of others.

This study, like many others, uses the Andersen-Newman model of predisposing, enabling, and need factors related to health service utilization to help explain dental care utilization.<sup>16</sup> Of the predisposing factors (i.e., age, gender, and level of education), age does not appear to be associated with dental care utilization, which is consistent with previous findings in other studies.<sup>4,22</sup>

A strong association between gender and frequency of dental visits was uncovered. Being female is positively associated with visiting the dentist regularly. While this finding does not support the findings of other studies, it is thought to be valid, given that the other studies did not include a multitude of control variables.<sup>22</sup> In addition, the findings related to level of education are consistent with literature indicating that greater educational achievement increases the likelihood of visiting the dentist on a regular basis.<sup>22</sup>

For income adequacy, the findings support the hypothesis indicating that older adults with higher incomes are more likely to utilize dental care services. This is not surprising, given that costs associated with regular dental care in Canada are not covered under the Medicare system and are essentially an out-of-pocket expense. This is particularly true for those who do not have dental insurance coverage. Indeed, the study also found that people with dental insurance coverage are more likely to seek regular dental visits.

Furthermore, chronic conditions, restrictions in activities of daily living, experiencing oral pain the past month, wearing dentures, and perceived oral health are associated with dental care utilization. For self-perceived health, it was found that individuals who perceive themselves as having a higher health status are more likely to visit the dentist on a regular basis. However, the study also found that people who have chronic conditions are more likely to visit their dentists regularly. This finding contradicts other research evidence, which suggests that individuals who have chronic conditions are deterred from obtaining needed dental care as a result of their focus on managing existing conditions.<sup>14</sup>

The discrepancy may be attributed to several factors, including the variable chosen and the measurement within the CCHS cycle 2.1. Specifically, the chronic condition variable only looks at whether a person responded "yes" or "no" to questions about experiencing a chronic condition.

Since an overwhelming majority (89%) responded "yes" to at least one variable, the results may be skewed.

The finding of the study suggests that people who are healthier (i.e., fewer restrictions in ADL) are less likely to visit their dentist on a regular basis. Furthermore, the study supports earlier research indicating that people who experience oral pain visit their dentists more frequently.<sup>29</sup> The study appears to support the dental care literature indicating that, among edentulous seniors, there is an increased likelihood of dental care utilization for people who experience dental problems compared to those who do not.<sup>4</sup> The results suggest that wearing dentures has a negative impact on dental care utilization.

Likewise, in terms of perceived oral health, the study indicates that individuals who perceive themselves as having more positive oral health status are more likely to visit the dentist regularly. However, there were interesting nuances in the strength of these likelihoods. In particular, after controlling for all variables, it was found that people who perceive themselves as having good oral health (followed by people who perceive very good, excellent, and fair oral health) have the greatest likelihood of visiting the dentist, in comparison to people with perceived poor oral health.

These nuances could be a reflection of attitudinal factors (which were not controlled for in this investigation) with regards to dental care. For example, it is not surprising that people who perceive their oral health as excellent may not have the strongest likelihood of visiting their dentist as there is less of a perceived need. However, by this same logic, a person with fair perceived oral health would have the strongest likelihood of utilizing dental care services. This, however, was not the case since it depends on the degree to which a person values dental care.

In addition to the Andersen-Newman model of health care utilization, this study found that gender appears to mediate the relationship between social support and dental care utilization. Social supports impact dental care utilization differently among males and females who wear dentures. In particular, among edentulous females, having a strong sense of belonging tends to affect dental care utilization the greatest, whereas for edentulous males, both living arrangement and having a strong sense of belonging to one's community positively influence regular dental visits. In all, the study shows the complexity of social support on the relationship between oral health and dental care.

#### Limitations and future research

There are 2 major limitations to this study. First, the emotional component of social support was not assessed due to data limitations (it was only indirectly assessed through marital status). Such a measure could shed light on the mixed findings of living arrangement and dental care utilization. Second, the lack of attitudinal measures

in the dataset limits our ability to explain the curvilinear findings of oral health and dental care utilization.

Future research should focus on the number of individuals living within a household and specify the relationship of those individuals when measuring living arrangement as a proxy for social support. In this way, we could better assess the emotional component of social support. Finally, since an overwhelming majority of respondents reported having at least one chronic condition, future research should look at the types of chronic conditions, their severity and impact on dental care utilization.

#### **REFERENCES**

- Statistics Canada. Estimates of population, by age group and sex for July, Canada, provinces and territories, annual. Ottawa: Statistics Canada; 2011. CANSIM Table 051-0001.
- St. Arnaud J, Beaudet MP, Tully P. Life expectancy. Health Rep. 2005;17(1):43-7.
- 3. Rowe JW, Kahn RL. Successful aging. *Gerontologist*. 1997;37(4):433–40.
- Brothwell DJ, Jay M, Schonwetter DJ. Dental service utilization by independently dwelling older adults in Manitoba, Canada. J Can Dent Assoc. 2008;74(2):161–161f.
- World Health Organization. Oral health in ageing societies: Integration of oral health and general health. Geneva, Switzerland: WHO Document Production Services; 2006.
- Locker D, Clarke M, Payne B. Self-perceived oral health status, psychological well-being, and life satisfaction in an older adult population. J Dent Res. 2000;79(4):970–75.
- Seniors Oral Health Collaboration for the Nova Scotia Department of Health. The oral health of seniors in Nova Scotia. Policy scan and analysis: synthesis report. Halifax: Dalhousie University; 2006. Available from: http://www.ahprc.dal.ca/oralhealth/ Reports/FINAL.pdf
- 8. Lamster LB, Northridge ME. *Improving oral health for the elderly:* an interdisciplinary approach. New York: Springer; 2008.
- Canadian Dental Association. Your oral health [webpage]. Available from: http://www.cda-adc.ca/en/oral\_health.
- Locker D. Does dental care improve the oral health of older adults? Community Dent Health. 2000;18(1):7–15.
- Sabbah W, Leake JL. Comparing characteristics of Canadians who visited dentists and physicians during 1993/94: a secondary analysis. J Can Dent Assoc. 2000;66(2):90–5.
- Wu B, Plassman BL, Liang J, Wei L. Cognitive function and dental care utilization among community-dwelling older adults. Am J Public Health. 2007;97(12):2216–21.
- Health Canada. The Canada Health Act: Annual report 2006– 2007. Ottawa: Minister of Health; 2007. Available from: http:// www.hc-sc.gc.ca/hcs-sss/pubs/cha-lcs/2006-cha-lcs-ar-ra/ index-eng.php.

- 14. Kiyak HA, Reichmuth M. Barriers to and enablers of older adults' use of dental care services. *J Dent Educ*. 2005;69(9):975–86.
- 15. Marino R, Browning C, Kendig H. Factors associated with self-reported use of oral health services among older Melbournians. *Australas J Ageing*. 2007;26(3);141–44.
- Andersen R, Newman JF. Societal and individual determinants of medical care utilization in the United States. *Health and Society*. 1973;51(1):95–124.
- 17. Aday LA, Awe WC. Health services utilization models. In: Gochman DS, editor. *Handbook of health behavior research: Personal and social determinants.* New York: Springer; 1997. p. 153–72.
- Viswanath K. Perspectives on models of interpersonal health behavior. In: Glanz K, Rimer BK, Lewis FM, editors. *Human* behavior and health education. San Francisco: Jossey-Bass; 2002. p. 271–79.
- 19. Portero CF, Oliva A. Social support, psychological well-being, and health among the elderly. *Educ Gerontol.* 2008;33(12):1053–68.
- Zunaunegui MV, Kone A, Johri M, Beland F, Wolfson C, Bergman H. Social networks and self-rated health in two French-speaking Canadian community dwelling population over 65. Soc Sci Med. 2004;58(10):2069–81.
- 21. Avlund K, Holm-Pedersen P, Morse DE, Viitanen M, Winblad B. Tooth loss and caries prevalence in very old Swedish people: The relationship to cognitive function and functional ability. *Gerontologist*. 2004;21(1):17–26.
- 22. McGrath C, Bedi R. Influences of social support on the oral health of older people in Britain. *J Oral Rehabil*. 2002;29(10):918–22.
- Statistics Canada. Canadian community health survey (CCHS), cycle 2.1. Ottawa: Statistics Canada; 2003. Available from: http://www.statcan.gc.ca/concepts/health-sante/cycle2\_1/index-eng.htm
- Statistics Canada. Canadian community health survey (CCHS), cycle 2.1. Public use microdata file documentation. Statistics Canada. 2005; Catalogue Number 82M0013GPE.
- Zagumny MJ. The SPSS book: A student guide to the statistical package for the social sciences. Lincoln, USA: Writers Club Press; 2001.
- Demaris A. A tutorial in logistic regression. J Marriage Fam. 1995; 57:956–68.
- 27. Loucks-Atkinson A, Kleiber DA, Williamson GM. Activity restriction and well-being in middle-aged and older caregivers. *Top Geriatr Rehabil.* 2006;22(4): 269–82.
- 28. Shields M. Community belonging and self-perceived health. *Health Rep.* 2008;19(2):1–10.
- 29. Davidson PL, Andersen RM. Determinants of dental care utilization for diverse ethnic and age groups. *Adv Dent Res.* 1997;11(2):254–62.



# OPTIM 33TB, exceptional cleaning & disinfection capabilities.

### A breath of fresh air.





Virucidal. Bactericidal. Tuberculocidal. Just not harmful to you or your patients.OPTIM® disinfecting wipes kill germs on surfaces fast – up to 10 times faster than other leading disinfectants. OPTIM cleans and disinfects using a patented formulation based on Hydrogen Peroxide that has virtually no odor. Also, the solution readily biodegrades into water and oxygen after disinfection. So OPTIM is eco-friendly and people friendly. In fact, it's really only germs that aren't too fond of it.

For more information, please visit www.scican.com

Your Infection Control Specialist™



# Proceedings of the 3rd North American/Global Dental Hygiene Research Conference

October 16-19, 2014 Bethesda, Maryland, USA

#### **OVERVIEW**

The 3rd North American/Global Dental Hygiene Research Conference. "Beyond the **Boundaries:** Discovery, Innovation and Transformation," was held October 16-18, 2014, in Bethesda, Maryland. An additional half-day session was held on October 19 for educators, entitled "A Practical Guide to Incorporating Research & Evidence-Based Decision Making into the Dental Hygiene Curriculum." The conference provided an opportunity for dental hygiene researchers from the United States, Canada, Asia, Europe, and Australia to convene and explore commonalities in their research interests, learn from each other about new and ongoing research programs, and foster future collaborations. It was our hope that discussion and interest generated at the conference would provide the networking support and intellectual stimulation needed to systematically and purposefully move our research forward. To that end, the conference brought the international dental hygiene community together to:

- share new knowledge obtained through research investigations;
- explore how to translate research into practice in a meaningful and useful manner;
- disseminate new knowledge gained from research to support evidence-based practice;
- increase and diversify the number of individuals engaged in oral health research;
- build collegial relationships among oral health researchers and organizations representing academia, government, and industry;
- captivate, advance, and nurture a cadre of dental hygiene researchers;
- provide information about valid and useful research tools and resources:
- provide workshops for "hands-on" training in scientific writing, editorial review, searching for best evidence, and teaching research methods; and
- mentor student and novice investigators in preparation for careers in research.

In order to achieve these objectives, a program devoted to a wide range of topics was created. Senior scientists were invited to present their ideas and summaries of ongoing research related to tobacco addiction and treatment, and the role of the oral microbiome in oral cancer development. Distinguished dental hygiene scientists discussed the development of a scholarly identity and its relationship to advancing the profession. Invited researchers shared their work, including an examination of the relationship between preventive services and quality of care; how an interprofessional collaboration between nursing and dental hygiene improved health outcomes in patients in the ICU; and the impact of health literacy on health outcomes. Dental hygiene researchers from around the world presented their original work during both poster and oral scientific sessions in support of national and global oral health research agendas. This year, there were 42 poster and 33 oral presentations.

Finally, based on the outcomes of the second conference, which took place in October 2011, 7 different continuing education workshops were designed to enhance training and skill development on the following topics: using best evidence to enhance dental hygiene clinical decision making; overcoming the fear of statistics; millennials and dental education: using technology for effective teaching; getting your name in print; becoming an effective journal reviewer; navigating the IRB; and constructing and maintaining a usable dataset. Educators learned best practices for incorporating research and evidence-based decision making into the dental hygiene curriculum. More than 18 hours of continuing education credits were offered over the 3½ day conference.

This conference required more than 1 year of planning, and we must acknowledge the contributions and support that we have received from many individuals and organizations along the way. First, we thank the Canadian and American Dental Hygienists' Associations for again partnering with the National Center for Dental Hygiene Research & Practice to invite dental hygienists from across the continent to participate in this event. We also thank the American Dental Education Association and the American Association for Dental Research for their support and participation. Eleven countries were represented at the conference; attendees came from 34 states in the United States; 6 Canadian provinces; 7 European countries; South Korea; and 2 of the 6 states of Australia. There were 41 international participants from outside of the

United States; 36 graduate dental hygiene students; 13 full-time dental hygiene clinical practitioners; 126 full-and part-time faculty from universities, dental schools, and community colleges; 3 practitioners from hospital settings; 9 representatives from health organizations; 15 professional association representatives; 7 journal editors; 30 dental hygienists and dentists representing various industries; 9 independent consultants; and 1 person representing the military.

We thank the members of our Advisory Board\* for volunteering their time and talents, for facilitating workshops, and for moderating sessions during the meeting. We also thank our volunteers for managing the registration tables and the many companies who graciously donated copies of their research to share with all of the conference participants to further our knowledge and understanding of their products and services.

Most importantly, we extend our deepest and most heartfelt gratitude to our corporate sponsors: The Procter & Gamble Company, Colgate-Palmolive Company, Colgate Oral Pharmaceuticals, Philips, Johnson & Johnson, Sunstar, Dentsply, Waterpik, and Premier. This conference would not have been possible without educational grants from our corporate partners, and we thank them for their kindness and generosity.



Jane L Forrest, EdD, RDH Conference Co-Chair Director, National Center for Dental Hygiene Research & Practice



Ann Eshenaur Spolarich, PhD, RDH Conference Co-Chair Associate Director, National Center for Dental Hygiene Research & Practice

\*Advisory Board: Denise Bowen, MS, RDH; Chris Charles, BS, RDH; Jan Clarkson, BDS, PhD; MaryAnn Cugini, MHP, RDH; Jacquelyn Fried, MS, RDH; Ashley Grill, MS, RDH; JoAnn Gurenlian, PhD, RDH; Joyce Sumi, MS, RDH; Harold Henson, PhD, RDH; Alice Horowitz, PhD, RDH; Janet Kinney, MS, RDH; Linda Kraemer, PhD, RDH; Salme Lavigne, MS, RDH; Jonathan Owens, MS, RDH; Jeanne Suvan, DipDH, MSc, CRA, FHEA; Margaret Walsh, EdD, RDH; Patricia Walters, MS, RDH; Rebecca Wilder, MS, RDH; Karen Williams, PhD, RDH

#### **CONTENTS**

Planary and scientific sessions: Short namers

Plenary and scientific sessions: Short papers
Dental hygiene's scholarly identity and roadblocks to achieving it
Advancing the profession
Interrupting the disease of tobacco addiction
The oral microbiome and cancer
Creating a risk-based model for dental benefit design
Using prevention and measurement to drive quality improvement
Opportunities to increase prevention in dentistry
Interprofessional practice: Translating evidence-based oral care to hospital care182  V Prendergast, C Kleiman
Poor oral health literacy: Why nobody understands you
Using the best evidence to enhance dental hygiene decision making
Overcoming the fear of statistics: Survival skills for researchers
Millennials and dental education: Utilizing educational technology for effective teaching 193 <i>C Blue, HA Henson</i>
Getting your name in print
Becoming an effective journal reviewer
Successfully navigating the human subjects approval process
Data management 101: How to construct and maintain a usable dataset
Poster session: Topics and presenters
Oral free papers: Topics and presenters206

<sup>© 2014</sup> American Dental Hygienists' Association & The Canadian Dental Hygienists Association

# Dental hygiene's scholarly identity and roadblocks to achieving it

Margaret M Walsh\*, MS, MA, EdD, RDH; Elena Ortega, MS, RDH; Barbara Heckman, MS, RDH

Dental hygiene scholarship development exists on a continuum. At one end, scholarship begins in entry-level dental hygiene programs and then progresses to higher levels of scholarship in research-oriented master's degree programs and in research-oriented doctoral degree programs that require learners to conduct original independent research.¹ Although nursing, physical therapy, and audiology have developed doctoral programs to prepare graduates to engage in discipline-specific research,²-⁴ to date there are no US dental hygiene doctoral programs.

The question needs to be asked: Why is dental hygiene so far behind other health professions in establishing doctoral programs to conduct rigorous discipline-specific research? Could it be that dental hygienists are not fully aware of the discipline's hierarchy of knowledge and of the importance of developing a scholarly identity related to it? Could it be that there are maladaptive patterns of behaviour among dental hygienists that create roadblocks to moving the discipline forward, of which we are unconscious? And, if these threats are real, then what can be done to counteract them? The purpose of this paper is to challenge our thinking about these questions and to provide some essential information to consider in answering them. Specifically, this paper will discuss 1) the dental hygiene discipline's hierarchy of knowledge; 2) the dental hygiene scholarly identity and its importance to the discipline's advancement; 3) the "imposter" phenomenon<sup>5,6</sup> and the "queen bee" syndrome<sup>7</sup> as roadblocks that may jeopardize our discipline's ability to move forward; and 4) the role of "followership"8 in diminishing these potential roadblocks.

#### The structural hierarchy of knowledge

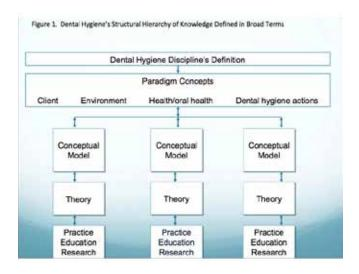
A discipline's structural hierarchy of knowledge specifies its unique perspective and distinguishes one discipline from another. Its components consist of the discipline's definition, its paradigm concepts (which are the major concepts selected for study), global definitions of the paradigm concepts, and conceptual models that shape the direction and methods of the practitioners, educators, and researchers (Figure 1).<sup>9-11</sup> The dental hygiene discipline is defined as "the study of preventive oral healthcare including the management of behaviors to prevent oral disease and to promote health." This definition is unique because its focus is on oral disease prevention and health promotion *directed by the dental hygienist*. <sup>9</sup>

Dental hygiene's four paradigm concepts selected for study—the "client," the "environment," "health/oral health," and "dental hygiene actions" <sup>12,13</sup>—are defined very broadly to allow for the development of conceptual models that are defined by specific theories. For each conceptual model, related theories are tested by scholars who ascribe to a particular model. Findings contribute to the discipline's body of knowledge, providing evidence that influences dental hygiene practice, education, and research. To build the discipline's body of knowledge, dental hygiene graduate learners and established researchers need to develop and promote a dental hygiene "scholarly identity" in addition to mastering research-related competencies for the development of dental hygiene scientists.

#### The scholarly identity<sup>1,14</sup>

Dental hygiene researchers who have a scholarly identity are dental hygiene scientists who

- ask and answer research questions central to the discipline while reaching across disciplines;
- have a sense of the dental hygiene discipline as a whole;
- incorporate the norms and values of the practitioners into, and conceptualize theory central to the discipline for further knowledge development;
- have a life-long commitment to the development of the discipline's knowledge base;<sup>1,2</sup>



<sup>\*</sup>Professor, Department of Preventive and Restorative Dental Sciences, UCSF School of Dentistry, San Francisco, California, USA

<sup>© 2014</sup> American Dental Hygienists' Association & The Canadian Dental Hygienists Association

- welcome philosophical debate about the discipline;
- use evidence to support their viewpoint;
- report their results in the context of those of others in the field as well as those of other disciplines;
- disseminate the findings of their work through scientific publication;<sup>1</sup>
- have a dedicated and passionate commitment to how their science relates to the discipline's mission, its values, and its effects on humanity.

Equating the development of a scholarly identity only with research methods, statistics, and design courses in isolation from the context of the dental hygiene discipline constrains the development of the dental hygiene scholarly identity. Knowledge gained in research methodology courses needs to be augmented with a critical knowledge of the dental hygiene discipline's research priorities in conjunction with learning how interdisciplinary approaches can be used to address those priorities. Moreover, professional socialization and peer interaction are critical for developing the dental hygiene scholarly identity. A dental hygiene scholarly identity is not realized unless a whole culture is created to promote and nurture it.1,14 It must be acknowledged that dental hygiene doctoral educational programs are needed to enhance the dental hygiene's scholarly identity; this evolution is the essential next step for continued progress in the dental hygiene discipline.

### Potential roadblocks to developing a scholarly identity and dental hygiene doctoral education

Two behaviour patterns prevalent among women who have succeeded in their careers which are potential roadblocks to developing a scholarly identity and dental hygiene doctoral education are the "impostor" phenomenon and the "queen bee" syndrome.15 The impostor phenomenon, prevalent among high-achieving women, was first described as the perception of oneself as having an "intellectual phoniness." 5,6 Although studies report that men also experience the phenomenon, the impostor phenomenon's characteristics have a more deleterious effect upon a woman's career. Women who experience it believe that, despite outstanding academic and professional accomplishments, they really are incompetent--and that anyone who believes otherwise has been fooled. Anxiety, self-doubt, inability to accept positive feedback, fear of failure, and guilt about success undermine their ability to function at their highest level. For example, a high achieving dental hygiene leader who suffers from the imposter phenomenon may not be able to find her voice to defend her support of dental hygiene doctoral education when confronted by skeptical questions from members of a more dominant group perceived as having greater prestige, power, and status.

To counteract the potential for the imposter phenomenon each one of us must realistically assess our traits and

celebrate our individual strengths and successes while forgiving our imperfections and mistakes. Being aware of and sensitive to the imposter phenomenon allows one to establish control and identity driven by inner strength, not fear, with an on-going desire to improve ourselves and to be of service to others.

The queen bee syndrome, first defined in 1973, describes a woman in a position of authority who treats subordinates more critically if they are female. The "queen bee" is one who has succeeded in her career, but refuses to help other women do the same.<sup>7</sup> This phenomenon has been documented by several studies.<sup>16</sup> The "queen bee" protects her status by developing behaviours that are rooted in self-centred motivation. Queen bee leaders often shun their dental hygiene affiliation in order to align themselves with what they perceive as a more powerful reference group, such as dentists. These talented but maladaptive dental hygiene leaders often have the opportunity to support dental hygiene goals, but frequently do not. For example, the queen bee who has risen to the level of a deanship or higher and who has considerable influence over academic decisions about the creation of innovative academic programs may sabotage a proposal for the establishment of a doctoral dental hygiene program. Instead of being supportive, the queen bee is a barrier to power and achievement for other women, especially if they are members of a subordinate group of which the queen bee originally was a member. Therefore, it is critical that we seek and only count on her support if we already have received the endorsement of someone else in the dominant culture who has more prestige than she.

Queen bee leadership often leads to divisiveness and competition among dental hygienists and cannot be counted on to foster united efforts to develop a scholarly identity, establish dental hygiene doctoral programs or to initiate any changes in the system that would benefit the dental hygiene community. Dental hygienists must engage in self-reflective processes and look beyond the role of the queen bee for other leadership styles that will complement not only the needs of the leader incumbent, but also those of the dental hygiene profession and its members and clients. Required leadership behaviours may be found in the concept of followership that is discussed below.

#### **Followership**

Taking action to adopt effective follower characteristics may be key to overcoming roadblocks to developing a scholarly identity. Followership theory<sup>17-24</sup> views leaders and followers as "two sides of one process, two parts of a whole."<sup>24</sup> It points out that "…performance challenges—not position—should determine when one should follow and when one should lead."<sup>21</sup> The term "followership" honours the crucial role that followers play in organizational life and recognizes that followers and leaders are dynamic roles that can be exchanged. Much of a leader's success depends on effective followers, and both roles deserve

equal weight. We should no longer equate leaders with supervisors and followers with subordinates.

#### Conclusion

Having a community of passionate dental hygiene scholars with their doctorate in dental hygiene who will ask and answer questions related to the discipline's whole while reaching across disciplines for assistance is essential for our discipline and profession to reach parity with other health professions and to address the oral health challenges of our nation and elsewhere.<sup>25</sup>

- Walsh M, Ortega E. Developing a scholarly identity and building a community of scholars. J Dent Hyg (Special Commemorative Issue). 2013:15–19.
- University of Pittsburgh. Doctor of Philosophy (PhD) Nursing [Internet] [cited 2013 Aug 7]. Available from: http://www. nursing.pitt.edu/academics/phd.jsp.
- American Physical Therapy Association. Physical Therapist (PT) Education Overview [Internet] [cited 2013 Sept 3]. Available from: http://www.apta.org/PTEducation/Overview/.
- American Academy of Audiology. AuD Facts [Internet] [cited 2013 Sept 3]. Available from: http://www.audiology.org/ education/students/Pages/audfacts.aspx.
- Clance PR, Imes SA. The impostor phenomenon in high achieving women: Dynamics and therapeutic intervention. *Psychol Psychother*. 1978;15(3):241–47.
- Clance PR, O'Toole MA: The impostor phenomenon: An internal barrier to empowerment and achievement. Women Ther. 1988;6(3):51–64.
- Halsey S. The queen bee syndrome. In Hardy ME, Conway M, eds. Role theory: Perspective for health professions. New York: Appleton-Century-Crofts; 1978.
- 8. Raffo D. Teaching followership in leadership education. *J Leadership Educ*. 2013;(12)1:262–73.
- Darby M, Walsh M. The dental hygiene profession. In *Dental hygiene theory and practice*. 4th ed. St. Louis, MO: Elsevier; 2014.
- 10. Walsh M. Theory development in dental hygiene. *Can J Dent Hyg.* 1991;25(1):12–18.
- 11. Johnson PM. Theory development in dental hygiene. *Can J Dent Hyg.* 1991;25(1):19–21.
- 12. American Dental Hygienists' Association (ADHA). Policy statement. Theory Development/Paradigm Concepts 6–93. Chicago: ADHA; 1993.
- American Dental Hygienists' Association (ADHA). Proceedings of the 68th Annual Session, House of Delegates, June 1992, Louisville, KY; 69th Annual Session, House of Delegates, June 1993, CO.

- 14. Meleis A. On the way to scholarship: From master's to doctorate. *J Prof Nurse*. 1992;8:328–34.
- Sutliff LS. Impostor phenomenon and queen bee syndrome: threats to success. Nurse Pract. 1998 Dec;23(12):68–71.
- Dobson R, Iredale W. Office queen bees hold back women's careers. The Sunday Times 2006 Dec 31. Available from: http:// www.timesonline.co.uk/tol/news/uk/article 1265356.ece.
- 17. Collinson D. Rethinking followership: A post-structuralist analysis of follower identities. *Leadership Q.* 2006;2:179–89.
- Baker SD. Followership: The theoretical foundation of a contemporary construct. *J Leadership Org Studies*. 2007;14(1):50–60.
- Hackman MZ, Johnson CE. Leadership: A communication perspective. 5th ed. Long Glove, IL: Waveland Press; 2009.
- 20. Kellerman B. Followership: How followers are creating change and changing leaders. Boston: Harvard Business Press; 2008.
- 21. Kelley RE. In praise of followers. *Harvard Business Rev.* 1988;66(6):142–48.
- 22. Rost JC. Leadership for the twenty-first century. Westport, CT: Greenwood Publishing; 1993.
- 23. Smith DK. The following part of leading. In F Hesselbein, M Goldsmith, R Beckhard, eds. *The leader of the future: New visions, strategies, and practices for the next era.* San Francisco: Jossey-Bass; 1997. pp. 199–207.
- 24. Chaleff I. *The courageous follower.* 3rd ed. San Francisco: Berrett-Koehler; 2009.
- US Department of Health and Human Services. Oral health in America: A report of the surgeon general. Rockville, MD: US Department of Health and Human Services, National Institute of Dental and Craniofacial Research, National Institutes of Health; 2000.

# Advancing the profession

JoAnn R Gurenlian, PhD, RDH

In his discussion of professionalization, Greenwood stated that one of the characteristics of a profession was a systematic body of theory, which required the application of the scientific method to the service situations encountered. He regarded the use of the scientific method as paramount to the development and sustenance of a profession, noting that growth of the profession would occur with a "perpetual readiness to discard any portion of the system, no matter how time-honored it may be, with a formulation demonstrated to be more valid." Given the nature of this research conference, the purpose of this paper is to address how to advance the dental hygiene profession through research.

In examining research needed in dental hygiene to advance the profession, it is important to consider oral health status from a global and national perspective. According to the World Health Organization (WHO),

- worldwide, 60% to 90% of school children and nearly 100% of adults have dental caries;
- severe periodontal disease is found in 15% to 20% of middle-aged (35–44 years) adults;
- about 30% of people ages 65 to 74 have no natural teeth;
- oral disease in children and adults is higher among poor and disadvantaged population groups;
- risk factors for oral diseases include an unhealthy diet, tobacco use, harmful alcohol use, poor oral hygiene, and social determinants.<sup>2</sup>

Further, the WHO states that most oral diseases require professional oral health care. However, because of limited availability or accessibility, the use of oral health services is markedly low among older people, people living in rural areas, and people with low income and education. To combat oral health diseases and inequalities, the WHO advocates for stimulating the development and implementation of community-based projects for oral health promotion and prevention of oral disease with a focus on disadvantaged and poor population groups; for a common risk factor approach to prevent oral and other chronic diseases; and for providing technical support to countries to strengthen their oral health systems and integrate oral health into public health.<sup>2</sup>

From a national perspective, the oral health status of people in the United States is remarkably poor, as illustrated in the following key bullet points.<sup>3-5</sup>

• Tooth decay is the most common chronic illness among school-age children.

- From 2007 to 2011, the percentage of persons ages 2 years and older who had a dental visit in the past 12 months decreased by approximately 6%.
- Approximately 23% of children ages 2 to 11 years have at least one primary tooth with untreated decay.
- In 2010, 22% of low-income adults had gone 5 years or more without a dental visit or had never had a visit.
- Nearly half (44%) of all Medicare beneficiaries report no dental visit in the past year, and 22% report they have not seen a dental provider in the last 5 years.

Solutions to address the oral health conditions of the public should be considered as one component of advancing the profession. Proposed solutions include using professionally applied fluoride gel and varnish treatments; placing dental sealants on permanent molars; providing early identification of those at high risk for oral disease and delivery of effective interventions; providing access to a dental home by the time a child is 1 year old; addressing oral health literacy; implementing and evaluating activities that have an impact on health behaviour; facilitating collaboration between state public health and medical assistance departments and other groups to deliver preventive oral health care; and increasing the number of community health centres with an oral health component.<sup>3,4</sup>

Another avenue for advancing the profession is to consider the research agendas of key groups and how these agendas might influence the research agenda of the discipline of dental hygiene. Three research agendas reviewed included the WHO Global Oral Health Programme, the International Association of Dental Research–Global Oral Health Inequalities Research Agenda (IADR–GOHIRA®), and the Patient–Centered Outcomes Research Institute (PCORI).

The WHO Global Oral Health Programme focuses on multiple aspects of oral health research. Examples of topics within this agenda include the following.

- modifiable common risk factors to oral health and chronic disease, particularly the role of diet, nutrition, and tobacco
- oral health-general health interrelationships
- inequality in oral health and disease and the impact of sociobehavioural risk factors

Professor and Graduate Dental Hygiene Program Director, Idaho State University, Pocatello, Idaho, USA

<sup>© 2014</sup> American Dental Hygienists' Association & The Canadian Dental Hygienists Association

Table 1. Research agenda of the Patient-Centered Outcomes Research Institute<sup>8</sup>

Topic	Agenda
Assessment of prevention, diagnosis, and treatment options	Comparing the effectiveness of safety of alternative prevention, diagnosis, and treatment options to see which ones work best for different people with a particular health problem.
Improving health care systems	Comparing health system-level approaches to improving access, supporting patient self-care, innovative use of health information technology, coordinating care for complex conditions, and deploying workforce effectively.
Communication and dissemination research	Comparing approaches to providing comparative effectiveness research information, empowering people to ask for and use the information, and supporting shared decision making between patients and their providers
Addressing disparities	Identifying potential differences in prevention, diagnosis, or treatment effectiveness, or preferred clinical outcomes across patient populations and the healthcare required to achieve best outcomes in each population
Accelerating patient-centred outcomes research and methodological research	Improving the nation's capacity to conduct patient-centred outcomes research by building data infrastructure, improving analytic methods, and training researchers, patients, and other stakeholders to participate in this research.

- evidence in oral health care: clinical care and public health practice
- translation of knowledge into clinical and public health practice and operational research on effectiveness of alternative community oral health programmes.<sup>6</sup>

The IADR-GOHIRA® identified 10 major areas of research. A sample of their research agenda follows.<sup>7</sup>

- Develop and implement, in partnership with cognate evidence-based medical and dental organizations, a knowledge base that uses a standard set of reporting criteria and includes a registry of implementation trials.
- Emphasize the importance of multidisciplinary and translational research, seeking input from a range of social scientists and health professionals.
- Develop disease prevention strategies based on broad social and environmental determinants of health, adopting upstream rather than downstream strategies.
- Develop community-based regional- and countrylevel systems for oral health promotion and health care, recognizing previous experience and resource implications, and, where appropriate, emphasizing whole and at-risk populations.

The Patient-Centered Outcome Research Institute promotes 5 main areas as their research agenda. These areas are assessment of prevention, diagnosis, and treatment options; improving health care systems; communication and dissemination of research; addressing disparities; and accelerating patient-centred outcomes research and

methodological research.<sup>8</sup> These categories are further defined in Table 1.

To advance the dental hygiene profession, it is recommended that a new global dental hygiene research agenda be formulated based on the oral health status of the public, proposed solutions to the oral health crisis in the nation and the world, and other targeted research agendas. Specifically, it is recommended that this new dental hygiene research agenda be streamlined and focused on improving the health of the public. Research should target the most vulnerable populations, address risk-based health promotion and disease prevention strategies (such as caries, tobacco cessation, obesity, and human papillomavirus infection) and health literacy, and test new workforce models. Given the limited number of dental hygiene researchers and funding options available, this research agenda should promote a coordinated, collaborative effort creating teams of national and international dental hygiene researchers that can share resources and broaden data collection using systematic metrics so that findings are robust and meaningful. Further, this coordination of dental hygiene researchers should focus on increasing partnerships among interprofessional groups, agencies, and policy makers to promote and sustain research initiatives.

Advancing the profession of dental hygiene requires new initiatives and ways of thinking that are focused on key areas that can be effectively researched with the resources available. In doing so, the profession may grow while simultaneously discovering methods that significantly improve the health of the public.

- Greenwood E. The elements of professionalization. In Vollmer HE, Mills DL. Professionalization. New Jersey: Prentice Hall; 1966. p. 12.
- World Health Organization. Oral Health Fact Sheet No.318. Available from: http://www.who.int/mediacentre/factsheets/ fs318/en.
- US Department of Health and Human Services Office of Disease Prevention and Health Promotion. Healthy people 2020. Leading health indicators: Oral health. Available from: www. healthypeople.gov.
- Griffin SO, Barker LK, Wei L, Li C-H, Albuquerque MS, Gooch BF. Use of dental care and effective preventive services in preventing tooth decay among US children and adolescents-Medical expenditure panel survey, United States, 2003-2009 and National Health and Nutrition Examination Survey, United States, 2005-2010. MMWR. 2014 Sept 12;[Suppl] 63(2):54-60.

- Kaiser Commission on Key Facts. Oral health in the US: Key facts. Available from: http://kaiserfamilyfoundation.files.wordpress. com/2013/01/8324.pdf
- Petersen PE. Priorities for research for oral health in the 21st century—The approach of the WHO Global Oral Health Programme. Community Dent Health. 2005;22:71-74.
- Sgan-Cohen HD, Evans RW, Whelton H, Villena RS, MacDougall M, Williams DM. IADR Global Oral Health Inequalities Research Agenda (IADR-GOHIRA®): A call to action. J Dent Res. 2013;92(3):209-11.
- Patient-Centered Outcomes Research Institute. National priorities and research agenda. Available from: http://www.pcori. org/content/national-priorities-and-research-agenda.

# Interrupting the disease of tobacco addiction

Charl Els, MBChB, FCPsych, MMedPsych, ABAM, MROCC

"The enjoyment of the highest attainable standard of health is one of the fundamental rights of every human being."

-The Constitution of the World Health Organization

Tobacco is the only legal consumer product that kills at least 1 out of 2 of its regular users when used as intended by the manufacturer. There are approximately 1.1 billion smokers worldwide, and it is predicted that the use of tobacco could kill 1 billion people during the 21st century. Cigarettes contain tobacco, and tobacco contains nicotine, delivered rapidly to the brain when smoking tobacco. Nicotine is a single psychoactive substance that affects the brain and the central nervous system, among others. The disease of tobacco addiction (nicotine dependence, tobacco use disorder) is recognized as a chronic disease by most authorities including the United States Department of Health and Human Services (USDHHS), Health Canada, many countries' medical associations, and the World Health Organization; it is identified as such in major disease classification systems.<sup>2,3</sup> However, not every person who uses tobacco is addicted to nicotine.

### Addiction is a pediatric disease

Tobacco addiction is a treatable disease and not simply a lifestyle choice. Addiction is a primary, chronic, neurobiological disease with genetic, psychosocial, and environmental factors influencing its development and manifestations. It is characterized by behaviours that include one or more of the following: impaired control over drug use, compulsive use, continued use despite harm, and craving.3 This condition is typically induced by repeated exposure to nicotine from tobacco, producing changes in the brain's motivational system as a consequence of which a reward-seeking behaviour has become out of control.<sup>4,5</sup> Decision making and behaviour are subsequently influenced by the underlying pathophysiological changes in the brain. Ninety per cent of the population will try tobacco at least once in their lifetime, and about 90% of persons who become addicted will do so before the age of 18.

## Global approaches to tobacco control

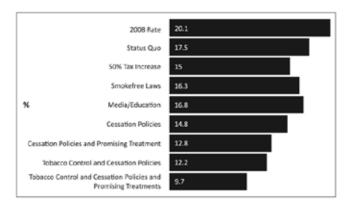
Although much progress has been made in many countries, our current country-specific prevalence rates cannot be seen as the endpoint for success. Increasing adult cessation is considered a major determinant for reducing smoking-related death and disease over the next few decades. The first international public health treaty—the Framework Convention on Tobacco Control (FCTC)7—

represents a milestone for public health. Article 14 of the FCTC addresses cessation. In its MPOWER initiative, the WHO describes the 6 key policy strategies that have been demonstrated to denormalize and reduce tobacco use<sup>1</sup>:

- M: Monitor tobacco use and prevention policies
- P: Protect people from tobacco smoke
- O: Offer help to quit tobacco use
- W: Warn about the dangers of tobacco
- E: Enforce bans on tobacco advertising, promotion and sponsorship
- R: Raise taxes on tobacco

Simulation models examine the overall effect of tobacco control policies and other interventions on estimated population quit rates (Figure 1).8 Figure 2 demonstrates some of the lost opportunities for cessation interventions on primary care for different disciplines.

Figure 1. Projected effect of tobacco control policies and other interventions on smoking prevalence, 2008–2020

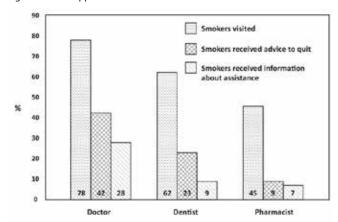


Despite the devastating health effects and the associated costs to society, and the availability of safe and effective measures to treat tobacco addiction, tobacco control's impact appears to have plateaued. There are numerous plausible explanations for this, including lost opportunities for safe and effective interventions by health professionals. The reality is that, despite the proven beneficial impact of remedying the tobacco epidemic, treatment of tobacco use and addiction continue to be vastly neglected.<sup>9</sup>

Associate Clinical Professor, Department of Psychiatry, University of Alberta, Edmonton, Alberta, Canada

<sup>© 2014</sup> American Dental Hygienists' Association & The Canadian Dental Hygienists Association

Figure 2. Lost opportunities for tobacco cessation interventions<sup>10</sup>



# Treatment approaches

There is a robust body of evidence guiding effective tobacco cessation, and there exists a wide array of internationally recognized guidelines and opportunities for intervention with tobacco use and addiction. The US Public Health Service-sponsored Clinical Practice Guideline update identifies the "5-A" model for treating tobacco use and dependence. This model includes asking about tobacco use with every patient at every visit, advising tobacco users to quit, assessing willingness to make a quit attempt, assisting those willing to attempt quitting by offering counselling and medication, motivating future quit attempts in those unwilling, and arranging for follow-up contacts.

# USDHHS guideline: Key recommendations for tobacco use and dependence<sup>9</sup>

The overarching goals of these recommendations are that clinicians strongly recommend the use of effective tobacco dependence counselling and medication treatments to their patients who use tobacco, and that health systems, insurers, and purchasers assist clinicians in making such effective treatments available.

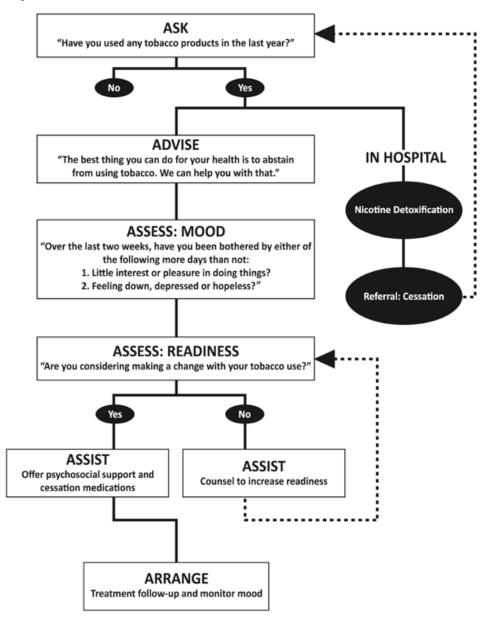
- Tobacco dependence is a chronic disease that often requires repeated intervention and multiple attempts to quit. Effective treatments exist, however, that can significantly increase rates of long-term abstinence.
- 2. It is essential that clinicians and health care delivery systems consistently identify and document tobacco use status and treat every tobacco user seen in a health care setting.
- 3. Tobacco dependence treatments are effective across a broad range of populations. Clinicians should encourage every patient willing to make a quit attempt to use the counselling treatments and medications recommended in the guideline.
- 4. Brief tobacco dependence treatment is effective. Clinicians should offer every patient who uses tobacco at least the brief treatments shown to be effective in the guideline.

- 5. Individual, group, and telephone counselling are effective, and their effectiveness increases with treatment intensity. Two components of counselling are especially effective, and clinicians should use these when counselling patients making a quit attempt:
  - a. practical counselling (problem-solving/ skills training)
  - b. social support delivered as a part of treatment
- 6. Numerous effective medications are available for tobacco dependence, and clinicians should encourage their use by all patients attempting to quit smoking—except when medically contraindicated or with specific populations for which there is insufficient evidence of effectiveness (i.e., pregnant women, smokeless tobacco users, light smokers, and adolescents). Seven first-line medications (5 nicotine and 2 non-nicotine) reliably increase long-term smoking abstinence rates:
  - a. bupropion (Sustained Release [SR])
  - b. nicotine gum
  - c. nicotine inhaler
  - d. nicotine lozenge
  - e. nicotine spray
  - f. nicotine patch
  - g. varenicline

Clinicians should consider the use of certain combinations of medications identified as effective in the guideline.

- 7. Counselling and medication are effective when used by themselves for treating tobacco dependence. The combination of counselling and medication, however, is more effective than either alone. Thus, clinicians should encourage all individuals making a quit attempt to use both counselling and medication.
- 8. Telephone quitline counselling is effective with diverse populations and has broad reach. Therefore, both clinicians and health care delivery systems should ensure patient access to quitlines and promote quitline use.
- 9. If a tobacco user currently is unwilling to make a quit attempt, clinicians should use the motivational treatments shown in the guideline to be effective in increasing future quit attempts.
- 10. Tobacco dependence treatments are both clinically effective and highly cost-effective relative to interventions for other clinical disorders. Providing coverage for these treatments increases quit rates. Insurers and purchasers should ensure that all insurance plans include the counselling and medication identified as effective in the guideline as covered benefits.

Figure 3. Safety sensitive algorithm<sup>11</sup>



Consistent with FCTC Article 14,7 Canada released its first federally funded set of clinical practice guidelines through the Canadian Action Network for the Advancement, Dissemination and Adoption of Practice-informed Tobacco Treatment (CAN-ADAPTT). Given the high level of cooccurrence of mood symptoms in persons who use tobacco and/or stop its use, the basic algorithm included in CAN-ADAPTT allows integrated and brief screening of mood in the treatment of tobacco use and addiction (Figure 3).

Among those who currently smoke tobacco, approximately 70% would like to stop and about half of these will try to quit at least once this year. <sup>10</sup> The use of short-term, acute care models to manage chronic, non-communicable diseases is theoretically inconsistent. Hypertension, hypercholesterolemia, obesity, diabetes,

depression, chronic obstructive lung diseases, and addiction are some diseases that often require repeated interventions. Following a short-term approach for tobacco-addicted individuals is equally illogical and compromises the chances of long-term cessation success. Evidence-based smoking cessation is both safe and effective and appears to be one of the most robust and clinically meaningful interventions that health care professionals could offer.

### **Conclusions**

Tobacco use remains the leading preventable cause of death and disease worldwide and, having taken into consideration impressive progress over decades, existing smoking rates (as an endpoint) cannot be regarded as a success. Yet the problem of tobacco does not have to be an intractable one. It has been estimated that some of the greatest declines in smoking-related death over the next few decades will come from increasing adult cessation. Tobacco (nicotine) addiction is a chronic disease amenable to treatment. Health professionals are ideally placed to make a substantial difference, utilizing clinical practice

guidelines.<sup>12</sup> Despite the highly significant health threat of tobacco, the existence of robust interventions, and the desire of most individuals to quit, opportunities continue to be neglected. Evidence tells a vivid and chilling story of the dire and urgent need to support cessation.<sup>12</sup>

- World Health Organization. WHO report on the global tobacco epidemic, 2008: The MPOWER package. Geneva: Author; 2008.
- American Psychiatric Association. Diagnostic and statistical manual of mental disorders, text revision. 4th ed. Washington DC: Author: 2000.
- World Health Organization. ICD-10: International statistical classification of diseases and related health problems. 10th rev. Geneva: Author; 2007.
- 4. West R. Theory of addiction. Alcohol Alcohol. 2006;42(2):161-3.
- 5. Heather N. A conceptual framework for explaining drug addiction. *J Psychopharmacol*.1998; 12:3–7.
- McLellan A, Lewis D, O'Brien C, Kleber H. Drug dependence, a chronic medical illness: Implications for treatment, insurance, and outcomes evaluation. *JAMA*. 2007;284:1689–95.
- World Health Organization. Framework Convention on Tobacco Control [website] [accessed 2014 Aug 21]. Available from: http://www.who.int/fctc/en/
- Levy DT, Mabry PL, Graham AL, et al. Reaching healthy people 2010 by 2013—A SimSmoke simulation. Am J Prev Med. 2010;38:S373–81.

- US Department of Health and Human Services. The health consequences of smoking: A report of the surgeon general. Atlanta: US Department of Health and Human Services, Centers for Disease Control and Prevention, National Center for Chronic Disease Prevention and Health Promotion, Office on Smoking and Health; 2004 [accessed 2014 Aug 21]. Available from: http://www.cdc.gov/tobacco/data\_statistics/sgr/2004/complete\_ report/index.htm.
- Leatherdale S, Shields M. Smoking cessation: Intentions, attempts and techniques. Statistics Canada: Health Reports. Catalogue no. 82-003-XPE. Ottawa: Statistics Canada; 2009.
- CAN-ADAPTT. Canadian smoking cessation clinical practice guideline. Toronto: Canadian Action Network for the Advancement, Dissemination and Adoption of Practiceinformed Tobacco Treatment, Centre for Addiction and Mental Health; 2011 [accessed 2014 Aug 21]. Available from: https:// www.nicotinedependenceclinic.com/English/CANADAPTT/ Pages/Home.aspx.
- Els C, Kunyk D, Selby P. *Disease interrupted*. 2nd Print. Ste-Foy, QC: Laval University Press; 2014 [accessed 2014 Aug 21]. Available from: http://www.pulaval.com/produit/disease-interrupted-tobacco-reduction-and-cessation

# The oral microbiome and cancer

A Ross Kerr, DDS, MSD

The human microbiome is defined as the collective genomes of the microbes (composed of bacteria, bacteriophages, fungi, protozoa, and viruses) that live inside and on the human body. There are approximately 10 microbes and 100 microbial genes for each human cell and gene, respectively. Collectively the human genome and microbiome is known as the metagenome. The oral microflora comprises a number of specific ecological surface niches (biofilms) that evolve from birth through to death: initially as populations adherent to mucosal surfaces passed on from maternal flora, to tooth-adherent populations following eruption of the dentitions, and with changes in both supra and subgingival niches (i.e., dental plaque/biofilm). In disease states, there is a shift in the equilibrium away from the dynamic synergistic interplay of these healthy oral microbial populations towards a narrower diversity of healthy populations in antagonistic interplay with pathologic populations, and coupled with variable inflammatory host immune responses. The structure and function of the oral microflora (and associated microbiome) have been investigated in numerous oral diseases caused by bacteria, fungi, and viruses (e.g., periodontal diseases) and the systemic diseases linked to chronic infections (e.g., diabetes mellitus, cardiovascular disease, and cancer). The purpose of this paper is to provide an updated understanding of the oral microbiome in health and disease, with a particular emphasis on its relationship to cancer, not only oral and pharyngeal cancers, but also other cancer sites.

Our understanding of the microbiome has been limited by our inability to detect important microbial populations using culture-based methods. Advances in high-throughput genome sequencing led the National Institutes of Health (NIH) to launch the Human Microbiome Project (HMP) as an extension of the Human Genome Project (see http:// commonfund.nih.gov/hmp), catalyzing multiple studies to explore the diversity of the microbiome across different body habitats in both health and disease states. An initial landmark study explored the human bacteriome in health by sampling multiple habitats (i.e., oral, gut, urogenital, and skin sites) over 2 time points in a cohort of more than 240 "healthy" adults.1,2 An analysis of bacterial diversity was performed using complex methodology including 16S ribosomal RNA gene profiling and shotgun metagenomic sequencing.3 In general, the results showed that there is considerable intra and interpersonal variation in the composition of the microbiome, yet despite such complexity, sophisticated data analysis incorporating demographics (e.g., gender, education levels), lifestyle factors (e.g., diet), and environmental exposures (e.g., breast feeding) has allowed a distillation into distinct groups or communities within habitats that share similar signatures. Further investigation is needed to establish if these communities predict risk of disease.<sup>4</sup>

In general, the oral microbiome is diverse, and oral wash samples (surrogates for the oral flora) from 20 healthy subjects analysed using high-throughput methods revealed the presence of 5 major phyla (Firmicutes, Proteobacteria, Bacteroidetes, Actinobacteria, and Fusobacteria) and that Streptococcus, Veillonella, Leptotrichia, Prevotella, and Haemophilus genera were the most abundant.5 In an effort to discern differences across the different oral niches, a landmark HMP study explored the microbiome of samples collected from 9 distinct oral/pharyngeal sites: saliva, supragingival plaque, subgingival plaque, keratinized gingiva, buccal mucosa, tongue dorsum, hard palate, palatine tonsils, and posterior pharyngeal wall. Similar phyla were represented in these samples, and statistical analysis allowed a distillation into 3 distinct community groups:

- Group 1 (buccal mucosa, keratinized gingiva, and hard palate) demonstrated a predominance of organisms from the phylum Firmicutes (with a very high proportion [approximately 50%] from the genus Streptococcus) followed in relative abundance by the phyla Proteobacteria, Bacteroidetes, and either Actinobacteria or Fusobacteria;
- Group 2 (saliva, tongue, tonsils, and posterior pharyngeal wall) demonstrated a decreased relative abundance of Firmicutes compared to Group 1 replaced by increased levels of 4 phyla: Bacteroidetes, Fusobacteria, Actinobacteria, and the candidate phylum TM7, and with a predominance of Streptococcus (approximately 20%), followed by approximately equal abundance of the genera Veillonella, Prevotella, Neisseria, Fusobacterium, Actinomyces and Leptotrichia;
- *Group 3* (the sub and supragingival plaque biofilm) showed the greatest bacterial diversity and had a further decrease in Firmicutes compared to Groups 1 and 2, with a marked increase in the relative

Clinical Professor, Department of Oral & Maxillofacial Pathology, Radiology & Medicine, New York University College of Dentistry, New York, New York, USA

<sup>© 2014</sup> American Dental Hygienists' Association & The Canadian Dental Hygienists Association

abundance of Actinobacteria and with a similar profile of genera as Group 2 plus *Corynebacterium*, *Capnocytophaga*, *Rothia*, and *Porphyromonas*.<sup>6</sup>

Further analysis of these groups revealed that a low but non-zero abundance of known bacterial pathogens in the oral cavity habitat were also consistently detected in these healthy subjects, namely *Treponema*, *Aggregatibacter*, *Porphyromonas*, and *Tannerella* species. In addition, comparison of the supragingival and subgingival subsites epitomized niche specialization and confirmed the physiological distinctions known between these two sites: with facultative anaerobic and obligate anaerobic genera populating the supragingival and subgingival sites, respectively.

Despite the focus on the oral bacteriome, the diversity of both the oral mycobiome and virome, and their interplay with bacterial communities have been explored. In a study of 20 healthy individuals sampled by an oral rinse at baseline, 85 genera and 101 fungal species were detected. Candida species were the most frequently obtained genera, isolated from 75% of all study participants, followed by Cladosporium (65%), Aureobasidium, Saccharomycetales (50% for both), Aspergillus (35%), Fusarium (30%), and Cryptococcus (20%), suggesting that fungi play an important role not only in disease states but also in the healthy microbiome. The oral virome is mainly comprised of "commensal" bacteriophages mirroring the diversity of the oral bacteriome rather than pathogenic eukaryotic viruses.8 Bacteriophages are involved in the exchange of genetic material and hence provide another intricate layer of complexity to the microbiome. Human papillomavirus communities across various habitats in healthy patients have also recently been described.9

In terms of the functional attributes of the oral microbiome in health, little is currently understood and more studies are needed to identify the significance of the communities (i.e., the metaproteome or metametabalome). Techniques such as shotgun metagenomic sequencing data provide some insight into the metabolic pathways and, as an example, bacterial small sugar transporters were shown to be of particular abundance in the oral cavity sites.

There is a large literature exploring the oral microbiome in various disease states but a discussion of this literature is beyond the scope of this paper. In terms of cancer, however, it was the discovery of the association of *Helicobacter pylori* infection with gastric adenocarcinoma that spawned an exploration for other cancer-infectious disease associations. Epidemiologic studies have long reported an alleged association of periodontal diseases and tooth loss with cancer, and there are data to support an association with oral, esophageal, gastric, and pancreatic cancer, even after controlling for confounding factors such as tobacco use. <sup>10,11</sup> More recently, the principal periodontal pathogen *Porphyromonas gingivalis* has been identified as a biomarker for orodigestive tract cancer death (colorectal

and possibly pancreatic cancer).<sup>12</sup> Recent microbiome studies lend support for the association of upper digestive tract flora with gastric and esophageal cancers.<sup>13</sup> There is also some evidence to support associations between both oral fungal and viral organisms and cancer. As an example, human papillomavirus 16 (HPV-16) infection is an established cause for the majority of oropharyngeal squamous cell carcinomas.<sup>14</sup>

The mechanisms by which oral bacterial flora might cause carcinogenesis are hypothetical, particularly for sites distant to the oral cavity, and may include local activation of carcinogens by oral microbes (e.g., conversion of ethanol to acetaldehyde)<sup>15</sup> or release of pro-inflammatory mediators that can dysregulate cellular cycling, disrupt signaling mechanisms, and act as tumour promoters.<sup>16</sup>

Early studies using culture-dependent assays concluded that oral squamous cell carcinomas (compared to normal tissues with the same patient) have a significantly increased abundance of both aerobic and anaerobic bacteria, with increases in Veillonella, Fusobacterium, Prevotella, Porphyromonas, Actinomyces and Clostridium (anaerobes), and Haemophilus, Enterobacteriaceae and Streptococcus species (aerobes). In addition, approximately 30% of cancers were shown to harbour Candida albicans, but not at control sites.<sup>17</sup> The oral microbiome in oral squamous cell carcinomas has been recently studied using cultureindependent assays. In one pilot study, the microbiome in a series of 10 oral tongue/floor of mouth cancers was compared to that of normal tissue in the same patients using a 16S rRNA assay coupled with denaturing gradient gel electrophoresis (DGGE). Streptococcus intermedius was present in 70% of both cancer and normal tissues. Streptococcus sp. oral taxon 058, Peptostreptococcus stomatis, Streptococcus salivarius, Streptococcus gordonii, Gemella haemolysans, Gemella morbillorum, Johnsonella ignava and Streptococcus parasanguinis were highly associated with the cancers, and Granulicatella adiacens was prevalent the normal tissue.<sup>18</sup> Recently, a cohort of oral cancers and premalignant oral lesions matched with normal contralateral tissue sites from the same patient were profiled by sequencing 16S rDNA hypervariable region amplicons. In cancer samples, the abundance of the phyla Firmicutes (especially Streptococcus) and Actinobacteria (especially Rothia) were significantly decreased relative to contralateral normal samples. Significant decreases in abundance of these phyla were observed for pre-cancers, but not when comparing samples from contralateral sites (tongue and floor of mouth) from healthy individuals. 19

In summary, technological advances have provided insights into the structure of the oral microbiome in health and, to a lesser extent, in disease. Further research is needed to explore the functional implications of the oral microbiome for diagnosis and risk assessment of disease (i.e., cancer) or possibly therapeutic strategies to restore the health of the oral ecosystem.

- Huttenhower C, Gevers D, et al. (The Human Microbiome Project Consortium). Structure, function and diversity of the healthy human microbiome. *Nature*. 2012;486(7402):207–14.
- Methe BA, Nelson KE, et al. (The Human Microbiome Project Consortium). A framework for human microbiome research. Nature. 2012;486(7402):215–21.
- Li K, Bihan M, Yooseph S, Methe BA. Analyses of the microbial diversity across the human microbiome. *PLoS One*. 2012;7(6):e32118.
- Ding T, Schloss PD. Dynamics and associations of microbial community types across the human body. *Nature*. 2014;509(7500):357–60.
- Ahn J, Yang L, Paster BJ, et al. Oral microbiome profiles: 16S rRNA pyrosequencing and microarray assay comparison. PLoS One. 2011:6(7):e22788.
- Segata N, Haake SK, Mannon P, et al. Composition of the adult digestive tract bacterial microbiome based on seven mouth surfaces, tonsils, throat and stool samples. Genome Biol. 2012;13(6):R42.
- Ghannoum MA, Jurevic RJ, Mukherjee PK, et al. Characterization of the oral fungal microbiome (mycobiome) in healthy individuals. PLoS Pathog. 2010;6(1):e1000713.
- 8. Abeles SR, Pride DT. Molecular bases and role of viruses in the human microbiome. *J Mol Biol*. 2014. Forthcoming.
- Ma Y, Madupu R, Karaoz U, et al. Human papillomavirus community in healthy persons, defined by metagenomics analysis of human microbiome project shotgun sequencing data sets. J Virol. 2014;88(9):4786–97.

- Meyer MS, Joshipura K, Giovannucci E, Michaud DS. A review of the relationship between tooth loss, periodontal disease, and cancer. Cancer Causes Control. 2008;19(9):895–907.
- Fitzpatrick SG, Katz J. The association between periodontal disease and cancer: A review of the literature. J Dent. 2010;38(2):83–95.
- Ahn J, Segers S, Hayes RB. Periodontal disease, Porphyromonas gingivalis serum antibody levels and orodigestive cancer mortality. Carcinogenesis. 2012;33(5):1055–8.
- 13. Yu G, Gail MH, Shi J, et al. Association between upper digestive tract microbiota and cancer-predisposing states in the esophagus and stomach. *Cancer Epidemiol Biomarkers Prev.* 2014;23(5):735–41.
- D'Souza G, Kreimer AR, Viscidi R, et al. Case-control study of human papillomavirus and oropharyngeal cancer. N Engl J Med. 2007;356(19):1944–56.
- 15. Meurman JH, Uittamo J. Oral micro-organisms in the etiology of cancer. *Acta Odontol Scand*. 2008;66(6):321–6.
- Meurman JH. Oral microbiota and cancer. J Oral Microbiol. 2010;2.
- Nagy KN, Sonkodi I, Szoke I, Nagy E, Newman HN. The microflora associated with human oral carcinomas. *Oral Oncol.* 1998;34(4):304–8.
- Pushalkar S, Ji X, Li Y, et al. Comparison of oral microbiota in tumor and non-tumor tissues of patients with oral squamous cell carcinoma. BMC Microbiol. 2012;12:144.
- Schmidt BL, Kuczynski J, Bhattacharya A, et al. Changes in abundance of oral microbiota associated with oral cancer. *PLoS One*. 2014;9(6):e98741.

# Creating a risk-based model for dental benefit design

Shannon E Mills, DDS

For generations, Americans have been exhorted to "see your dentist twice a year." This cultural axiom is deeply embedded in the minds of the American psyche. Although the earliest origin is in dispute, this advice was featured in toothpaste advertising in the 1950s and was later adopted by both the dental profession and the dental benefits industry. The influence that this cultural meme continues to exert on the dental profession, the dental benefits industry, and the public is profound. Despite advancements in understanding the pathophysiology, epidemiology, and systemic implications of oral disease, 1,2 standard dental benefit designs help to perpetuate the archetype of the biannual dental visit, during which many patients receive the same preventive services at the precise frequencies allowed by their dental plan.

Both dental insurers and clinicians benefit from the simplicity of this approach. Patients and dentists tend to "follow the benefits" spelled out in the plan design. Claims submission and processing are simplified when most beneficiaries have the same benefits, helping to control the costs for administration. When the risk for oral disease is not considered, the result can be a trade-off between administrative efficiency and effectiveness in improving oral health care outcomes. The "standard" benefit can encourage overtreatment for the healthiest individuals and discourage recommended treatment for those at greater risk.

Strategies for disease prevention and management have been developed based on the concept of individual risk assessment.3-6 Risk assessment tools use standardized questions to identify factors such as medical history, caries and restoration history, diet, oral hygiene practices, family history, and clinical information such as pocket depth, clinical attachment loss, bleeding, and tooth loss, that influence the likelihood that a person will develop the target condition. The information is weighted based on an estimated value that these factors have as determinants of future disease, which is then converted to a numerical score or descriptive ranking (e.g., low, moderate or high risk). Most risk assessment tools use paper checklists that guide the user to determine the patient's risk for oral disease and assist oral health care providers in developing prevention-based treatment plans.

Electronic risk assessment technologies have advantages over paper forms including more accurate data entry, automated calculation of scores, customized reports based on each individual's risk factors, and secure transmission to third-party payers. Electronic risk assessment reports

can also be stored for later review by the dentist to create a chronological record of an individual's oral health status. Risk assessment data can be used to create population health reports for employer groups which can reveal whether or not treatment being provided for patients matches a population's oral health risk profile.

The growing evidence of relationships between oral and overall health and evidence that improving oral health can help employers to lower medical claims expenses has encouraged many dental benefit companies to provide additional preventive services, such as prophylaxis and periodontal maintenance for members with medical conditions including diabetes, heart disease, and pregnancy. However, providing these services on the basis of a medical diagnosis may miss the chance for primary prevention of dental caries and periodontal disease. Patients should not have to wait until they get sick before they receive benefits for the oral preventive care they need to stay healthy.

Stand-alone dental benefit carriers face a common dilemma: how can they provide wellness programs for purchasers and their insured members that would match the promises made by competing multiline carriers to reduce medical costs without access to medical claims data and diagnostic coding? Northeast Delta Dental's choice was to create an oral health and wellness program focused on primary prevention of caries and periodontal disease as opposed to medical diagnoses. We believe that the use of predictive risk assessment for oral disease to authorize guideline-based preventive benefits could encourage the delivery of care matched to individual needs, and actively engage patients and providers to change behaviours and adopt clinical best practices to improve health outcomes.

We developed a set of "enhanced" preventive dental benefits which were mapped as closely as possible to the preventive best practice guidelines from the American Dental Association? and the American Academy of Pediatric Dentistry. for dental caries; and from the American Academy of Periodontology for periodontitis. Eligible patients who have been assessed by their dentist using a standardized electronic risk assessment tool and found to be at moderate to high risk for caries or periodontal disease are pre-authorized for preventive benefits including topical fluoride treatment and sealants without age limitation, up to 4 prophylaxis and periodontal maintenance visits per year, and oral health counselling. Northeast Delta Dental chose a commercially available clinical risk assessment software platform that provides fully automated risk

<sup>© 2014</sup> American Dental Hygienists' Association & The Canadian Dental Hygienists Association

assessments for caries, periodontal disease, and oral cancer for this purpose.<sup>10</sup>

When data are entered by the patient or the dental office, the data are uploaded to the risk assessment software company's Health Insurance Portability and Accountability Act (HIPAA)-compliant database where the patient's risk and disease severity scores are calculated. Risk profile reports are automatically sent securely to the patient or dental office. The data are also downloaded to a proprietary data integration hub jointly developed by Northeast Delta Dental and the risk assessment software vendor. The data integration hub securely aggregates both self-assessed and clinically generated risk assessment data and can automatically authorize guideline-based enhanced benefits in the dental insurance company claims processing system. To be eligible for enhanced benefits, qualifying members also use the data hub to register for an oral health and wellness score which allows us to engage members to optimize self-management for their oral health.

Employers can also use an online oral health self-assessment tool to gain insights into the population health of their employees and their families by aggregating the risk and disease data into the data hub to create a population oral health report that estimates the prevalence of caries, periodontal disease, and oral cancer risk among the insured population, as well as the number of smokers and persons in the population with chronic disease who also have greater risk for periodontal disease. When dental claims data and population health risk profiles are compared, areas where the treatment being provided does not match a population's oral health risk profile can be determined. These "gaps to fill"

can help focus efforts to improve patient self-management and the utilization of preventive benefits by dentists through outreach and engagement.

To gain the most from their dental benefits and achieve optimal oral health, members must be engaged and empowered with personalized, objective, and actionable information and resources. The oral health risk assessment data hub also provides a communication module that uses patient-provided data to send individualized, HIPAA-compliant text and email messaging to engage individual members based on their unique oral health and personal profile.

#### Conclusion

Northeast Delta Dental has developed a comprehensive oral health and wellness program for employer groups based on an understanding that "one size does not fit all" when it comes to dental benefits. The program provides evidence-based preventive dental benefits matched to each patient's individual needs in order to improve oral health care outcomes for individuals and populations. The program provides employers with an objective analysis of the oral health status of their covered populations, and recommends strategies to close gaps that may exist between the preventive oral health care their employees are receiving and best practices for oral prevention. The program engages and empowers patients to take steps to achieve their personal best oral and overall health, and encourages dentists to use evidence-based preventive benefits matched to the needs of their patients to deliver evidence-based oral preventive care.

- Borgnakke WS, Ylostalo PV, Taylor GW, Genco RJ. Effect of periodontal disease on diabetes: Systematic review of epidemiologic observational evidence. J Clin Periodontol. 2013;40 Suppl 14:S135–52.
- Genco RJ, Borgnakke WS. Risk factors for periodontal disease. Periodontol. 2000. 2013;62(1):59–94.
- Bader JD, Perrin NA, Maupome G, Rush WA, Rindal BD. Exploring the contributions of components of caries risk assessment guidelines. Community Dent Oral Epidemiol. 2008;36(4):357–62.
- Domejean S, White JM, Featherstone JD. Validation of the CDA CAMBRA caries risk assessment—A six-year retrospective study. J Calif Dent Assoc. 2011;39(10):709–15.
- Fontana M, Young DA, Wolff MS. Evidence-based caries, risk assessment, and treatment. Dent Clin North Am. 2009;53(1):149– 61, x.
- Martin JA, Page RC, Loeb CF, Kaye EK. Reduction of tooth loss associated with periodontal treatment. *Int J Periodontics Restorative Dent*. 2011;31(5):471–9.

- Beauchamp J, Caufield PW, Crall JJ, et al. Evidence-based clinical recommendations for the use of pit-and-fissure sealants: A report of the American Dental Association Council on Scientific Affairs. J Am Dent Assoc. 2008;139(3):257–68.
- American Academy of Pediatric Dentistry Council on Clinical Affairs. Guideline on caries risk assessment and management for infants, children, and adolescents. Chicago: AAPD CoCA; 2010.
- Krebs KA, Clem DS 3rd, American Academy of Periodontology. Guidelines for the management of patients with periodontal diseases. J Periodontol. 2006;77(9):1607–11.
- Page RC, Martin JA, Loeb CF. The Oral Health Information Suite (OHIS): its use in the management of periodontal disease. J Dent Educ. 2005;69(5):509–20.

# Using prevention and measurement to drive quality improvement

Christopher J Smiley, DDS

The term "quality" can mean many things to many people. In health care, we speak of "quality of care" to mean "the degree to which health services for individuals and populations increase the likelihood of desired health outcomes and are consistent with current professional knowledge." In order to drive quality improvement, the Centers for Medicare & Medicaid Services (CMS) is pressing forward with the "Triple Aim" goals of 1) better individual health care; 2) better population health; and 3) lower per capita costs called for in health reform's Affordable Care Act. CMS' Quality Improvement Roadmap promotes a vision for "The right care for every person every time" with a goal of making care safe, effective, efficient, patient-centred, timely, and equitable: indicators of quality for care delivery.

An assumption in health care was that clinical judgement was sufficient to guide wise decision making. This emphasis on the art of medicine was grounded in a tradition that education, the knowledge of pathophysiology, and sufficient clinical experience were all that was needed to develop sound treatment recommendations. The result of basing care on such personal opinion is a wide variation in clinical practice where the most effective treatment is not always used and ineffective treatments often persist. Such issues are indicators of a poor quality health care delivery system. To address the goal of quality through the delivery of effective care, Eddy and others postulated that what happens to patients should be based upon "evidence" to produce recommendations that are valid, reliable, and objective.

The goal of patient-centred care (PCC) is an important component of prevention. Prevention of adverse outcomes is enhanced when patients comply with treatment recommendations, prescriptions, homecare, and postoperative instructions. Studies show that PCC results in increased patient satisfaction and improved patient adherence with recommended care, each of which can improve care outcomes.<sup>6</sup>

Within oral health care, the Triple Aim can be best achieved through a focus on prevention consistent with evidence-based guidelines published by the National Guideline Clearinghouse, the American Academy of Pediatric Dentistry, and the American Dental Association's Center for Evidence-Based Dentistry.<sup>7</sup> A focus on

prevention can improve health outcomes as shown in several evidence-based guidelines and can also lower per capita costs over time. However, in order to improve, we must measure the degree to which our dental care system supports the provision of preventive services.

In 2009, the Children's Health Insurance Program Reauthorization Act (CHIPRA) called for the Secretary of Health and Human Services to establish an evidencebased pediatric quality measures program for primary and specialized pediatric health care professionals, including dental professionals. A measure is a mathematical ratio expressed as a percentage, with exclusions of patients who should not be incorporated for various reasons. An example would be a measure for placement of sealants on first molars. This could be described as the number of patients ages 6 to 8 years with sealants who have had a restoration in the past 3 years divided by the total number of patients in the measured population ages 6 to 8 years who have had a restoration in the past 3 years. Included are those at risk for decay, as indicated by restorative history, while excluding children whose adult molar teeth have not erupted.8 Measurement allows for tracking the success in delivering care to those in need and it can be benchmarked to incentivize care delivery.

To promote quality measurement, CMS encouraged the establishment of the Dental Quality Alliance (DQA) in 2010. The DQA is a multi-stakeholder alliance from across the oral health community, including federal agencies, payers, professional associations, and public representation, with a mission to advance the field of performance measurement to improve oral health, patient care, and safety. In 2012, the DQA approved its first fully tested set of 10 measures: Dental caries in children: Prevention and disease management. These were developed over 2 years after rigorous testing. These DQA measures are validated at the program and plan level and are meant to hold health plans accountable for utilization and quality.

Through a consensus process of its stakeholders, the DQA builds measures that are evidence-based.<sup>11</sup> An example would be the DQA's sealant and fluoride measures. These are constructed from anticipated outcomes found in the ADA's evidence-based clinical recommendations.<sup>12</sup> Measuring the delivery of care with proven outcomes will promote utilization of these services and raise the

<sup>© 2014</sup> American Dental Hygienists' Association & The Canadian Dental Hygienists Association

level of oral health for the targeted population. Tracking measurement performance will provide administrators with the tools that they need to be confident that their plans are designed to promote quality.

Measuring the delivery of preventive services with an anticipated outcome for at-risk patients will drive quality improvement. For example, reduction of caries incidence in children and adolescents after placement of resinbased sealants ranges from 58.6% at 4 years to 76.3% during this period when reapplied as needed. Use of the DQA's sealant measure will provide assessment of a plan's performance that those covered individuals are receiving this evidence-based preventive service. Failure to achieve anticipated outcomes could signal to administrators that flaws exist within their system, which impact the delivery of quality care.

The Institute of Medicine in its 2012 report, *Best care at a lower cost. The pathway to continuously learning health care in America*, called for "continuous learning health systems." <sup>14</sup> Measures are an integral component of this concept due to the cyclic nature of evidence, leading to anticipated outcomes, which lead to clinical guidelines for care decisions, which are then measured. Once measured, the realized outcomes create new evidence and the process revolves.

The rapidly changing landscape of health care financing will result in greater reliance on quality measures. Employers and purchasers will drive accountability through measurement. Consumers and providers are often fearful that plan design will focus on cost containment at the expense of improving utilization and prevention. Measurement will identify when plan design restricts access to care or impedes improvement of oral health, patient care, and safety.

Often measures are designed for reporting using administrative enrollment and claims data. This method can pose issues with transparency as many administrators

view claims data as proprietary. A solution found in several states is the creation of "All-Payer Claims Databases" (APCD). These APCD may help to address concerns over transparency, as well as the call for "continuous learning health systems" through the application of data to a "dashboard of measures" to show how our providers, health systems, and plan administrators are achieving measurement goals and improving the health and safety of covered populations.

Clinicians interested in elevating the quality of care in their practice can adapt measure concepts for individual use. Using sealants as an example, clinical software systems can generate a list of children ages 6 to 8 years who have had a filling in the past 3 years and those who have had sealants placed. Monthly tracking of performance becomes an exercise in data analysis. A more basic approach could use a spreadsheet on which individual providers track patients seen at preventive visits who are at elevated risk for decay and are in need of sealant care. Regular reporting of results within a practice can provide incentive for utilizing preventive services and enhance overall quality of care.

Assuming that a covered population remains with a plan long enough to reap the benefit, access to preventive services and the delivery of that care will improve oral health and decrease health care costs by reducing the need for more costly care in the future. This result is most likely to occur when evidence-based preventive services are targeted effectively to at-risk groups and individuals. The transparent use of measures will provide the incentive for the use of preventive services to drive quality improvement and build evidence on the effectiveness of these interventions for the development of future care recommendations.

- Lohr KN (ed). Health, healthcare and quality of care. In: Medicare: A strategy for quality assurance. Washington, DC: National Academies Press; 1990. p.21. Available from: http://www.nap.edu/openbook.php?record\_ id=1547&tpage=19#p2000a5059970019001 [accessed 2014 Oct 6].
- Berwick DJ, Nolan TW, Whittington J. The triple aim: Care, health, and cost. Health Affairs. 2008:27(3):759–69.
- CMS quality improvement roadmap. Available from: http://www. cms.gov/Medicare/Coverage/CouncilonTechInnov/downloads/ qualityroadmap.pdf [accessed 2014 Oct 6].
- Evidence-Based Medicine Working Group. Evidence-based medicine. A new approach to teaching the practice of medicine. J Am Med Assoc. 1992 Nov 4;268(17):2420-5.
- Eddy DM. Evidence-based medicine: A unified approach. Health Affairs. 2005:24:9–17.

- Hirsh AT, Atchison JW, Berger JJ, Waxenberg LB, Lafayette– Lucey A, Bulcourf BB, Robinson ME. Patient satisfaction with treatment for chronic pain: predictors and relationship to compliance. Clin J Pain. 2005 Jul–Aug;21(4):302–10.
- ADA Center for Evidence-Based Dentistry. Clinical practice guidelines [website] [accessed 2014 Oct 6]. Available from: http://ebd.ada.org/en/evidence/guidelines.
- 8. Smiley C. Quality measurement in your office. *J Mich Dent Assoc.* 2012 Jul;94(7):30.
- American Dental Association. Dental Quality Alliance [website] [accessed 2014 Oct 6]. Available from: http://www.ada.org/en/science-research/dental-quality-alliance/#mission.
- American Dental Association. Dental Quality Alliance measure set #1. Dental caries in children: Prevention & disease management [website] [accessed 2014 Oct 6]. Available from: http://www.ada.org/en/science-research/dental-qualityalliance/dga-measure-activities/measure-sets.

- American Dental Association. Procedure manual for performance measure development: A voluntary consensus process. Chicago: ADA on behalf of the Dental Quality Alliance; 2013. Available from: http://www.ada.org/~/media/ADA/Science%20and%20 Research/Files/042213\_Measure\_development\_Procedure\_ Manual.ashx [accessed 2014 Oct 4].
- 12. American Dental Association Council on Scientific Affairs. Professionally applied topical fluoride. Evidence-based clinical recommendations. *J Am Dent Assoc.* 2006;137:1151–59.
- American Dental Association. Evidence-based clinical recommendations for the use of pit-and-fissure sealants. A report of the American Dental Association Council on Scientific Affairs. J Am Dent Assoc. 2008;139:257–68.
- 14. Institute of Medicine. Best care at lower cost. The path to continuously learning health care in America: Recommendations. Washington, DC: National Academy of Sciences; 2012. Available from: http://www.iom.edu/~/media/Files/Report%20Files/2012/Best-Care/Best%20Care%20at%20Lower%20Cost\_Recs.pdf [accessed 2014 Oct 6].
- 15. All-Payer Claims Database Council [website] [accessed 2014 Oct 6]. Available from: http://apcdcouncil.org.

# Opportunities to increase prevention in dentistry

Robert Compton, DDS

According to the Centers for Disease Control and Prevention (CDC), between 12.1% and 41.9% of the American population ages 5 years and older (depending on age and income level) has untreated dental caries.1 In addition, the percentages of those who have restorations vary from 44.5% to 92.6%. Children at or below the federal poverty level (and most likely Medicaid eligible) have the highest untreated dental caries rates for children, at 25.4%. Yet nationally, only 46.9% of children receiving Medicaid, on average, were able to access any dental care in 2013.2 Limited Medicaid budgets often lead to Medicaid fees that are below the cost of providing surgical treatment to repair the damage caused by caries. However, it is possible to provide effective preventive treatment by dental hygienists or other health professionals at lower costs before the disease progresses to an irreversible state that necessitates surgical repair.

The construct of classifying health services into 3 levels of prevention to differentiate them from curative treatment was developed by Leavell and Clark in 1965.<sup>3</sup> More recently, Jekel and colleagues defined the levels of prevention as listed in Table 1.<sup>4</sup>

Our knowledge of dental disease and how to prevent it has increased significantly, which opens opportunities to provide beneficial care to many people who otherwise would not receive it and who would ultimately suffer the consequences of untreated disease. The DentaQuest Institute has been partnering with Boston Children's Hospital (BCH) since 2008 on an Early Childhood Caries Collaborative that

makes extensive use of primary, secondary, and tertiary prevention. The ECC Collaborative's protocol includes performing a risk and behaviour assessment to determine which risky behaviours parents are exhibiting and whether they are using protective factors.5 When it comes to the determinants of health, we know that behaviour may contribute 40%, while health care services may only contribute 10%.6 Changing behaviour can have a profound effect, and the clinical staff in the collaborative was trained in motivational interviewing, behaviour modification and simple goal setting. Parents are taught the causes of tooth decay. Most are not aware that the apple juice they put in a sippy cup has a pH of 3.5% or that milk in a bottle at bedtime damages their child's teeth. Goal setting asks parents to pick just one risky behaviour to work on during the next month, such as putting water in the sippy cup or the bedtime bottle. Or they may choose to add a protective factor, like brushing the child's teeth with a smear of fluoridated toothpaste. BCH found that it was able to reduce the risk status of children from high risk to moderate risk after 3 of these visits.

Secondary prevention is employed after the patient has developed a carious lesion but before it has cavitated. Figure 1 shows several interproximal carious lesions. The upper bicuspids appear to have demineralization that extends into the dentin and probably have cavitated. They will most likely require surgical repair. However, the lower bicuspids show examples of demineralization that do not appear to be into dentin. A patient with only early stage

Table 1. Levels of prevention4

Stage of disease	Level of prevention	Definition (from Jekel et al.)
Pre-disease but at-risk	Primary	Keeps the disease process from becoming established by eliminating causes of disease or increasing resistance to disease. Primary prevention refers to <b>health promotion</b> , which fosters wellness in general and thus reduces the likelihood of disease, disability, and premature death in a nonspecific manner, as well as <b>specific protection</b> against the inception of disease.
Presymptomatic	Secondary	Interrupts the disease process before it becomes symptomatic. Secondary prevention refers to the <b>detection and management of presymptomatic disease</b> , and the prevention of its progression to symptomatic disease.
Symptomatic	Tertiary	Limits the physical and social consequences of symptomatic disease. Tertiary prevention refers to the treatment of symptomatic disease in an effort to prevent its progression to disability or premature death. [Tertiary tends to apply to chronic diseases, such as diabetes, which cannot be cured but can be managed to prevent them from progressing to more serious conditions.]

Executive Director, DentaQuest Institute, Westborough, Massachusetts, USA

<sup>© 2014</sup> American Dental Hygienists' Association & The Canadian Dental Hygienists Association

demineralization could be managed medically rather than surgically by applying topical fluoride and prescribing 1.1% sodium fluoride or calcium phosphate/fluoride enhanced toothpaste to remineralize early stage lesions. The resulting remineralization would be better quality care than a restoration, because the fluoride would incorporate into the tooth structure and the pH would have to drop significantly before that area would demineralize. In contrast, placing a restoration would increase the probability that the area would need retreatment at some point in the future. At BCH the result of behaviour modification and goal setting along with frequent application of fluoride varnish and home fluoride toothpaste was a reduction of 65% in new cavitation.5 Both of these procedures can be performed by non-dentist health professionals, achieve better health outcomes, and cost less than placing restorations.

In addition to these primary and secondary preventive treatments, BCH used tertiary prevention on cavitated lesions. Many very young children are treated at BCH because their disease is so extensive that they cannot be managed in a clinical setting and they are referred for operating room (OR) treatment under general anesthesia. Because of the high demand at BCH, the waiting time for the OR (prior to adoption of the ECC protocol) was between 6 and 9 months—plenty of time for caries to advance into the pulp or cause the child considerable pain.

The ECC protocol includes removing caries with hand instruments without local anesthesia, applying fluoride varnish, and placing an interim therapeutic restoration (ITR) of glass ionomer. This treatment stabilizes the infection and reduces pain, and many of these children are subsequently able to be managed in a clinical setting. This tertiary prevention reduced the need to treat the children in the operating room by 48% at BCH, which is a better experience of care since the use of general anesthesia in young children has inherent risks. In addition, the protocol reduced reported pain by 38%, again a better experience of care. The new ECC protocol was able to reduce the average cost of care for their population of children by 37% in the first year.<sup>7</sup>

The primary focus of the Patient Protection and Affordable Care Act (PPACA) is to bring down the escalating costs of health care that are threatening the American economy and to improve the quality of care. The goal of the Triple Aim is to simultaneously improve the health outcomes for a population, improve the patient's experience of care, and to lower the per capita cost of care.<sup>8</sup> BCH with its ECC protocol was able to achieve the Triple Aim. But one of the challenges to spreading this protocol is the fact that Medicaid and commercial insurers do not cover many of these procedures. They do not pay for disease management or motivational interviewing even though they both can achieve dramatic results. Usually they will pay for only 2 fluoride treatments in a 12-month period, and the ECC protocol may call for 3 or more. Many

do not cover interim therapeutic restorations. These benefit programs are hesitant to cover additional services because of the potential to provide them to children who are not at high risk and thus would drive up cost without providing additional health benefit.

However, a new opportunity may be developing. The PPACA encourages the formation of Patient-Centered Medical Homes (PCMH) and other Accountable Care Organizations in the belief that they can control costs and improve quality. A PCMH is:

A primary care practice that gives patients the individualized care and support they need to stay healthy [...] the patient, the primary care physician and a medical team work together to develop and implement a plan of care for the patient that details the patient's optimal medication use, diet, exercise, behavioral health treatments, etc. to get and keep the patient healthy.<sup>10</sup>

These types of patient-centred health homes can include dental professionals and could potentially cover other populations besides Medicare recipients. They can share in savings they create. Had BCH been part of a Patient-Centered [Medical] Home that qualified to share savings, they could have received substantial payment for achieving their outcomes. Before adopting the ECC protocols, the average cost to the hospital of providing care was \$2,023 per child, and after adopting the protocol, it dropped to \$1,271, for a savings of \$752 per child. For their population of 395 children, they lowered their costs by almost \$300,000. Had they received just 20% of that expense, they would have more than covered their costs of disease management and extra fluoride, earned additional revenue while also saving the Medicaid program money.

It is possible to expand the use of primary, secondary, and tertiary prevention to achieve improved health outcomes, better patient experience of care, and lower cost of care, which could allow existing benefit dollars to cover more patients and increase access.

Figure 1. Radiograph of interproximal caries



- Dye BA, Li X, Beltrán-Aguilar ED. Selected oral health indicators in the United States, 2005-2008. NCHS Data Brief, no. 96. Hyattsville, MD: National Center for Health Statistics. Available from: http://www.cdc.gov/nchs/data/databriefs/db96.pdf [accessed 2014 Oct 6].
- Centers for Medicare & Medicaid Services. Annual EPSDT Participation Report, CMS 416 (National), Fiscal Year 2013.
   Available from: http://www.medicaid.gov/Medicaid-CHIP-Program-Information/By-Topics/Benefits/Early-and-Periodic-Screening-Diagnostic-and-Treatment.html [accessed 2014 Oct 6].
- Leavell HR, Clark EG. Preventive medicine for the doctor in his community. New York: McGraw-Hill Book Company; 1965.
- Jekel JF, Katz DL, Elmore JG, Wild DMG. Epidemiology, biostatistics, and preventive medicine. Philadelphia: WB Saunders Company; 2007.
- Ng MW, Torresyap G, White A, et al. Disease management of early childhood caries: Results of a pilot quality improvement project. J Health Care Poor Underserv. 2012;23:193–209.
- McGinnis JM, Williams-Russo P, Knickman JR. The case for more active policy attention to health promotion. *Health Aff* (Millwood). 2002;21:78–93.

- Samnaliev M, Wijeratne R, Wunhae GK, et al. Cost-effectiveness of a disease management program for early childhood caries. J Publ Health Dent. 2014 Jul 12. doi: 10.1111/jphd.12067 [Epub ahead of print].
- 8. Berwick DM, Nolan TW, Whittington J. The triple aim: Care, health, and cost. *Health Aff.* 2008;27:759–69.
- Deloitte Center for Health Solutions. Value-based purchasing: A strategic overview of health care industry stakeholders. Washington, DC: Deloitte Development LLC; 2011. Available from: http://www.deloitte.com/assets/Dcom-UnitedStates/ Local%20Assets/Documents/Health%20Reform%20Issues%20 Briefs/US\_CHS\_ValueBasedPurchasing\_031811.pdf [accessed 2014 Oct 6].
- Robert Wood Johnson Foundation. Payment matters: The ROI for Patient-Centered Medical Home payment. February 2013. Available from: http://www.rwjf.org/content/dam/farm/ reports/issue\_briefs/2013/rwjf404563/subassets/rwjf404563\_3 [accessed 2014 Oct 6].

# Interprofessional practice: Translating evidence-based oral care to hospital care

Virginia Prendergast\*, PhD, NP-C, FAAN; Cindy Kleiman<sup>§</sup>, BS, RDH

### Oral hygiene in hospital settings

A diagnosis of ventilator-acquired pneumonia (VAP) is made when an intubated, mechanically ventilated patient is diagnosed with pneumonia 48 hours after admission. VAP has been associated with poor oral hygiene, and this link has galvanized health care workers and researchers to explore effective methods of oral hygiene to reduce rates of VAP and other nosocomial infections. Oral care regimens to improve oral health have been well established in the outpatient setting, but such standards are not as consistent in critically ill hospitalized patients. While intensive care unit (ICU) nurses rate oral care as important, most oral care practices in the ICU are inadequate. Protocols usually consist of foam sticks, standard toothpastes, and a saline rinse. Although the American Association of Critical-Care Nurses (AACN) has advocated toothbrushing and declared it to be one of the standards of critical care, less than 44% of critical care nurses report brushing teeth.2

Toothbrushing has been described as the single most important oral hygiene activity,3 and toothbrushing twice daily reduces oral debris and biofilm. Over the past decade, electric toothbrushes have been shown to be superior to manual toothbrushes in biofilm reduction and improved gingival health. The benefits of oral care for critically ill, intubated patients have been conceded by health care professionals.4 Studies that have been conducted to examine this link are important but inadequate. One reason that critical care nurses in the neurosurgical field may be reluctant to perform consistent toothbrushing for intubated patients is the concern that toothbrushing may contribute to increased intracranial pressure (ICP). Therefore, some nurses prefer foam swabs to toothbrushes, despite the fact that toothbrushing is the standard of care recommended by the AACN.5 Patient safety is a critical aspect of oral health that must be addressed before oral care efficacy trials can be implemented.

Oral hygiene for intubated patients may be hindered by the presence of the oral endotracheal tube, oral gastric tubes, bite blocks, and the adhesive tape that secures such devices. As a result of restricted access to the oral cavity, nurses may delay tasks such as toothbrushing, which creates a worsened pathogenic state within the patient's mouth.

The Center for Medicare and Medicaid Services has restricted or ceased payment for infections acquired in a hospital setting, and approximately 99,955 beds are dedicated to ICUs in the US. Thus, evidence to support the safety and efficacy of oral hygiene for the critically ill patient must be demonstrated to reduce the risk of hospital-associated infection and VAP.

Translating oral hygiene into practice: Results of a randomized controlled trial

Recognizing the need for more research on oral hygiene and associated VAP, we performed a randomized controlled trial (RCT) to monitor changes in ICP and cerebral perfusion pressure (CPP) while providing oral care. Over a 2-year period, we compared variations in oral health during intubation to changes in oral and respiratory nosocomial colonization among intubated neuroscience ICU patients.

Patients were randomized to 1 of 2 groups: those who would receive a standard oral care protocol, and those who would receive a comprehensive oral care protocol. The tools used for the standard oral care protocol included a manual pediatric toothbrush, standard foaming toothpaste, and water-soluble lubricant. The equipment provided for the comprehensive protocol group consisted of a tongue scraper, a power oscillating rotating toothbrush with a non-foaming toothpaste, and a moisturizing agent. Both groups received the assigned oral care protocol twice daily, with toothbrushing lasting 2 minutes per occasion. Chest radiographs and oral and sputum cultures were obtained upon admission to the ICU and were repeated every 48 hours while the patient remained intubated. Oral health was measured according to the Bedside Oral Exam (BOE), and these scores were recorded on the day of enrollment in the trial, the day of extubation, and 48 hours after extubation.

An interim safety analysis was performed upon 47 adult neuroscience ICU patients with an ICP monitor. ICP and CPP were recorded before, during, and after oral care over the first 72 hours of admission. Of 807 ICP and CPP measurements obtained before, during, and after oral care, there were no significant differences in ICP (P = 0.72) or CPP (P = 0.68) between toothbrushing methods. In the absence of preexisting intracranial hypertension, toothbrushing was safely performed in intubated neuroscience ICU patients.

Oral health deteriorated in both groups, but key differences existed between the deteriorations. In the standard oral care group, the BOE total score and all 8

<sup>\*</sup>Director, Barrow Advanced Practice Nursing and Evidence-Based Research, Barrow Neurological Institute, Phoenix, Arizona, USA §Independent Educational Consultant, Phoenix, Arizona, USA

<sup>© 2014</sup> American Dental Hygienists' Association & The Canadian Dental Hygienists Association

categories significantly deteriorated (Friedman Test p<0.001, Bonferroni correction) and did not return to baseline after extubation. Large effect sizes were present at all 3 time points in this group. In the comprehensive oral care group, total BOE deteriorated during intubation (Friedman Test p<0.004) but returned to baseline status after extubation. There was no significant deterioration in the ratings on tongue, mucous membranes, gingiva or teeth over time in the comprehensive oral care group. Oral colonization upon admission was noted in 25% of patients in each protocol. Although there were trends of reduced oral and respiratory nosocomial colonization among those in the comprehensive oral care group, no significant differences were noted between groups. Incidence of VAP was equivalent (p=0.61) for the standard and comprehensive groups at day 6.

## Discussion

The comprehensive oral care protocol demonstrated superiority to current published standards for ICU oral care protocols as measured by the BOE. The tongue scraper, power toothbrush, non-foaming toothpaste, and oral moisturizers were found to be the most effective tools for oral hygiene during intubation period as evidenced by BOE item scores of tongue, teeth, gingiva, and mucous membranes. Previously unreported in critical care oral protocols, the tongue scraper was effective in preserving tongue hygiene as noted by the BOE item scores and supported by the reduction in odour compared to the standard protocol (odour was included as a new measurement parameter on the BOE).

Among patients who received comprehensive oral care, there was a trend of a decreased conversion to oral nosocomial colonization. The incidence of VAP, though equivalent in both groups, reflected a decreased trend among patients receiving comprehensive oral care. Because the study was underpowered, larger studies are needed to further investigate the benefits of comprehensive oral care, and further studies are needed to assess the long-term impact of oral hygiene on oral health and patient comfort.

# Hospital-wide changes in oral hygiene

The results of this study, combined with other evidence of the benefits of oral care, were the motivation for changes in oral care practices at St. Joseph's Hospital and Medical Center in Phoenix, Arizona. An Oral Health Initiative Committee comprised of experts representing clinical and management areas was established. Members of this multidisciplinary committee reviewed results of the RCT and protocols and ultimately elected to incorporate the BOE and comprehensive oral care protocol in all patient units. The comprehensive oral care protocol was further refined based on BOE scores and subsequently referred to as the Barrow Oral Care Protocol (BOCP). All medical and nursing committees hospital-wide agreed to the implementation of the BOCP.

Using a descriptive case design for implementation and evaluation of oral assessments and oral hygiene, we explored quality improvement data for incidence of VAP and the cost effectiveness of oral hygiene supplies using the expanded range of oral hygiene products. Incidence of VAP and the cost of oral care supplies before and after implementation were compared in the Trauma ICU over a 2-year period.

The incidence of VAP fell significantly from 4.21 to 2.1 per 1000 ventilator days (p=0.04). Average monthly costs for oral care products used in 2011 were \$4,000. After implementation of the BOE and BOCP, the average monthly cost in 2012 was \$1,453, representing a savings of 65%. Cost-effective, comprehensive oral care appears to help reduce VAP, and the BOE and BOCP remain in place at our institution.

## Current practices and future recommendations

Although nurses are responsible for conducting assessments and performing interventions for other body systems, such as hemodynamic monitoring and administration of blood pressure medications, oral health assessments and researchbased oral care practices are not routinely performed. Oral assessments are done in dental settings every day, by both dentists and dental hygienists. When dental professionals administer these assessments, they use a wide variety of tools, including mouth mirrors, periodontal probes, loupes, headlights, digital radiography, and cancer screening equipment. Generally, the nurses who perform oral assessments have neither the tools nor the training to do so effectively. Comatose or intubated patients are often unable to indicate whether they are in pain or describe discomfort, and the tubes make it challenging to thoroughly examine the mouth. Additionally, the treatment setting is not conducive to provision of detailed oral care, as the patients are in a bed, not a reclining dental chair. Heavier patients are in a wider bed, which makes it difficult for the nurse to reach the mouth.

Health care professionals who recognize the success of our research and advocate for systemic oral health protocols for hospitalized patients have called attention to oral health and hygiene practices. Some facilities have employed an inpatient registered dental hygienist to assess and perform complex oral hygiene assessments, thereby meeting the demand for cost-effective oral health assessments and reducing the rate of nosocomial infections. Our institution plans to collaborate with local dental hygiene schools to establish student rotations as part of the students' curricula.

Though advancements in oral health have dramatically improved in the United States over the past 25 years, the need for further collaboration among health providers in dentistry, medicine, and allied health care providers is critical.<sup>6</sup> Such collaboration is fundamentally important in health care settings, where the status of oral health has gained heightened awareness to prevent disease.

- Scannapieco FA, Bush RB, Paju S. Associations between periodontal disease and risk for nosocomial bacterial pneumonia and chronic obstructive pulmonary disease. A systematic review. *Ann Periodontol*. Dec 2003;8(1):54–69.
- DeKeyser Ganz F, Fink NF, Raanan O, et al. ICU nurses' oralcare practices and the current best evidence. J Nurs Scholar. 2009;41(2):132–38.
- 3. Sweeney P. Oral hygiene. In: Davies A, Finlay I, eds. *Oral care in advanced disease*. New York: Oxford University Press; 2005.
- Ames NJ. Evidence to support tooth brushing in critically ill patients. Am J Crit Care. May 2011;20(3):242–50.
- 5. American Association of Critical-Care Nurses. *Oral care in the critically ill.* Practice alert. 2006. Available from: http://www.aacn.org/AACN/practiceAlert.nsf/vwdoc/pa2Oral [accessed 2014 Oct 6].
- Haden NK, Catalanotto FA, Alexander CJ, et al. Improving the oral health status of all Americans: Roles and responsibilities of academic dental institutions. The report of the ADEA President's Commission. J Dent Educ. May 2003;67(5):563–83.

# Poor oral health literacy: Why nobody understands you

William Smith\*, EdD, PhD; Cindy Brach§, MPA; Alice M Horowitz\*, PhD

## It's our problem, not theirs

Health literacy has been consistently defined as the degree to which individuals have the capacity to obtain, process, and understand not only the basic health information needed to make appropriate health decisions, but also the services needed to prevent or treat illness.1 In this paper, we examine the mistaken interpretation of the word "individuals" to be limited almost exclusively to citizens and patients. This misinterpretation may seem logical if we define health literacy as "knowing medical jargon." However, true health literacy reflects a relationship of respect between the citizen and the caregiver in which the caregiver has the responsibility to listen and understand the citizen. The caregiver must also have the "capacity to obtain, process and understand" what the patient says and needs. In addition, as we apply health literacy to the entire communication context of health information, we face a similar confusion. The problem with health pamphlets, fact sheets, and websites is not only the reading level of citizens, but also the ability of the authors to understand to whom they are talking and how they must present information so that it is not only clear, but credible. This paper focuses on the mutuality of health literacy, on the responsibilities and competencies that caregivers and professional health communicators need to foster effective health literacy, and on the new measures of health literacy we need to capture this perspective.

# Teetering at the tipping point: US government efforts to promote a health literate society

Health literacy has been identified as a priority area for national action in the United States, first by the Department of Health and Human Services (HHS) as an objective for its *Healthy People 2010* initiative, and again in the Institute of Medicine report *Health literacy: A prescription to end confusion.* The decade that followed the release of these reports saw the achievement of many milestones that marked health literacy's ascendency in both the public and private sectors.<sup>2</sup>

The year 2010 was a banner year for US health literacy policy. First, the Patient Protection and Affordable Care Act (ACA) was passed in March. According to HHS' deputy assistant secretary for health, "Health literacy is in the ACA because health policy makers recognized that activated and informed patients are on the critical path

to increasing access to coverage and managing costs—the goals of the ACA. Health literacy is mentioned dozens of times, directly or indirectly, in the ACA because policy makers understand health care cannot be reformed in any meaningful way without health literate patients."<sup>3</sup>

Second, the *National action plan to improve health literacy* was launched in May 2010.<sup>4</sup> The product of a public-private collaboration that puts forth 7 goals, the national action plan includes myriad strategies for achieving those goals and creating a health literate society. This roadmap reflects the current emphasis on the need to tackle system-level changes that make it easier for people to navigate, understand, and use information and services to take care of their health. HHS has not only intellectual leadership in making the conceptual case for health literacy, but has also furthered research, trained professionals, and otherwise encouraged adoption of evidence-based health literacy practices.

Third, the Plain Language Act signed into law in October 2010 made all federal agencies practise what they preach. The law, which is not limited to health care, requires each federal agency to use plain writing in every covered document.

As the decade progresses, health literacy is becoming infused with other health and health care improvement priorities. For example, health literacy is explicitly recognized as an aspect of being culturally competent in HHS' newly enhanced *National standards for culturally and linguistically appropriate services in health and health care.* <sup>5</sup> The US government continues to make an extensive effort to promote a health literate society.

# It is our problem and we have some solutions! The Maryland model of oral health literacy

In 2007, the State of Maryland was in the limelight concerning children's dental health. This publicity was a result of the tragic death of Deamonte Driver, a 12-year-old who died from an untreated dental infection. The leadership of the state responded immediately and charged a task force (Dental Action Committee [DAC]) to provide a blueprint for action to address the lack of access to dental care for low-income children. One of the 7 recommendations of the DAC report was for the design and implementation of a statewide unified oral health education program aimed at policy makers, parents, health care providers, and

<sup>\*</sup>Consultant, PEW Charitable Trust, Fredericksburg, Virginia, USA

Senior Health Policy Researcher, Agency for Healthcare Research and Quality, Rockville, Maryland, USA

<sup>&</sup>lt;sup>†</sup>Research Associate Professor, School of Public Health, University of Maryland, College Park, Maryland, USA

<sup>© 2014</sup> American Dental Hygienists' Association & The Canadian Dental Hygienists Association

the public. Our overarching goal was to decrease dental caries disparities among Maryland's children and youth. The approach is based on the PRECEDE-PROCEED model, a comprehensive approach to planning health initiatives. This is an essential first step towards creating a sustainable multisectorial state program dedicated to improving and promoting oral health literacy, which contributes to the state's capacity to ensure that no more Maryland children succumb to the ravages of dental caries.

Specifically the DAC's objective was to determine what parents, caregivers, and health care professionals know and do about tooth decay and its prevention. In addition, we wanted to know what, if any, communication skills health care providers use on a routine basis, and equally important, know what the public thinks about their health care providers' communication skills.

We collaborated with state medical and dental professional societies to conduct surveys and focus groups of 4 provider groups (dentists, dental hygienists, physicians, and nurse practitioners) to determine what they know and do about preventing dental caries among children 6 years of age and younger. We found that all provider groups could improve their understanding of caries prevention and early detection. We also conducted a phone survey of Maryland adults to determine what they know and do to prevent caries and their opinions regarding the communication skills of their dental providers. To obtain more in-depth information, we conducted 6 focus

groups—2 in Spanish and 4 in English—with low-income adults with young children. Collectively, we found adults to be greatly lacking in their understanding of caries prevention. Most assumed that early childhood caries is inevitable and must simply be endured. Partnering with the Office of Oral Health, Department of Health and Mental Hygiene, we also conducted surveys and focus groups with Women, Infants and Children's Programs (WIC) and Head Start directors and staff to help us understand what they know and do about caries prevention.

Based on these findings, we then conducted health literacy environmental scans in 26 of the 32 communitybased dental clinics in Maryland.<sup>7</sup> The purpose of these scans was to determine the overall user friendliness of the health facility. Based on the information from our statewide assessment, we identified gaps in knowledge, understanding, and practices regarding caries prevention among the public and all provider groups. To help close these gaps, we created English and Spanish language evidence-based tools to address them. We developed educational interventions for gravid women, parents of young children, and health care provider groups, which we share with others. We also provide in-service training upon request to WIC, Head Start and the Area Health Education Centers. Although our focus is on dental caries prevention and early detection, the model could be used for other content areas.

- Institute of Medicine of the National Academies. Health literacy: A prescription to end confusion. Washington, DC: National Academies Press; 2004.
- Parker R, Ratzan SC. Health literacy: A second decade of distinction for Americans. J Health Commun. 2010:15(Suppl 2)20–33.
- Parekh A. 2010. The year of health literacy. In: Wizemann T, rapporteur. Health literacy implications for health care reform. Workshop summary. Washington, DC: The National Academies Press; 2011.
- US Department of Health and Human Services. Office of Disease Prevention and Health Promotion. The national action plan to improve health literacy. Washington, DC: USDHHS; 2010. Available from: http://www.health.gov/communication/ hlactionplan/ [accessed 2014 Oct 8].
- US Department of Health and Human Services. OPHS, Office
  of Minority Health. National standards for culturally and
  linguistically appropriate services in health and health care.
  Washington, DC: USDHHS; 2001. Available from: http://
  www.minorityhealth.hhs.gov.assets/pdf/checked/finalreport.p
  [accessed 2014 Oct 8].
- Horowitz AM, Maybury C, Kleinman DV, Radice SD, Wang MQ, Child W. Health literacy environmental scans of community-based dental clinics in Maryland. Am J Public Health. 2014;104:e85– e93.
- 7. Horowitz AM, Kleinman DV, Wang MQ. What Maryland adults with young children know and do about preventing dental caries. *Am J Public Health*. 2013;103:e69–e76.

# Using the best evidence to enhance dental hygiene decision making

Julie Frantsve-Hawley\*, PhD, RDH; Janet E Clarkson§, BDS, PhD; Dagmar E Slot\*, MSc, RDH

### Introduction

An evidence-based approach to health care officially started in the early 1990s with leaders such as Drs. David Sackett and Archie Cochrane, although roots of this movement can be traced to earlier times. This approach has continually been implemented in all areas of health care, including dentistry. The American Dental Association (ADA) definition of evidence-based dentistry can be adapted as "an approach to oral health care that requires the judicious integration of systematic assessments of clinically relevant scientific evidence, relating to the patient's oral and medical condition and history, with the dental care professional's clinical expertise and the patient's treatment needs and preferences." This definition includes the 3 critical realms: the science, the clinician's judgement, and the individual patient's needs and preferences.

Using evidence-based decision making (EBD) provides specific and individualized health care that is based on the most robust scientific evidence. Much debate has occurred around the role of each of these realms, but Dr. Sackett described it best when he said, "External clinical evidence can inform, but can never replace, individual clinical expertise." Dr. Victor Montori, another leader in the evidence-based health care movement, gave a clear assessment of the role of research when he stated, "The better the research, the more confident the decision," but he also stated that "Evidence alone is never sufficient to make a clinical decision." The key take-home message is that evidence and science inform, but never replace, clinical decisions.

Learning how to use evidence in making health care decisions is a acquired skill that is perfected over time. As illustrated in Figure 1, there are 5 steps in applying EBD. This paper will review these 5 steps and will offer insights into how to obtain the skills necessary to successfully implement each step.

## Step 1: Make the question

This may seem like an easy thing to do, and we have much experience in asking all types of questions. However, developing a strategic clinical question does take skill and practice. The advantages of framing a clinical question are that it helps define exactly what information you are

Figure 1. Five steps for evidence-based decision making



seeking and helps you know when you have found the answer. It also helps to define search terms and develop a successful search strategy.

A PICO question format is typically used, where P refers to the population, I refers to the intervention about which we are seeking scientific information, C is the comparison group (usually a placebo or current standard of practice), and O is the outcome being evaluated. Figure 2 provides an example of a PICO question. In this example, the lack of a defined question might lead one to consider a much larger patient population or use a wider pool of outcome

Figure 2. Sample PICO question

For patients with an orthodontic appliance, would the addition of professional fluoride varnish, when compared to home fluoride toothpaste use alone, reduce caries incidence?

- **P** = orthodontic patients
- I = professional fluoride varnish plus home fluoride toothpaste
- C = home fluoride toothpaste
- **0** = caries incidence

<sup>\*</sup>Senior Director, ADA Center for Evidence-Based Dentistry, Chicago, Illinois, USA

<sup>§</sup>Professor and Co-Director, Dental Health Services Research Unit, University of Dundee, Scotland

<sup>†</sup>Researcher, Department of Periodontology, Academic Centre for Dentistry, Amsterdam, The Netherlands

<sup>© 2014</sup> American Dental Hygienists' Association & The Canadian Dental Hygienists Association

measures. However, using the PICO question helps us to narrow our search to those patient populations with orthodontics and narrow our outcome measure to caries incidence, which in turn provides framing and focus for our clinical question. More recently, an S has been added to PICO, creating PICOS, in order to focus the question even more. It can be used for the type of study or the setting for which the question is needed.

### Step 2: Access the evidence

This part of EBD would undoubtedly be quite a challenge without the capacity to do electronic searches of multiple databases. There are different approaches to searching online for evidence, and this is another skill that is acquired over time. One approach is to seek pre-appraised evidence first. Pre-appraised refers to evidence that has been evaluated and summarized by an individual or organization. The advantage of this approach is that it is typically quicker and provides concise information in a user-friendly format. Examples include evidence-based guidelines and critical summaries of research. Some resources for pre-appraised evidence are free; others require a subscription. Examples are found in Table 1.

A second strategy typically employed if an answer to the PICO(S) question is not identified through searching for pre-appraised evidence is to search databases for systematic reviews (Figure 3) and clinical studies. PubMed (http://www.ncbi.nlm.nih.gov/pubmed) is an open access database with handy multiple online tutorials (http://www.nlm.nih.gov/bsd/disted/pubmed.html). One very useful PubMed feature is the clinical queries search that enables the user to quickly identify both systematic reviews and clinical studies (http://www.ncbi.nlm.nih.gov/pubmed/clinical).

Figure 3. What is a systematic review?<sup>2</sup>

Systematic reviews have increasingly replaced traditional narrative reviews and expert commentaries as a way of summarizing research evidence.

High-quality systematic reviews seek to:

- Identify all relevant published and unpublished evidence
- Select studies or reports for inclusion
- Assess the quality of each study or report
- Synthesize the findings from individual studies or reports in an unbiased way
- Interpret the findings and present a balanced and impartial summary of the findings with due consideration of any flaws in the evidence

The Cochrane Collaboration is another online source of systematic reviews. The Cochrane Collaboration an independent, non-profit, non-governmental organization consisting of worldwide volunteers. The collaboration was formed to organize medical research information in a systematic way in order to facilitate the choices that health professionals, patients, policy makers, and others face in health interventions according to the principles of evidence-based medicine. They conduct highquality systematic reviews, and many consider Cochrane systematic reviews to be the gold standard. The Cochrane Oral Health Group (COHG) is 1 of 53 groups around the world, and has responsibility for preparing, maintaining, and disseminating systematic reviews of randomized controlled trials in oral health. The COHG has 1400 members from over 40 countries who contribute in different ways. The COHG always welcomes new members, and increasing the membership of this group is a priority. Increasingly, reviews are conducted on topics relevant to dental hygienists and dental therapists. For more

Table 1. Sources of pre-appraised evidence: guidelines and critical summaries

Organization	Website	Evidence type
American Dental Association's Center for Evidence-Based Dentistry (Free)	http://ebd.ada.org	Evidence-based guidelines
		Summaries of systematic reviews
Translating Research Into Practice (Free)	http://www.tripdatabase.com/	Evidence-based guidelines
		Summaries of clinical studies and systematic reviews
Scottish Dental Clinical Effectiveness Programme (Free)	http://SDCEP.org	Evidence-based guidelines
Database of Abstracts of Reviews of Effects (DARE) (Free)	http://www.crd.york.ac.uk/CRDWeb/	Summaries of clinical studies and systematic reviews
National Guideline Clearinghouse (Free)	http://www.guideline.gov	Evidence-based guidelines
Journal of Evidence-based Dental Practice (subscription)	http://www.journals.elsevier.com/journal-of-evidence-based-dental-practice/	Summaries of clinical studies and systematic reviews
Evidence-Based Dentistry journal (subscription)	http://www.nature.com/ebd/index.html	Summaries of clinical studies and systematic reviews

information please email <a href="mailto:cohg@manchester.ac.uk">cohg@manchester.ac.uk</a> or visit <a href="http://ohg.cochrane.org">http://ohg.cochrane.org</a>.

## Step 3: Appraising the evidence

Given that not all research is of equal quality, it is important to critically appraise published research to understand each study's strengths and weaknesses. This appraisal entails careful consideration of the study methods, which is typically the least read part of journal articles. It is critical to first understand the study methods and quality before one can begin to consider the significance of the results. This, too, is a skill that is developed over time. Fortunately, there are multiple checklists that can help one consider the important factors to appraise for each study design. Web links to such tools are available through the Resources page of the ADA's EBD website under the title of "Critical Appraisal and Evidence Analysis" (http://ebd.ada.org/en/resources/).

One of the advantages of seeking pre-appraised evidence, as described in the first search strategy above, is that there is no need to conduct a formal critical appraisal because this is included in the critical summary or guideline development process. Furthermore, these documents are developed by individuals with expertise in EBD and critical appraisal.

## Step 4: Applying the evidence

Guidelines will provide clinical recommendations, and clinical judgement along with patient preference will influence whether they are adopted. For individual studies, there are 3 primary questions that need to be answered when determining whether evidence should be applied in practice (Table 2). Each has sub-questions that will help you to determine if the evidence is sufficient to enable you to apply it in practice. Answering these questions will help to determine 1) if the study results are trustworthy (Are the results valid?); 2) the anticipated outcome of implementing the intervention (What are the certainty and magnitude of the results?); and 3) if this outcome can be expected with your patients (Can the results be applied to my patient?).

Table 2. Questions to be asked when incorporating evidence into practice

Three primary questions	Sub-questions
1. Are the results valid?	Are the studies well designed and executed? What are the types of studies used?
2. What are the results?	What is the certainty of the effect? What is the magnitude of the effect?
3. Can the results be applied to my patient?	Is the population similar? Is the provider similar? Is the setting similar?

# Step 5: Assessing the outcome

One of the aims of EBD is critical thinking. Step 5 is to evaluate the applied evidence in the specific clinical situation. This assessment includes determining which course of action is best and evaluating how well the whole process worked. Did the product or treatment work for this patient in this situation? Was the intended outcome achieved? Did the evaluation or treatment method help this patient? How much time did the process take, and even more important, was the cost efficient? Is the magnitude of the benefit of the additional treatment substantial, and is it worth the extra cost and time?

## Conclusion

An evidence-based approach to health care requires combining the most current and comprehensive scientific evidence, the clinician's judgement, and the patient's needs and preferences to make individualized health care decisions. This approach will likely require developing new skills or enhancing existing skills to use evidence in practice both effectively and efficiently. The 5 steps of an evidence-based approach to health care will help any practitioner effectively implement science in practice.

- American Dental Association. Policy on evidence-based dentistry. Updated 29 August 2013. Available from: http://www.ada.org/en/about-the-ada/ada-positions-policies-and-statements/policy-on-evidence-based-dentistry [accessed 2014 Oct 7].
- Hemingway P, Brereton N. What is a systematic review? 2nd ed. London: Hayward Medical Communications; 2009. Available from: http://www.medicine.ox.ac.uk/bandolier/painres/ download/whatis/syst-review.pdf [accessed 2014 Oct 7].

# Overcoming the fear of statistics: Survival skills for researchers

Karen B Williams, PhD, RDH

### Introduction

One of the most common complaints I hear from clinician–researchers is that statistics are difficult to understand and apply. Misstatements such as "differences were *highly* significant, with p=0.008" or "our study proved X causes Y" reinforce common misperceptions associated with statistics. These statements illustrate 2 common fallacies. The first is that smaller p values can be interpreted as a larger effect; the second, that a small p value is evidence of "truth." In order to understand why these assumptions are fallacies, it is important to know what the p value represents.

The accepted convention for separating potential explanations (X causes Y) from chance happenings is testing the null hypothesis. One can think of testing the null hypothesis as a "ritualized exercise of devil's advocacy." The null hypothesis is an artificial argument—that any difference between treatment groups is due to chance, assuming that the treatment has no effect. Researchers hope that this likelihood is small. The p value derived from statistical testing is an estimate; that is, the probability, assuming that the intervention is not effective, that treatment groups are different simply due to chance variation. If a small p value (conventionally  $\leq$  0.05) is obtained, then the researcher rejects the assumption of difference due to chance and accepts the alternative: differences are likely due to the treatment.

Groups can differ simply due to chance. Two common sources that contribute to this are sampling error and measurement error. Sampling error occurs when groups are inherently different by chance. Random assignment can reduce this error, but does not ensure group equivalence with respect to all factors that might influence the outcome. Measurement error can exist depending on how, when, where, and by whom outcomes are measured. Either source of error can introduce doubt as to whether change in the outcome (Y) is solely attributable to the intervention (X). Thus, it is not possible to prove causality. We can, however, estimate the probability (p) that observed differences between groups are based on "chance" using the null hypothesis.

Getting significant differences (p<0.05) is influenced by 3 factors: magnitude of effect, sample size, and variation in the data. Because sample size influences p value, a

small p cannot be simply equated with large effect size. Results from a study with 1000 subjects will always have a much smaller p value than one with 100 subjects, given the same magnitude of difference between groups. Power of a statistical test—the likelihood of rejecting the null hypothesis when there is a real difference—is influenced by the number of observations/sample size.

Effect size is about actual differences. It can be determined from raw data (e.g., difference between group means) or standardized (raw effect size divided by the standard deviation). It is helpful for researchers to think about raw effect size as the minimally important difference (MID) that is clinically meaningful. The standardized effect size, which takes into account the variance, can be interpreted as a measure of "importance." Thus, it gives an objective estimate of the strength of association between the outcome and intervention/treatment. Common effect size measures include  ${\bf r}^2$ , eta square, odds ratio, and Cohen's d.

### Statistical decision making

So, why do clinicians often equate a statistically significant p value with truth about causality? Humans innately have a need for certainty. When individuals feel uncertain or there are multiple cues that need to be considered simultaneously, individuals often rely on one-dimensional rule-based decision making.<sup>2</sup> Such is the case with statistical analysis and interpretation.<sup>3</sup> Several researchers have criticized this "fantasy" of statistical testing as proving effectiveness, and have called for logical interpretation of data along with use of the p value, effect size estimate, and replication of findings.<sup>4,5</sup>

CONSORT (Consolidated Standards of Reporting Trials) Guidelines and Improved CONSORT Guidelines now encourage researchers to provide information about MID when publishing. They also suggest that MID be defined in advance and used as the effect size for designing clinical trials.<sup>6</sup> Despite changes in publication standards and improved statistical techniques available, clinicians and researchers still tend to fear statistics and make rash judgements about the meaningfulness of statistics. Consequently, the remainder of this paper will discuss issues that may help to demystify statistical testing and provide clinician–researchers with realistic strategies for improving the quality of their own research efforts.

<sup>© 2014</sup> American Dental Hygienists' Association & The Canadian Dental Hygienists Association

## The logic of establishing causality

Establishing the causality between an intervention and outcome requires that 5 tenets be met. First, there must be a logical or biologically plausible relationship between the cause and the outcome. Second, exposure to the cause must precede development of the outcome. Third, there has to be evidence of strength of association. Fourth, and critically relevant to both proper design and statistical testing, is that there has to be a lack of competing explanations for the results. Last, evidence must be replicated. A single study does not provide sufficient evidence to support causality.

Study design is critical to making causal statements. Having a comparison group (or better yet, a control group if possible) is necessary to tease apart whether any observed changes are attributable to the treatment or intervention. While the statistical test (and associated p value) can give us an estimate of chance differences, it alone is insufficient. One must consider why treatment versus comparison groups might (or might not) differ. Some common reasons include:

- Individuals in the respective groups looked similar but differed in subtle ways that were undetectable but important.
- Changes observed over time could be natural occurrences (e.g., aphthous ulcers and healing).
- Measurement was flawed or unequally implemented.
- Study length was insufficient to capture impact over time.
- Not all subjects were available for all observation periods or differentially dropped from the study (missing data).
- There were too few subjects to capture a difference if it existed or there were so many subjects that even a trivial difference would be statistically significant.

## Statistical tests as part of a logical argument

One of the most compelling books in print today is *Statistics as Principled Argument*.\(^1\) Abelson argues for use of applied logic and good judgement along with hypothesis testing to make good decisions about study results. Psychologists have shown that people are highly susceptible to confirmation bias. Confirmation bias results when people selectively focus on information that reinforces preexisting ideas, thus resulting in overestimating the influence of systematic factors (like an imposed treatment) and underestimating influence of alternative explanations, including chance. This may cause individuals to conclude that an intervention is effective, especially if there is a p value from a statistical test of  $\leq$  0.05, without thoughtful consideration of other factors.

Since very few clinical researchers have the depth of understanding that underlies the field of methods and biostatistics, they are likely unaware of how a conceptual model, study design, and measurement can be used to their maximal benefit to answer meaningful research questions. Actively seeking out a consultation with a biostatistician with experience in the broad field of health-related research is one of the most effective ways to overcome a fear of statistics.

### Getting a statistical consult

Obtaining a statistical consult during the design phase of a study is one of the best ways to maximize efficiency in the research process. Many institutions have statistical consultation services or individuals who can provide these consults. Find someone at your institution who is knowledgeable with whom you can discuss your project.

Once identified, prepare for the consultation in advance. Be prepared for the questions that the statistician may ask about previous research. In the literature, be attentive to how results may have changed over time. An interesting observation about study results is that effects often decrease over time. Lehrer suggests that "truth wears off" over time because our illusions about the meaningfulness of various research questions declines over time. Being able to articulate this trend will be important for study design and power analysis. Getting the right estimate for sample size initially improves the likelihood of getting meaningful results.

In advance, draft an abstract that summarizes your proposed project using the PICO format.<sup>8</sup>

- P (Population): Who is the population being studied?
- I (Intervention): What is the intervention or exposure variable?
- C (Comparison or Control Group): What is the most appropriate comparison or control group?
- **O** (Primary Outcome Measure): What outcomes are feasible to measure?

A good consultation will usually result in modifying some aspects of your original research plan. So, be prepared to capture recommendations either in writing or audio recording. Clarify issues that are confusing at that time. A good consultant will help to identify potential confounding variables that should be controlled either by design or statistically. Make sure you leave with an understanding of how design, measurement, and statistical analysis fit together. Once you have drafted your proposal, get confirmation from the consultant that you have "gotten it right."

Make sure that you discuss how to set up your data for analysis. The statistical analysis plan, design of the study, capture of confounders, number and type of outcome measures, and statistical software will dictate the appropriate format. Unless you are completely comfortable with statistical software and the analysis plan, do not do this on your own. There is nothing more frustrating than to have all of your data entered, only to find it is not in an analysable format.

## Conclusion

Most importantly, leave your apprehension at the door and look at the consultation as a unique opportunity to engage in creative planning. Statistics are wonderful tools, but only if used correctly. Statistical analysis programs manage the computational aspects but do not overcome bad design and incorrect analyses. If you approach the research process just as you would plan a trip to a foreign country, you can avert the fear of statistics and pain of failure.

- Abelson RP. Statistics as principled argument. New York: Taylor and Francis Group, Psychology Press; 1995.
- Erick J, Boomer J, Smith J, Ashby F. Information-integration category learning and the human uncertainty response. *Mem Cogn.* 2011;39: 536–54.
- 3. West CP, Ficalora RD. Clinician attitudes towards biostatistics. *Mayo Clinic Proceedings*. 2007;82(8):939–43.
- 4. Carver RP. A case against statistical significance testing. *Harvard Educ Rev.* 1978;48(3):378–99.
- Carver RP. A case against statistical significance testing, revisited. J Experimental Educ. 1993;61(4):287–92.
- Zwarenstein M, Treweek S, Gagnier J, Altmam DG, Tunis S, Haynes B, Oxman AD, Moher D. Improving the reporting of pragmatic trials: an extension of the CONSORT statement. *BMJ*. 2008;337:1–8.
- Lehrer J. The truth wears off: Is there something wrong with the scientific method? *The New Yorker*. 2010; 13 Dec. Available from: http://www.newyorker.com/reporting/2010/12/13/101213fa\_ fact\_lehrer [accessed Aug 2011].
- 8. Duke University. Asking the well built clinical question. Introduction to Evidence-based Practice tutorial [website]. Available from: http://guides.mclibrary.duke.edu/content. php?pid=431451&tsid=3529524 [accessed 2014 Aug 20].

# Millennials and dental education: Utilizing educational technology for effective teaching

Christine Blue\*, BSDH, MS; Harold A Henson<sup>§</sup>, PhD, RDH

Millennials arrived on campus in the year 2000 and will continue to be part of the college campus for the next decade. Their unique characteristics, diversity, and expectations for the learning environment are transforming the college classroom and challenging faculty to examine traditional pedagogy as well as the learning environments offered to students.¹ Attitudes, beliefs, and values are influenced by the people, places, and events in our history, and therefore uniquely shape each generation. These influences establish different motivation levels, work ethics, and worldviews that impact teaching and learning. This paper will aid in understanding generational differences and may help dental educators improve their teaching effectiveness.

Millennials have and will continue to influence higher education, first as students, then as faculty. Millennials bring a new generational personality to the college campus, which includes optimism, structure, team orientation, and a confidence that some believe borders on entitlement.2 Millennials are used to being engaged with adults, and have strong bonds with their parents who throughout their lives have told them they were special and included them in decision making. Consequently, most have the same values as their parents, respect authority, and are rulefollowers.2 Millennials had fewer academic demands in high school than previous generations and, upon arriving on campus, expect the same minimal demands in college. Faculty have found that these students have unrealistically high expectations of success combined with a surprising low level of effort on their part.3

Millennials exude confidence and are extremely optimistic. The majority of Millennials are personally happy and excited about their future as they believe they will correct the ills of society.<sup>2</sup> Tangible achievements and rewards are important to them, and they expect praise and encouragement from their college professors, as all of their lives they have heard "good job" for most of what they did. Since the arrival of Millennials on the college campus in 2000, faculty have been trying to figure out how to manage the amount of involvement and feedback these students demand.

Millennials are high achievers and are focused on grades and performance.<sup>4</sup> This generation wants a clear, structured academic path and sees a college education as an expensive consumer good. This mindset translates

tuition into a college degree and good grades. In the classroom, students will often dismiss homework as "busy work" when it has no relevance to personal goals. In college, Millennials are finding that self-esteem cannot deliver their expected success, and many are showing signs of stress and anxiety, prompting the rise in academic and mental health resources on today's college campus.

Leisure time is a priority for Millennials. When these students were growing up, they were highly scheduled with traveling sports teams, music lessons, camps, and organized playgroups. As college students, they have less "free time" than any other generation of students due to time commitments to school, sports, social activities, work, and volunteerism. Technology allows Millennials to stay connected and has blurred the lines between work and personal life. They stay in uninterrupted contact with the world around them and, consequently, the workday is no longer 9 to 5, thus motivating Millennials to desire work/ school-life balance.<sup>3</sup>

While there is an abundance of information on the traits of Millennials, less has been published on teaching methodology that aligns with the way Millennials learn. Interestingly, many components of Millennials' ideal learning environment—less lecturing, active learning approaches, use of multimedia, collaboration with peers—are some of the same pedagogical approaches that research is showing to be effective.<sup>4,5</sup>

First, because of their highly scheduled childhood, their need for structure carries over into the classroom. The more structured and planned the course, the more secure and satisfied this student will be. This generation prefers to know the facts and does not like ambiguity. A common question of this cohort is "What do I need to know?" Millennial students expect emphasis on core knowledge and skills and expect frequent formative feedback on their performance, as well as frequent review sessions. Frequent formative feedback has shown to improve the learning process, and literature suggests that people learn when they actively monitor their learning and reflect on performance.<sup>5</sup>

In addition to their focus on what information they need to know, Millennial students want to know why they need to know it. Their desire for learning to be relevant and related to their experiences cannot be underestimated.<sup>4</sup>

<sup>\*</sup>Associate Professor, University of Minnesota School of Dentistry, Minneapolis, Minnesota, USA

SAssociate Professor, Department of Periodontics and Dental Hygiene, The University of Texas School of Dentistry, Houston, Texas, USA

<sup>© 2014</sup> American Dental Hygienists' Association & The Canadian Dental Hygienists Association

However, these students have difficulty seeing the big picture and thinking independently, and will rely on the instructor to make a connection between their lives and course material. Teaching methods emerging from constructivist theory support the way Millennials want to learn, including active learning strategies such as cases, cooperative learning, group projects or skill demonstration. Millennials also desire variety in the classroom and, interestingly, research has demonstrated that people learn best when they receive new materials multiple times but in different ways.<sup>5</sup> Service-learning in education grew out of constructivist theory as well and, when paired with structured reflection, has been demonstrated to improve students' academic, personal, social, and citizenship skills.

Millennials' penchant for connection is manifested in the classroom in several ways. After many years of collaborating at day care, on sports teams, in school and on volunteer projects, Millennials know how and when to work with other people very effectively.<sup>2</sup> Accustomed to teaming up, these students desire collaborative learning in the classroom. Millennial health care students are primed for health care reform, which emphasizes team-based care and interprofessional education. Their desire for connection

extends to faculty as well. Having been raised by caring parents and other adults, Millennials want faculty to get to know them, and they care more about how their professors interact with them than about what their professors know.<sup>4</sup>

Technology is perhaps the most distinguishing characteristic of the millennial generation. For this generational cohort, personal computers have always been there and are as ubiquitous and common as a coffee pot. Millennials expect a multimedia-enriched classroom environment. In one study, professors who used multimedia (YouTube, movie clips, etc.) saw better student test scores on quizzes and examinations.<sup>5</sup>

These students expect to communicate with faculty via e-mail and have access to online resources. Faculty will need to serve as a facilitator in order for students to collaborate with each other. It is important for faculty to "frame" the course and supplement student interactions by providing resources and opportunities. Additionally, faculty need to develop a conceptual rationale for incorporating technology into their teaching, identifying how it fits with their philosophy of teaching and learning. In other words, technology should not be used for its own sake but rather only if it enhances teaching and learning.<sup>6</sup>

- Pew Research Social and Demographic Trends. Millennials in adulthood. Detached from institutions, networked with friends [website] [accessed 2014 June 11]. March 2014. Available from: http://www.pewsocialtrends.org/2014/03/07/millennials-in-adulthood.
- 2. Strauss W, Howe N. *Millennials rising: The next generation.* New York: Vintage Books; 2000.
- Twenge JM. Generational changes and their impact in the classroom: Teaching generation me. *Medical Educ*. 2002;43:398–405.
- Price C. Why don't my students think I'm groovy? The new "Rs" for engaging Millennial learners. The Teaching Professor. 2009;Aug 1:1–6. Available from: http://www.drtomlifvendahl. com/Millennial%20Characturistics.pdf [accessed 2014 Oct 8].
- 5. Wilson M, Gerber LE. How generational theory can improve teaching: Strategies for working with millennials. *Currents in Teaching and Learning*. 2008;1(1):29–44.
- Wilson ME. Teaching, learning, and millennial students. New Directions for Student Services. 2004;106:59–71. doi: 10.1002/ss.125

# Getting your name in print

Jacquelyn L Fried\*, MS, RDH; Katy E Battani<sup>§</sup>, MS, RDH

The conduct of research and the dissemination of resulting relevant findings create a profession's body of knowledge. For dental hygiene to advance, a cadre of adept researchers must be developed. These researchers must have the skill sets that enable publication of their work. The main goals of this workshop were to successfully instill the self-confidence and impart the knowledge necessary for iterant scientific writers to publish in a peer-reviewed journal. Designed to be interactive, participants applied basic principles of scientific writing and the writing process through self-assessment exercises and individual or group opportunities that allowed attendees to critique and create workable documents. The dual emphases of helping writers write well and write well scientifically were intertwined in group activities.

Scientific writing is a unique approach to sharing information. Several characteristics differentiate it from other styles. Scientific writing must be systematic, as it reflects information that was obtained through a systematic process. While providing the readership with new findings and ideas, scientific writing is expected to reflect an economy of words, a neutral tone, lucidity, and precise wording. The workshop highlighted the need to link thoughts to each other and to present a logical progression of ideas, as well as the methods for emphasizing organization of content and logical flow. For example, a literature review must proceed from the general to the specific to arrive at a focused research question or hypothesis. This same flow of ideas, i.e., from a broad introduction to specificity, should be apparent in each paragraph of a paper. Workshop participants assessed sample papers that required changes in organizational flow. Determining the relevance of inclusions was also examined. Attendees critiqued writing samples and identified superfluous information. Participants self-assessed and modified their own writings to reinforce organization and economy of words.

Scientific writers must address the required components of a research paper and adhere to the guidelines of their publication of choice. Specific elements of research papers most often include the following: title, abstract, introduction/literature review, methodology, discussion, findings, references and appendices, figures, and tables. A scientific, cogent yet attention-grabbing title that reflects the content of the manuscript must be developed. Tips for

title creation were delineated, and examples of titles were critiqued and modified. Participants reviewed abstracts and identified whether required parts were included or omitted. How to organize and write the body of the paper, congruent with the paper's abstract, was addressed. We also identified the elements of the methodology section and provided examples of how to group and present results through group activities. The challenges associated with the discussion section and its relationship to the results were discussed. Writers sometimes have a tendency to restate results in discussions and offer discussion points in the results section. Paring down discussions can be challenging in scientific writing, but not all results merit discussion. Moreover, similar findings may be summarized and described in a single paragraph. Researchers often tend to overstate their findings. Limitations associated with sample sizes, research design, and control of extraneous variance must be addressed when findings are discussed.

The formal stages of the writing process were presented. Specific phases include invention (pre-writing), development of a thesis statement, outlining, writing the first draft, revising, and polishing. Since writers process and utilize information differently, their approaches to putting pen to paper differ. Less formalized approaches but useful steps in the writing process include examining the purpose of the paper, how it will be achieved, and brainstorming. Pre-writing may include a random collection of thoughts and ideas that adhere to no particular order. Jotting down or typing random ideas when they enter the writer's mind is a commonly used and helpful way to stimulate thinking.

The workshop emphasized the benefits of outlining, which promotes a hierarchical and systematic approach to writing. To promote order and organization, participants were advised to begin each paragraph with a topic sentence and ensure that paragraph content supports and elucidates introductory sentences. Participants created thesis statements to begin paragraphs and then outlined the subsequent related content. Attendees shared their pre-inventive stages and writing approaches. They discussed ways to improve their processes of writing, and the facilitators and other attendees offered additional suggestions. Other thoughts related to the writing process were shared. Participants were reminded that writing takes time, and editing and re-editing are continual processes; many authors advise taking breaks during the actual writing

<sup>\*</sup>Associate Professor and Director, Interprofessional Initiatives, University of Maryland School of Dentistry, Baltimore, Maryland, USA <sup>§</sup>Health Education Coordinator, Maryland Dental Action Coalition, Glen Burnie, Maryland, USA

<sup>© 2014</sup> American Dental Hygienists' Association & The Canadian Dental Hygienists Association

of the paper to clear their minds and enable a return to work with a fresh perspective. Attendees were also advised to seek input from other accomplished writers, researchers, and objective parties during editing and re-editing.

Major grammar and punctuation pitfalls and scientific writing taboos were discussed. Scientific, as opposed to narrative, writing employs no superlatives, is preferably stated in the voice of third person, and uses active, not passive, verbs. Contractions must be avoided and acronyms cannot be used until the proper name for a term has been previously spelled out in the text. Including vocabulary that is difficult to understand in an effort to sound intellectual is discouraged. Flowery prose must always be avoided. Beginning statements with terms such as "there is" or "it is important that" dilute the power of a thought. Subject and verb agreement and parallelism of subjects and possessive pronouns-common grammatical errors-were cited. Participants were advised to be mindful of creating a need to know, beginning with the manuscript title, maintaining an optimal rate to impart information, avoiding ambiguity, and jumping to conclusions (particularly in the discussion and conclusions sections). The workshop also encouraged writers to utilize a thesaurus and dictionary (electronically or hard copy) and to take advantage of spelling and grammar checking software programs. Overreliance on spell check programs was discouraged, as a word may be spelled correctly but still used inaccurately in a sentence.

Knowing the prospective audience helps the writer to decide what information to include in the research report. An article directed towards a narrow audience will have a different perspective from one submitted to a journal that is relevant to a broad range of disciplines. Regardless of the

audience, findings and conclusions must be stated clearly with as few words as possible. In addition, referencing content is critical in scientific writing. A fatal flaw and reason for article rejection is plagiarism. Quoted material must be acknowledged. The use of secondary sources is prohibited. Returning to the original reference is required, as the author who first cites the article, i.e., the secondary source, may tweak an original statement inadvertently and that thought could be more distorted in subsequent iterations. A return to an original document ensures that both the original intent of a statement or finding and the details of the citation are accurate. Publishing is not a perfect art so errors can occur. A repetition of the same citation error could indicate the author's use of a secondary source; that is, copying the inaccurate secondary source's reference information. Authors are required to adhere to the referencing guidelines of the publication to which they are submitting. Any questions about guidelines should be directed to the journal of interest.

Finally, workshop attendees received a list of resources to utilize as they develop their writing skills. A key tool for perfecting one's writing skills is reading and studying published work. Published reports, particularly those in peer-reviewed journals, have undergone rigorous reviews so using them as a guide can be advantageous. Publications also can serve as springboards for developing research ideas. Practising writing is another way to develop skills and build self-confidence. To quote Dr. Seuss, "So the writer who breeds more words than he needs is making a chore for the reader who reads." In conclusion, rewriting remains the best form of writing.

# RECOMMENDED READING

- Calfee RC, Valencia RR. APA guide to preparing manuscripts for journal publication. Washington, DC: American Psychological Association; 1991.
- Harris RA. Writing with clarity and style. Los Angeles, CA: Pyrczak Publishing; 2003.
- Manning T, Algozzine B, Antonak R. Guide for preparing a thesis or dissertation. Morgantown, W. VA: PNG Publications; 2003.
- Pan ML. Preparing literature reviews: Qualitative and quantitative approaches. 3rd ed. Glendale, CA: Pyrczak Publishing; 2008.
- Purdue University. The Purdue Online Writing Lab (OWL) [website] [accessed 2014 Oct 8]. Available from: http://owl.english.purdue.edu/.

- Pyrczak F, Bruce RR. Writing empirical research reports. 6th ed. Glendale, CA: Pyrczak Publishing; 2007.
- Strunk W, White EB. The elements of style. 4th ed. Needham Heights, MA: Allyn and Bacon; 2000.
- Truss L. Eats, shoots & leaves: Illustrated Edition. New York, NY: Gotham Books; 2008 (US, Special Edition).
- Turabian KL. A manual for writers of term papers, theses and dissertations. 7th ed. Chicago: University of Chicago Press; 2007.
- Watkins R, Watkins FW, Hiers J. Practical English handbook.
   11th ed. Stamford, CN: CENGAGE Learning; 2009.

# Becoming an effective journal reviewer

Ann Eshenaur Spolarich\*, PhD, RDH; Rebecca S Wilder<sup>s</sup>, MS, RDH

Peer review is a time-honoured process that uses editors and experts to evaluate the scientific merit of 1) manuscript submissions to journals; 2) abstracts and papers submitted for consideration for presentation at professional meetings; and 3) grant applications requesting funding for research projects. For journal submissions, the process is used to ensure a level of confidence in the rigour of the research process utilized to conduct a scientific investigation and the accuracy of the study findings and conclusions presented. Papers published in peer-reviewed journals are assumed to have a higher level of quality than those published elsewhere. For non-scientists, peer-reviewed publications remain the "gold standard" as credible, trusted sources of information.<sup>1</sup>

### Challenges

Finding individuals to serve on editorial review boards can be challenging for editors. An editorial by William Perrin explored the issues that editors face in finding individuals who will agree to serve as reviewers.<sup>2</sup> A primary difficulty encountered is that often the leading recognized experts in a given field who are best suited to review the paper are "too busy" with their own work, requiring editors to then move down the list of choices to locate individuals who have enough knowledge of the subject matter to review the paper. The worst-case scenario for the editor is having to reach out to reviewers who are not experts in the subject area or not as closely related to the field, increasing the likelihood that the quality of the review will be less than desired.<sup>2</sup> Neither editors nor authors benefit from the outcomes of this process.

## Reviewer responsibilities

The primary responsibilities of a reviewer are to inform the editor about whether a manuscript is acceptable for publication and to provide the author with an understanding of how to improve the submission. Reviewers should be able to identify and discuss strengths and weaknesses of a given paper, minimizing not only the time spent searching for minor strengths in a paper that is obviously weak and should be rejected, but also the tendency to obsess over minor weaknesses in a paper that is otherwise strong.<sup>3</sup> The review should be conducted efficiently and returned to the editor promptly to avoid unnecessary delays between time of submission and notification to authors.

Zucker states that reviewers make two common mistakes.3 First, reviewers often request that authors conduct additional work and/or submit additional data as a contingency for publication. Reviewers should not approach a manuscript review thinking about how they would have conducted the study. A request for additional data should not be made lightly, as it places considerable burden on the authors. It is important to remember that submitted manuscripts represent a body of work that has been completed. Therefore, if the stated conclusions in the paper are not supported by the work described, then the reviewer should recommend to the editor that the paper be rejected. Second, reviewers may fail to consider whether the paper is appropriate for publication based upon how well it aligns with the stated goals and requirements of the journal. A reviewer needs to decide whether a paper that is well-written and novel should be accepted if the paper has not been constructed according to stated guidelines.

Reviewers also should consider the amount of work that will be required by the author to revise the paper to meet posted journal standards.<sup>3</sup> For example, if a manuscript far exceeds the word count allowed by the journal, the reviewer may recommend that the authors either substantially reduce the word count or submit to another publication that will accept longer papers. The reviewer should clearly communicate these concerns to the editor early in the review process in order to come to a consensus on how to advise the author about needed revisions.

Other skills and knowledge are required to become an excellent journal reviewer. The following is a list of important aspects of reviewing for peer-reviewed journals.

- 1. All reviewers should be familiar with the guidelines to authors. Knowing the suggested word count, format for references, tables, figures, etc. is essential.
- 2. Respond to the request to review a paper. Reviewers are asked to evaluate papers based on their specific expertise. Editors may have limited numbers of reviewers with the expertise needed for a particular paper. If reviewers fail to respond, it delays the entire process for the authors and the editorial staff. Even responding with a "No" will help the process move forward.

<sup>\*</sup>Clinical Associate Professor, Ostrow School of Dentistry, University of Southern California; Associate Director, National Center for Dental Hygiene Research & Practice, Los Angeles, California, USA

Professor and Director of Faculty Development, University of North Carolina at Chapel Hill School of Dentistry, Chapel Hill, North Carolina, USA

<sup>© 2014</sup> American Dental Hygienists' Association & The Canadian Dental Hygienists Association

- 3. Start the review process from an optimistic point of view. Many reviewers find ways to reject a paper, expecting authors to convince them otherwise. Good reviews help authors to improve their work even if their papers are not accepted for publication. Reviews that "tear a paper apart" are not useful to the editor, author or reputation of the journal. The review should provide a balance between positive feedback and critical assessment of what needs to be accomplished to improve the paper. The best reviews provide critical commentary with concrete recommendations
- 4. Provide reviews that are tactful, constructive, and as professional as possible. Wording such as "Who cares?", "This sentence makes no sense," "I disagree with this statement," and "This is bad" can be restated so the author does not become defensive and overlook the valuable insight of the reviewer. One might wish to approach every review as if it were a graduate student who needs to be mentored. In addition, be a role model of good writing by providing reviews that are free of typographic and spelling errors.
- 5. Most reviewer evaluation forms have a section where reviewers can provide confidential comments to the editor. Do not make substantive points about a paper unless those comments also are shared with the authors. It is frustrating to editors if the confidential comments are more crucial than what will be shared with the authors. It also can place the editor in an awkward position if the decision regarding the manuscript does not coincide with the review.
- 6. Reviews need to be prioritized. It should be clear what are priority areas for revisions and what are suggested changes to improve the manuscript. In addition, justify statements with references and logical arguments. Even if the reviewer recommends that the paper be rejected, a thorough review with some encouragement and advice will help the author improve future research and writing efforts.
- 7. Submit the review to the editor on time. If the situation changes and more time is needed, communicate with the editor to ensure a timely review process for the authors.
- 8. After the first reviews are submitted to the authors, resist the temptation to add additional requests in subsequent reviews that are not related to the original revisions. Authors become frustrated if they have responded to all of the recommended revisions only to have others added in the second or third round.

### Other considerations

Serving as a reviewer is an expectation of all scientific professionals, and this responsibility should be included in job descriptions for faculty and as a requirement for tenure.2 It also is an honour and privilege to contribute to the profession by supporting and improving the peer-review process. However, it is becoming increasingly difficult to serve as a reviewer, as fields of study are becoming more specialized, scientific technology is increasingly complex, and research projects cross multiple disciplines. For interdisciplinary projects, it is not realistic to expect 2 or 3 people to have expertise in all aspects of the project. When a reviewer is asked to look at a paper that is outside of his or her expertise, the nature of the question asked by the reviewer changes from "Is this paper a significant contribution to the literature?" to "Is there anything about this paper that makes me feel uncomfortable?" While the reviewer is expected to detect notable design flaws in a paper, it may not be easy to do so if the reviewer has not engaged in a similar type of work or if the reviewer is unaware of subtleties, such as cultural differences or variances due to study setting, that might be inherently important to project design and related outcomes.

Further compounding these challenges is the notion that faculty feel increasingly pressured to publish and, in response, choose to "split" their work across multiple papers, submitting pieces of the same study to several journals with the hope of improving the odds of getting a paper accepted for publication. The increased number of submissions and the finite number of available reviewers overloads the peer-review system. When there are fewer reviewers available to look at a paper, the process of review is delayed, limiting the dissemination of new knowledge in a timely manner.<sup>5</sup>

To entice more individuals to participate in peer review, individuals need to find a balance between the demands of the typical academic workload and the time needed to serve in this capacity. Some have examined how best to reward the efforts of those who dedicate their time and talents as reviewers, especially for those who consistently provide thoughtful, comprehensive, and quality reviews. If serving as a reviewer becomes a stated expectation for faculty promotion and tenure, then a method to measure and document performance is required to help ensure that participation will "count" as a scholarly activity among the metrics used to determine eligibility for academic advancement. Finally, new software systems used to track manuscript submissions and corresponding documentation can be used to archive reviews, which can be used to train reviewers and evaluate reviewer performance over time.<sup>6,7</sup>

### **Conclusions**

Serving as a reviewer for a peer-reviewed scientific publication can be a challenging yet rewarding experience.

Professionals seeking an appointment as a reviewer or membership on an editorial review board must be willing to dedicate time and expertise and be willing to be constantly educated about how to become a better reviewer. Conducting reviews in a positive manner with a spirit of professionalism will assist in encouraging and mentoring the future investigators in the field.

#### References

- McNutt M. Improving scientific communication. Science. 2013;342:13.
- 2. Perrin WF. In search of peer reviewers. *Science*. 2008;319:32.
- 3. Zucker RS. A peer review how-to. Science. 2008;319:32.
- Iyengar R, Diverse-Pierluissi MA, Jenkins SL, Chan AM, Devi LA, Sobie EA, Ting AT, Weinstein DC. Integrating content detail and critical reasoning by peer review. Science. 2008;319:1189–90.
- Salisbury MW. Is peer review broken? Genome Technology. 2009;38–45.
- 6. Metz MA. Rewarding reviewers. *Science*. 2008;319:1335.
- 7. Marchionini G. Rating reviewers. Science. 2008;319:1335–36.

# Successfully navigating the human subjects approval process

MaryAnn Cugini, MHP, RDH

In order to successfully navigate the human subject approval process in clinical or behavioural research, one needs a good understanding of the ethical principles guiding the conduct of research involving human subjects. Federal and international codes and guidelines frame the context of ethical research. These codes and guidelines include The Nuremberg Code (1949),¹ the Declaration of Helsinki (1964–2000),² The Belmont Report (1979),³ Council for International Organizations of Medical Sciences (CIOMS) and World Health Organization (WHO) International Guidelines (1993, 2002),⁴ and the International Conference on Harmonization: Good Clinical Practice Guidance (ICH/GCP, EU, 1996).

There are 3 ethical principles that guide all research involving human subjects: beneficence, justice, and respect for persons.<sup>3,4</sup>

- Beneficence refers to the ethical obligation to maximize benefits and minimize harm. In effect "do no harm." Assessment of risk falls under this principle. Risk in this context is defined as the probability that certain harm will occur to subjects from participation in research. It is the obligation of investigators to minimize this potential by selecting optimal study designs and interventions for their research.
- Justice is the ethical obligation to treat each person (population) equitably and equally. In this principle, the benefits and burdens or risks of research to participants and populations should be distributed fairly among diverse populations. Justice protects vulnerable populations from exploitation and protects of the rights and welfare of vulnerable persons.
- Respect for Persons incorporates 2 ethical considerations: respect for autonomy and protection for persons with reduced autonomy. Autonomy refers to a person's ability to make sound decisions. In research, an autonomous person must be able to consider the potential harms and benefits, analyse the risks associated with the proposed research, and make a decision in his or her own best interest. This autonomy includes the ability to read and understand the informed consent document.

In 2000, Emanuel, Wendler, and Grady proposed a framework of 7 ethical principles for clinical research studies, believing that informed consent is not sufficient to ensure ethical research. Expanding on the 3 basic principles described above, this framework adds the principles of social or scientific value, meaning that some enhancement of health or knowledge must be derived from the research, and scientific validity, meaning that the proposed research has a rigorous scientific methodology including statistical tests that produce reliable and valid data.

In the US, the Office for Human Research Protection (OHRP) in the Department of Health and Human Services (HHS) provides leadership and structure for overseeing the rights and welfare of subjects participating in research conducted or supported by the HHS. These guidelines and policies are published in the Code of Federal Regulations (CFR) 45 CFR part 46. The Food and Drug Administration (FDA) regulates human subjects in clinical investigations involving drugs, biological products, and medical devices. FDA regulations are published in 21 CFR parts 50, 56, 312, and 812, covering not only protection of human subjects, but also regulations for Institutional Review Boards (IRB) and other areas in the review process.

Most academic institutions have ethics or human subjects committees that review projects involving the participation of human subjects as research subjects for both behavioural and interventional studies. Independent, central IRBs also exist to serve those companies or investigators not affiliated with an academic or medical institution. IRBs such as the Western Institutional Review Board (<a href="https://www.wirb.com">www.wirb.com</a>) and the New England Institutional Review Board (<a href="https://www.neirb.com">www.neirb.com</a>) may review pharmaceutical or clinical protocols for studies conducted in private practice.

Is it research? A first step in determining the need for IRB review is to decide if in fact the proposed project is research and then if it is research involving humans. The US OHRP (www.ohrp.gov) provides a series of decision trees to assist investigators in understanding human subject regulations (http://www.hhs.gov/ohrp/policy/checklists/index.html). These decision trees list the categories under which a research project may be exempt from IRB review and are a good resource for the investigator in planning for IRB review. Exempt categories for research can include

<sup>© 2014</sup> American Dental Hygienists' Association & The Canadian Dental Hygienists Association

research involving educational tests, survey procedures or observation of public behaviour, and research involving the collection or study of existing data, documents, records or pathological or diagnostic specimens. A primary reason for the exemption is that the subjects involved in the research cannot be identified, meaning there are no personal identifiers that can link the data to the research subject. IRB submission is still required and final determination of exemption is decided by the IRB; in some institutions this determination is made by the Scientific Review Officer.

It is the responsibility of the IRB to review non-exempt research proposals prior to any human involvement in the research. An IRB has the authority to approve, require modifications or disapprove all research activities. (\$45 CFR 46.109)

- Approval: If the IRB has approved the research involving human subjects, the research may commence once all other organizational and/or local approvals have been secured. IRB approval is granted for a limited period of time, not exceeding one year, which is noted in the approval notification letter.
- Requires Modification(s): If the IRB requires modifications to secure approval, the notification letter will outline specific revisions to the human research protocol and/or study materials, e.g., consent form. Human research may not commence until the IRB grants final approval. If the Principal Investigator accepts the required modifications, she or he should submit the revised materials to the IRB within the timeframe specified. If all requested modifications are made, the IRB will issue a final approval notification letter after which time the human research can begin.
- Deferral/Disapproval: If the IRB defers or disapproves the human research, the IRB will provide a statement of the reasons for this decision. Deferral or Disapproval means that the human research, as proposed in the submission, cannot be approved and the IRB was unable to articulate specific modifications that, if made, would allow the human research to be approved. In most cases, if the IRB's reasons for the deferral or disapproval are addressed in a modification, the human research can be approved. In all cases, the Principal Investigator has the right to address his or her concerns to the IRB directly at an IRB meeting and/or in writing.

One of the major areas assessed by the IRB when reviewing a research protocol is the potential risk to the subjects from their participation. As mentioned previously, when discussing the ethical principle of beneficence, it is incumbent on the investigator to minimize potential risk. Some research will by its nature involve more than

minimal risk. In this instance, a risk/benefit analysis is presented to the IRB to assist the review process. A second focus of IRB review is the informed consent document. This document is assessed to ensure that it contains the elements for consent as determined by the regulations and ethical guidelines: purpose of the study, risks and benefits associated with participation, alternatives to participation, confidentiality, compensation, a statement of the right to refuse participation at any time without penalty, and a person to contact if they have questions about their participation or the research. In addition, the consent form should be written in such a manner that it is understandable by a person who can read at the 8th grade level in their native language.

Human Subject Protection Training serves as the initial guidance for new investigators conducting research involving human subjects. Institutions provide this training, and there are online courses available as well. Documentation of Human Subject Protection Training by the investigator and those involved in the project is needed for submission to the IRB. This training provides the investigator with a basic understanding of the current regulatory and ethical information. Topics include the basics of IRB regulations and the review process, assessing risk to participants, avoiding group harms, conflicts of interest, and cultural competence. Also included is information on FDA-regulated research, genetic research, HIPAA-regulated research, informed consent, international research, Internet research, records-based research, research in schools, research with protected populations, and research with vulnerable subjects, unanticipated problems and reporting, and students in research. Web-based training can be found on the National Institutes of Health (https://phrp. nihtraining.com) and private educational websites such as the Collaborative Institutional Training Initiative (CITI) at the University of Miami (www.citiprogram.org).

Often considered daunting, obtaining review from an IRB for research involving human subjects can be a collaborative effort. The IRB can provide guidance and direction to the investigator, allowing her or him to conduct valuable research with the subject's welfare and well-being at the forefront.

#### References

- 1. The Nuremberg Code. JAMA. 1996;276:1691.
- World Medical Association. Declaration of Helsinki. JAMA. 1997;277:925–26.
- National Commission for the Protection of Human Subjects of Biomedical and Behavioral Research. The Belmont report. Washington, DC: US Government Printing Office; 1979.
- Council for International Organizations of Medical Sciences. International ethical guidelines for biomedical research involving human subjects. Geneva, Switzerland: CIOMS; 1993.
- Emanuel EJ, Wendler D, Grady C. What makes clinical research ethical? JAMA. 2000;283(20):2701–11.

# Data management 101: How to construct and maintain a usable dataset

R Curtis Bay, PhD

We advance our understanding of the human condition by asking questions. In dentistry, these questions are best answered through formulation of hypotheses that allow us to test the validity (truthiness) of one possible answer against others. Simply put, "This new treatment is better than what we have always used" or it is not.

Clinical questions arise naturally in the practice of clinical dentistry. Frequently, they are based on the desire to use the best available practices and procedures to optimize care for patients. Answers to clinical questions are readily available in the numerous dental journals and online content that have proliferated over the past few decades using an evidence-based approach to dentistry. Much of the evidence is trustworthy. Much of it is not. The best and most trustworthy evidence is investigator-initiated; that is, arising from clinical practice and initiated by those who seek a truthful answer, untainted by financial interest. Of course, trustworthy research is the product of sound scientific methodology. Fundamental to sound methodology is the construction of a consistent and replicable plan for data acquisition, recordation, and analysis.

This paper focusses on the basic requirements for designing, constructing, and maintaining a dataset collected in the course of conducting a research study. The nature of data and how data serve the purpose of research, including the various types or "qualities" of data that may be collected, are also discussed. Some types of data (interval and ratio-level) are more informative than others (ordinal and nominal data). It is almost always best to collect the most informative type of data that can practicably be collected. Data can always be "dumbed down" by recoding, but it is very hard to "smarten-up" data once it has been collected.

Statisticians tend to like numbers and information that comes in the form of numbers. Statistical software programs are designed to analyse numbers. This session shared methods to codify information in order to make datasets more amenable to statistical analysis. Examples included Male as "1"; Female as "2"; Amalgam as "1"; Composite as "2"; Glass Ionomer as "3."

Very importantly, the discussion during the session included strategies about how best to communicate with the project statistician. Researchers should initiate communication with a statistician before and after data collection forms are designed; before these forms are used;

after data entry has started and before it is completed; during the statistical analysis; and after it is finished. An open line of communication with the statistician will help to ease frustration and avoid headaches for all parties involved in the process.

Along with the data, the researcher should present the statistician with a "data map," or "dictionary" indicating explicitly what each variable is, the scale on which it was collected, and what the data elements mean. Specifically, what does a "1" mean in an Excel column labeled "Gender"? A "3" which is intended to represent an ordered category (3 out of 5 on a preference scale) will be treated very differently from a "3" reflecting a nominal category (e.g., glass ionomer). The researcher should formally document the meaning associated with each number in a written form: Word and Excel work well. It is poor form to hand a statistician handwritten notes with multiple deletions and corrections or to convey this information orally. Doing so may result in forgotten or lost communication, and the potential downgrade in priority of the project.

Find out early on if the analysis planned for the dataset requires a "wide" or "long" format. These are very different, and converting one to the other may be tedious. Simple, one-observation-per-subject datasets are straightforward: one line per subject, column headings in the first row. If the analyst is planning a mixed-effects treatment of the data, repeated measures on each subject are typically best treated in a one-observation-per-row format, with a unique identifier for each subject repeated across rows (a "long" format). However, some analyses (e.g., repeated measures ANOVA) require that all information, across all observations for a single subject, be entered in one row: a "wide" format.

In a "long" dataset, one or more variables must be included indicating how the multiple rows for one subject differ from one another. If row 1 is for a baseline visit, row 2 is the first follow-up, and row 3, end-of-trial, then a column must be created to convey this information. It might be labeled "Visit." This information, of course, must be included in the data map.

Each cell in a spreadsheet can include only one piece of information. If the subject indicates that he is White, African American, and Hispanic, this requires 3 columns in the spreadsheet. The statistical software, on import of the spreadsheet, will interpret a cell entry of "1 2 5" as text,

Professor of Biostatistics, AT Still University, Mesa, Arizona, USA

<sup>© 2014</sup> American Dental Hygienists' Association & The Canadian Dental Hygienists Association

rather than a series of numbers. If a subject is asked to list the years in which he has had restorative dental work performed, and he lists 5 years, this requires 5 columns in the spreadsheet. Worst are the "check all that apply" formatted questions. A separate column must be included for every possible response. An endorsement of a category equals "1"; a non-endorsement should be coded as "0."

Missing data should be explicitly coded as such; not with the word "missing," but with a numeric value that could not possibly be valid for a given variable. As an example, "99" entered as a value for a Likert-type variable scored 1 to 7 is an invalid entry, and must be flagged as "missing" by the analyst. Once "99" is defined as "missing," the statistical software will ignore that particular observation in subsequent analyses. Missing values should appear in the data map so that the analyst can define them as such before beginning the analysis. Again, do not type "missing" into a column that is defined as a numeric field. The data will be imported as text, rather than numeric, and will require conversion before the analysis proceeds.

Having analysed data for over 2,000 projects during 12 years at an academic medical centre, and another 10 years at a dental, medical, and ancillary health sciences university, I issue this plea: CHECK AND CLEAN YOUR DATA BEFORE GIVING IT TO YOUR ANALYST!

I have re-run hundreds of analyses because the researcher failed to check his data before giving it to me. The analysis is completed; the output is sent to the researcher; we meet to go over the results. "Whoops! Those should be '7s,' not '6s." Or, "Those values aren't possible for that variable." "Sorry, I should have checked my data more carefully. Would you mind re-running all of these

analyses after fixing my mistakes?" Ask your analyst to run a set of *descriptive* statistics on the dataset, including means, standard deviations, frequencies, minima and maxima so that the numbers can be reviewed before the actual analysis begins.

And, as an aside, in spite of the fact that the popular press insists upon making "data" singular, as in "The data shows that...," the word "data" is not singular, but plural. The singular form is "datum." When communicating with a statistician, nothing will mark you as unsophisticated as readily as asking him or her "what the data shows." Asking what the data "show" will immediately convey that you are "adept" with numbers, which will gain the statistician's respect and admiration.

In addition to a discussion of the fundamentals of data preparation, advantages and disadvantages of using databases rather than spreadsheets to capture research data were explored during the session. Database software offers the potential for more security than software conventionally used for spreadsheets, and is highly customizable. It also requires considerably more skill to navigate, especially during the setup phase. In the case of complex datasets, with one-to-many relationships and/or highly sensitive content, databases may be worth the extra effort.

The session included a discussion of Internet-based data collection systems, such as SurveyMonkey®, Qualtrics, and REDCap™ (Research Electronic Data Capture), noting the highlights and lowlights of each. Finally, a quick overview of Microsoft® Excel (spreadsheet), SPSS (statistical software), and Microsoft® Access (database) was provided, with a demonstration of how each may be used for research data collection and analysis.

#### POSTER SESSION: TOPICS AND PRESENTERS

#### Access to care

Dental hygienist attitudes concerning willingness to volunteer care for the underserved population *Lynn A Marsh, EdD, RDH* 

Farmingdale State College, USA

University of Maryland School of Dentistry, dental hygiene students and interprofessional education in HIV: Involvement in the Institute of Human Virology's JACQUES Initiative (JI), University of Maryland School of Medicine

Marion C Manski, MS, RDH; Sheryl E Syme, MS, RDH; Jacquelyn L Fried, MS, RDH; Alexandra Reitz, BS; Valli Meeks, DDS, MS, RDH; Sharon L Varlotta, MS, RDH University of Maryland, USA

The association between early childhood caries (ECC), feeding practices, and an established dental home

Erin A Kierce, BA, RDH<sup>1</sup>; Linda Boyd, RD, EdD, RDH<sup>1</sup>; Lori Rainchuso, MS, RDH<sup>1</sup>; Carole A Palmer, EdD, RD, LDN<sup>2</sup>; Andrew Rothman, MS, EIT<sup>3</sup>

<sup>1</sup>Forsyth School of Dental Hygiene, MCPHS University, <sup>2</sup>Tufts University School of Dental Medicine and Friedman School of Nutrition Science and Policy, <sup>3</sup>MCPHS University, USA

#### Snapshot of dental hygiene diversity trends

Andrea L Beall, MA, RDH; Rosemary D Hays, MS, RDH; Lisa B Stefanou, MPH, RDH; Cheryl M Westphal Theile, EdD, RDH

New York University College of Dentistry, USA

Geographic comparisons of Washington state nontraumatic dental complaint emergency department patients

Jacqueline A Juhl, MSDH candidate, RDH; Ellen J Rogo, PhD; JoAnn Gurenlian, PhD, RDH Idaho State University, USA

#### Gender differences in masticatory difficulty in elderly Koreans

Yeun-Ju Kim, BA, RDH<sup>1</sup>; Won-Gyun Chung, DDS, PhD<sup>1</sup>; Yang-Hee An, RN, HCNS, PhD<sup>2</sup>; Chun-Bae Kim, MD, MPH, PhD<sup>3</sup>; Nam-Hee Kim, MPH, PhD, RDH<sup>1</sup>

<sup>1</sup>Department of Dental Hygiene, <sup>2</sup>Department of Nursing Science, <sup>3</sup>Department of Preventive Medicine, Yonsei University, Korea

Attitudes, behaviours, and needs of team dentists

Lesley A McGovern, BS, MS candidate, RDH; Ann E Spolarich, PhD, RDH

Herman Ostrow School of Dentistry, University of Southern California, USA

#### Basic science

Comparative anti-gingivitis efficacy of oscillation-rotation electric toothbrush versus a manual toothbrush Andrea Johnson, BS, RDH<sup>1</sup>; Malgorzata A Klukowska, DDS, PhD<sup>1</sup>; Neresh C Sharma, DDS, MS<sup>2</sup>; Julie M Grender, PhD<sup>1</sup>; Erin Conde, BS<sup>1</sup>; Pam Cunningham, BA<sup>1</sup>; Jimmy G Qaqish, BA<sup>2</sup>

<sup>1</sup>Procter & Gamble, USA; <sup>2</sup>Bio-Sci Research Canada, Ltd, Canada

Effects of aromatase inhibitors on alveolar bone loss among postmenopausal women with breast cancer

Iwonka T Eagle, BSDH, RDH; Erika Benavides, DDS, MS; Robert M Eber, DDS, MS; Marita R Inglehart, PhD; Catherine H Van Poznak, MD; L Susan Taichman, MPH, PhD, RDH

University of Michigan School of Dentistry, USA

Gingival abrasion and recession in manual and power brush users

B Jordan, MS, RDH; NAM Rosema; J Grender, PhD; E Van Der Sluijs; SC Supranoto; GA Van Der Weijden Procter & Gamble Company, USA

Meta-analysis of oral safety data for 0.454% stannous fluoride sodium hexametaphosphate dentifrice

Rebecca VanHorn, BA, RDH; Tao He, DMD, PhD; Matthew L Barker, PhD; Melanie C Miner, BS; Ghebre Tzeghai, PhD; Robert W Gerlach, DDS, MPH

Procter & Gamble, USA

#### Clinical dental hygiene practice

Views of dental providers on primary care coordination Shirley Birenz, MS, RDH; Mary E Northridge, MPH, PhD; Danni Gomes, BS, RDH; Cynthia Golembeski, MPH; Ariel Port, DMD; Janet Mark, MA; Donna Shelley, MD, MPH; Stefanie L Russell, DDS, MPH

New York University College of Dentistry, USA

Gingival bleeding and oral hygiene of women with von Willebrand Disease

Stefanie Marx, BSDH, RDH; Jill Bashutski, DDS, MS; Karen Ridley, MS, RDH; Mark Snyder, DDS; L Susan Taichman, MS, MPH, PhD, RDH University of Michigan, USA

Diabetes detection: A new intraoral screening approach in the dental setting

Lindsey Cohen Vine<sup>1</sup>; Joanna Pitynski<sup>1</sup>; Rosemary Hays, MS, RDH<sup>1</sup>; Dianne Sefo, BA, RDH<sup>1</sup>; Mary T Rosedale, PhD, PMHNP-BC<sup>2</sup>; Shiela M Strauss, BS, MA, PhD<sup>2</sup>

<sup>1</sup>College of Dentistry, <sup>2</sup>College of Nursing, New York University, USA

The frequency of dietary advice provision in a student dental hygiene clinic: A retrospective cross-sectional study

Johanna Franki, BOH, BHSc(Hons); Melanie J Hayes, BOH, BHSc(Hons), PhD; Jane A Taylor, BDS, MScDent, PhD The University of Newcastle, Australia

#### Education

Formative and summative clinical assessment: The student perspective

Linda D Boyd, RD, EdD, RDH; Kristeen R Perry, MSDH, RDH Forsyth School of Dental Hygiene, MCPHS University, USA

A pilot study to determine impact of germ simulation on standard precaution compliance in dental hygiene students

Susan L Tolle, BSDH, MS; Joyce M Flores, MS, RDH; Leslie A Mallory, BSDH, MS; Vivienne A Parodi, RN, DSN Old Dominion University, USA

An analysis of faculty perceptions on assessment methods utilized to evaluate student competency in dental hygiene

Kristeen R Perry, MSDH, RDH; Linda D Boyd, RD, EdD, RDH; Debra November-Rider, MSDH, RDH; Heather Brown, MPH, RDH

Forsyth School of Dental Hygiene, MCPHS University, USA

A survey of clinical faculty calibration in dental hygiene programs

Nichole L Dicke, MS, RDH<sup>1</sup>; Kathleen O Hodges, MS, RDH<sup>2</sup>; Ellen J Rogo, PhD, RDH<sup>2</sup>; Beverly J Hewett, RN, PhD<sup>2</sup> <sup>1</sup>Indiana University-Purdue University, <sup>2</sup>Idaho State University, USA

A faculty development program to enhance dental hygiene distance education: A pilot study

Vicki J Dodge, EP, MS, RDH; Denise M Bowen, MS, RDH; Kristin H Calley, MS, RDH; Teri Peterson, EdD Idaho State University, USA

Using multiple mini interviews to identify noncognitive attributes for dental hygiene admissions

Jacqueline J Freudenthal, MHE, RDH Idaho State University, USA

Relevance of a workshop to prepare for dental hygiene clinical boards

Marie R Paulis, MSDH, RDH University of Bridgeport, USA

A comparison of associate and bachelor degree-seeking students on self-perceptions of senior dental hygiene students as health educators

*Deborah L Dotson, PhD, RDH*East Tennessee State University, USA

Dental hygienists' perception of preparation and use for ultrasonic instrumentation

Joanna Asadoorian, PhD, RDH<sup>1</sup>; Dani Botbyl, RDH<sup>2</sup>; Marilyn J Goulding, MOS, RDH<sup>3</sup>

<sup>1</sup>University of Manitoba, <sup>2</sup>Dentsply Canada Ltd., <sup>3</sup>Niagara College, Canada

Teaching dental hygiene students to utilize the logic model for community outreach programs

Karen M Portillo, MS, RDH; Ellen Rogo, PhD, RDH Idaho State University, USA

The effects of a legislative advocacy project on dental hygiene students' knowledge, values, and actions *Leciel K Bono, BS, RDH-ER*<sup>1</sup>; *Ellen J Rogo, PhD, RDH*<sup>1</sup>;

*Kathleen Hodges, MS, RDH*<sup>1</sup>; *Teri Peterson, EdD*<sup>2</sup> <sup>1</sup>Department of Dental Hygiene, <sup>2</sup>Office of Research, Idaho State University, USA

Dental hygiene undergraduate student specialty practicum clinic: Medical and dental complexity of clients

Lindsay Marshall, RDH; Rachel Haberstock; Sharon Compton, PhD, RDH; Minn Yoon, PhD University of Alberta, Canada

Local anesthesia training model improves confidence and reduces anxiety in students

Anjum Shah, BSDH, MS, RDH; Tammy K Swecker, BSDH, MEd, RDH; Joan M Pellegrini, MS, PhD, RDH; Al M Best, PhD Virginia Commonwealth University School of Dentistry, USA

An integrated approach in teaching microbiology to dental hygiene students

Laura Mueller-Joseph, EdD, RDH; Robert Elgart, PhD State University of New York at Farmingdale, USA

Enhanced learning during the dental hygiene process of care

Cynthia Howard, MS, RDH; Andrea Beal, MS, RDH; Shirley Birenz, MS, RDH; Cheryl Westphal Theile, EdD, RDH; Robert Davidson, DDS, PhD
NYU College of Dentistry, USA

Online course evaluations: Program directors' and students' knowledge, beliefs, and practices of online course evaluations from 100% online dental hygiene education

JoAnn M Marshall, CDA, MSDH, RDH Fones School of Dental Hygiene, University of Bridgeport, USA

#### Health behaviours

Systematic review of medical providers' knowledge and attitude towards oral health screenings for children *Denise M Claiborne, BSDH, MS, PhD candidate; Deanne Shuman, BSDH, MS, PhD*Old Dominion University, USA

Motivational interviewing: Assessment of dental hygiene students' perceptions of importance in using and confidence in applying

Angela J Mills, BSDH, RDH; Wendy E Kerschbaum, MA, MPH, RDH; Philip S Richards, DDS, MS; Gail A Czarnecki, DDS; Anne E Gwozdek, BA, MA, RDH University of Michigan, USA

The role of technologies in promoting periodontal health *Mário R Araújo, MPsych, RDH; Cristina A Godinho, MA; Maria-João Alvarez, PhD*Universidade de Lisboa, Portugal

#### Health literacy/Cultural competency

Avatar-mediated practice scenarios to evaluate crosscultural knowledge and understanding

Tara Newcomb, MS, RDH; Joyce Flores, MS, RDH; Amy Adcock, PhD; Brett Cook, MS; Laurie Craigen, PhD, LPC Old Dominion University, USA

#### Occupational health

Radiographic imaging for disaster victim identification (DVI) in dental hygiene

Ann M Bruhn, BSDH, MS; Tara L Newcomb, BSDH, MS Old Dominion University, USA

Musculoskeletal disorders: Does operator positioning or use of ergonomic devices matter?

Beckie M Barry MEd, RDH<sup>1</sup>; Ann E Spolarich, PhD, RDH<sup>2</sup> <sup>1</sup>University of Mississippi Medical Center, <sup>2</sup>University of Southern California, USA

Dental radiographic prescribing practices: Survey of Illinois dental hygienists

Kathleen B Muzzin, MS, RDH¹; Diane J Flint, DDS, MS¹; Emet Schneiderman, PhD¹; Frieda A Pickett, RDH, MS² ¹Texas A&M University, Baylor College of Dentistry, ²Idaho State University, USA

#### **Technology**

Efficacy of Total Mouthwash compared to Pro-Health and placebo mouthwash

B Stewart<sup>1</sup>; M Morrison<sup>1</sup>; J Miller<sup>1</sup>; J Chung, DMD, MPH<sup>1</sup>; S Pilch<sup>1</sup>; AR Elias-Boneta<sup>2</sup>; R Ahmed<sup>2</sup>

<sup>1</sup>Colgate—Palmolive Technology Center, USA; <sup>2</sup>University of Puerto Rico School of Dental Medicine, Puerto Rico

Clinical investigation of whitening efficacy on Colgate optic white dentifrice

AR Elias-Boneta<sup>1</sup>; LR Mateo<sup>2</sup>; E Delgado, DDS, MSc<sup>3</sup>; YP Zhang<sup>3</sup>; S Miller<sup>3</sup>

<sup>1</sup>Dental Research Associates, Inc., Puerto Rico; <sup>2</sup>LRM Statistical Consulting, LLC, USA; <sup>3</sup>Colgate—Palmolive Technology Center, USA

Efficacy of Total Mouthwash compared to Listerine and placebo mouthwash

P Chaknis<sup>1</sup>; J Miller<sup>1</sup>; M Morrison, PhD<sup>1</sup>; S Pilch<sup>1</sup>; B Stewart<sup>1</sup>; AR Elias-Boneta<sup>2</sup>; R Ahmed<sup>2</sup>

<sup>1</sup>Colgate—Palmolive Technology Center, USA; <sup>2</sup>University of Puerto Rico School of Dentistry, Puerto Rico<sup>2</sup>

In vitro stain prevention efficacy of commercially available whitening dentifrices

H Strotman, MS; VP Maloney; S Chopra Colgate—Palmolive Technology Center, USA

#### **ORAL FREE PAPERS: TOPICS AND PRESENTERS**

Access to care

Effects of power toothbrushing on caregiver compliance and oral and systemic inflammation in a nursing home population

Salme E Lavigne, MSDH, PhD candidate, RDH; Malcolm B Doupe, PhD; Anthony M Iacopino, DMD, PhD; Salah Mahmud, MD, PhD; Lawrence Elliott, MD, MSc University of Manitoba, Canada

Transforming the culture of oral care in long-term care *Mary F Bertone, BScDH, RDH*University of Manitoba, Canada

Oral cancer awareness among community-dwelling senior citizens in Illinois

Ewa Posorski, MS, RDH¹; Linda Boyd, RD, EdD, RDH²; Lori J Giblin, MS, RDH²; Lisa Welch, BS, MSDH, RDH³¹Harper College School of Dental Hygiene, ²Forsyth School of Dental Hygiene, MCPHS University, ³Dixie State University, USA

The integration of dental hygienists as part of the primary healthcare team: A strategic analysis of the barriers to direct dental service delivery by federally qualified healthcare facilties

Trisha M Johnson, MHA, RDH University of Southern Indiana, USA

Oral health knowledge of eating disorder treatment providers

Lisa Bennett Johnson, MSDH, RDH; Linda D Boyd, RD, EdD, RDH; Lori Rainchuso, MS, RDH

Forsyth School of Dental Hygiene, MCPHS University, USA

A comparison of dental hygienists' and dentists' clinical and telehealth screening for dental caries in urban children

Susan J Daniel, PhD, RDH Old Dominion University, USA

#### Basic science

Identification and characterization of novel human papillomaviruses in oral cancers

Juliet Dang, PhD candidate, MS, RDH<sup>1</sup>; Nancy B Kiviat, MD<sup>1</sup>; Qinghua Feng, PhD<sup>1</sup>; Stephen Hawes, PhD<sup>1</sup>; Greg Bruce, PhD<sup>2</sup>

<sup>1</sup>University of Washington, <sup>2</sup>Seattle Children's Research Institute, USA

#### Clinical dental hygiene practice

Exploring dental hygiene clinical decision making: A mixed methods study of potential organizational explanations

Joanna Asadoorian, PhD, RDH<sup>1</sup>; Evelyn L Forget, PhD<sup>1</sup>; Mahmoud Torabi, PhD<sup>1</sup>; Lesley F Degner, RN, PhD, FCAHS<sup>1</sup>; Joan Grace, PhD<sup>2</sup>

<sup>1</sup>University of Manitoba, <sup>2</sup>University of Winnipeg, Canada

## Efficacy of novel brush on paste "MI Paste Plus One Step"

Annette Scheive, MS, RDH<sup>1</sup>; Linda Belllisario, BS, RDH<sup>1</sup>; Gina Durkin<sup>1</sup>; Sayako Hotta, PhC, DH<sup>2</sup>; Takuya Sato<sup>2</sup>; Yoko Ishihara<sup>2</sup>; Tomohiro Kumagai<sup>2</sup>

<sup>1</sup>GC America, USA; <sup>2</sup>GC Corporation, Japan

An in vitro comparison of the effects of various airpolishing powders on enamel and selected esthetic restorative materials

Caren M Barnes, MS, RDH; David A Covey, DDS, MS; Hidehiko Watanabe, DDS, MS

University of Nebraska Medical Center College of Dentistry, USA

Utilization of an American Diabetes Association adopted diabetes risk survey to identify patients at increased risk for type 2 diabetes mellitus in asymptomatic patients *Lori J Giblin, MS, RDH; Lori Rainchuso, MS, RDH* Forsyth School of Dental Hygiene, MCPHS University, USA

Capability of a dental hygienist to perform a clinical oral diagnosis in various settings: A multilevel analysis Kelly T Williams, CDA, MSDH, RDH; Joyce M Flores, MSDH, RDH

Old Dominion University, USA

Soft-rubber-interdental-cleaner compared to an interdental brush on plaque/gingivitis/gingival abrasion DE Slot, MSc, RDH; D Ekkelboom, BOH, RDH; E Van Der Sluijs, BOH, RDH; SC Supranoto, BOH, RDH; GA Van Der Weijden, PhD

Academic Centre for Dentistry Amsterdam, The Netherlands

Effect of chemotherapeutic agents and mechanical tongue cleaning on morning bad breath

Eveline Van Der Sluijs, BOH, RDH; Dagmar E Slot, MSc, RDH; Sam C Supranoto, BOH, RDH; Fridus A Van Der Weijden, PhD

Academic Centre for Dentistry Amsterdam, The Netherlands

Oral and/or peri-oral piercings are not without risks!

Nienke L Hennequin-Hoenderdos, BOH, CRC, RDH; Dagmar

E Slot, MSc, RDH; Fridus A Van Der Weijden, PhD

Academic Centre for Dentistry Amsterdam, The Netherlands

#### Education

Linking dental hygiene admissions criteria to licensure examination pass rates

Tammy R Sanderson, MSDH, RDH<sup>1</sup>; Marcia H Lorentzen, MSEd, EdD, RDH<sup>2</sup>

<sup>1</sup>The Ohio State University, <sup>2</sup>Fones School of Dental Hygiene at the University of Bridgeport, USA

An evaluation of the effects of blended learning pedagogy on student learning outcomes

*Luisa Nappo-Dattoma, RD, EdD, RDH* Farmingdale State College, USA

Factors associated with clinical skill remediation in dental hygiene education programs

Donna F Wood, MS, RDH<sup>1</sup>; Tanya V Mitchell, MS, RDH<sup>2</sup>; Lorie A Holt, MS, RDH<sup>2</sup>; Bonnie G Branson, PhD, RDH<sup>2</sup> <sup>1</sup>University of Oklahoma, <sup>2</sup>University of Missouri–Kansas City, USA

## Current issues of community dental hygiene practice education in Korea

Nam-Hee Kim, MPH, PhD, RDH<sup>1</sup>; Yang-Keum Han, MD, RDH<sup>2</sup>; Young-Kyung Kim, MPH, RDH<sup>3</sup>; Hyun-Ju Lim, MPH, PhD, RDH<sup>4</sup>; Yang-Ok Kown, MPH, PhD, RDH<sup>5</sup>; Han-Mi Kim, BA, RDH<sup>6</sup>; Yeun-Ju Kim, BA, RDH<sup>1</sup>; Jeong-Ran Park, PhD, RDH<sup>7</sup>

<sup>1</sup>Wonju College of Medicine, Yonsei University, <sup>2</sup>Daejeon Health Sciences College, <sup>3</sup>Chungcheong University, <sup>4</sup>Dongju College, <sup>5</sup>Sasang-gu Public Health Center, <sup>6</sup>Hoengseonggun Public Health Center, <sup>7</sup>Baek seok University, Korea

#### E-model of online learning communities

Ellen J Rogo, PhD, RDH; Karen M Portillo, MS, RDH Idaho State University, USA

Assessing the cultural competence/faculty development needs among Florida's allied dental faculty

Linda S Behar-Horenstein, PhD¹; Frank A Catalanotto, DMD¹; Cyndi W Garvan, PhD²; Yu Su, MEd candidate³; Xiaoying Feng, doctoral student³

<sup>1</sup>College of Dentistry, <sup>2</sup>College of Nursing, <sup>3</sup>College of Education, University of Florida, USA

The impact of clinicians' interpersonal skills: Differences between dentally anxious and non-anxious patients *Laura J Dempster, MSc, PhD, RDH* University of Toronto, Canada

Guiding dental hygiene students in creating employment e-portfolios that can help hygienists find jobs Sharon L Mossman, EdD, RDH Delaware Technical Community College, USA

Theory analysis of the dental hygiene human needs model *Laura L MacDonald*, *BScD(DH)*, *MEd* University of Manitoba, Canada

Dental hygiene student practicum experiences in a hospital-based dental clinic *Minn N Yoon, PhD; Sharon M Compton, PhD, RDH* University of Alberta, Canada

#### Health behaviours

Association between cigarette and electronic cigarette use and perceptions of risks in urban high school males: A pilot cross-sectional study

Elizabeth T Couch, MS, RDH; Benjamin W Chaffee, DDS, MPH, PhD; Stuart A Gansky, DrPH; Gwen Essex, MS, EdD, RDH; Margaret M Walsh, MS, MA, EdD, RDH University of California, San Francisco, USA

Brush off! Promoting oral hygiene behaviours with a game

Joyce M Flores, MS, RDH<sup>1</sup>; Traci Leong, PhD<sup>2</sup>; Stella Lourenco, PhD<sup>2</sup>; Dov Jacobson<sup>3</sup>; Jesse Jacobson<sup>3</sup>; Stephanie Chergi<sup>3</sup>; RL Jacobson, DDS<sup>3</sup>

 $^1\text{Old}$  Dominion University,  $^2\text{Emory}$  University,  $^3\text{Games}$  That Work®, USA

#### Health literacy/Cultural competency

Cultural competence curriculum: Are we there yet? Cheryl M Westphal Theile, EdD, RDH New York University, USA

Racial/ethnic, cultural, and linguistic diversity among the dental hygiene students

Anna Matthews, MS, RDH; Susan Davide, MS, MSEd, RDH; Anty Lam, MPH, RDH

New York City College of Technology, City University of New York

Iatro-compliance: An unintended consequence of excessive autonomy in long-term care facilities

Melanie V Taverna, MSDH, RDH; Carol Nguyen, MS, RDH; Rebecca Wright, MS, RDH; James W Tysinger, PhD; Helen M Sorenson, MA, RT

University of Texas Health Science Center at San Antonio, USA

#### Occupational health

The effect of stainless steel vs silicone dental instrument handles on hand strength and comfort *Melanie J Hayes, BOH, BHSc(Hons), PhD*The University of Melbourne, Australia

#### **Technology**

Teledentistry-assisted affiliated practice dental hygiene Fred F Summerfelt, AP, MEd, RDH Northern Arizona University, USA

PlasmaDent: Advances in plasma medicine provides promise for applications in dentistry *Gayle B McCombs, MS, RDH* Old Dominion University, USA



## Scientific Editor—Canadian Journal of Dental Hygiene

Three-year term (November 2015 - November 2018)

## The Canadian Journal of Dental Hygiene (CJDH) is seeking a new Scientific Editor to begin in November 2015.

CJDH is the quarterly, peer-reviewed journal of the Canadian Dental Hygienists Association (CDHA) and is a leading publication in the field of oral health research in Canada. Articles in French and English that touch on all aspects of oral health research, including clinical practice, education, health promotion, theory, and professionalism, are welcomed from clinicians, researchers, and educators.

The Scientific Editor is responsible for the editorial philosophy of the journal, its policies and promotion, as well as the recruitment of Editorial Board members. He or she also serves on CDHA's Research Advisory Committee.

In addition, the Editor helps to identify leading experts to review manuscript submissions, oversees the rigorous peer-review process, assesses reviewer reports, and decides which manuscripts will be published. Administrative support for the manuscript submission, peer review, and revision processes is provided by CDHA; the Scientific Editor receives an annual stipend of \$13,000 paid in quarterly instalments.

The successful applicant will be appointed to the Editorial Board in July 2015 in order to shadow the

outgoing editor for a 6-month period before assuming the full responsibilities of the position. Candidates must have a doctoral degree in a relevant discipline as well as extensive expertise in dental hygiene practice and research, and should hold an academic appointment at a recognized degree-granting Canadian institution. Candidates must also be members of the Canadian Dental Hygienists Association. A working knowledge of French would be an asset.

**Applications:** Please address your application to the CJDH Search Committee by email or post. The job description and Editorial Board terms of reference are available on the CDHA website at www.cdha.ca/jobs.

**Questions:** Please contact Angle D'Aoust, Director of Marketing and Com munications, at adaoust@cdha.ca; 1-800-267-5235, ext. 134.

Deadline: March 1, 2015



### A note from the book review editor

Rae McFarlane, MEd, RDH

Each year many books applicable to dental hygiene practice are published and no one dental hygienist can read them all, yet each book may contain information important to his or her professional development. Book reviews in the *Canadian Journal of Dental Hygiene* (CJDH) are one way for members of the Canadian Dental Hygienists Association and other oral health professionals to discover what publications are available and to efficiently choose which books to read.

In January 2014, I joined the CJDH editorial board as its first book review editor, taking on the responsibility of requesting and receiving titles from publishers and soliciting reviews from experts in the field. Expertise may be defined broadly: the reviewer may be a published author in the field or may have extensive practical experience relating to the subject or themes presented in the book.

If you are invited to review a book or books for the journal, you will be given clear guidelines on the type of review to prepare. Typically, CJDH book reviews are brief, lively, and considered a critique. While they may

vary in tone and style, they all share common features:

- 1. an introduction to the book, author, and topic;
- 2. a concise overview of its contents, including general problems and concepts that the book addresses, as well as a relevant description of the thesis and evidence supporting it;
- 3. a critical assessment of specific sections of the book and the reviewer's reactions to the book as a whole: what is noteworthy, whether or not it is effective or persuasive, and how it enhances understanding the topic or issues at hand. Does it achieve its objective? Are there factual errors or omissions? Does it contribute to the field? Is the book unique?;
- 4. a recommendation on who would best appreciate the book.

This issue of the journal marks the official launch of our new book review section, with the publication below of a review by two dental hygiene colleagues from British Columbia. I hope you enjoy what they have to say.

## What's in Your Mouth? Your Guide to a Lifelong Smile

By Douglas A Terry, DDS

Chicago: Quintessence Publishing Co, Inc; 2014. 48 pp.

ISBN 978-0-86715-650-8

#### Smile! Your Guide to Esthetic Dental Treatment

By Douglas A Terry, DDS

Chicago: Quintessence Publishing Co, Inc; 2014. 54 pp.

ISBN 978-0-86715-667-6

Douglas A Terry is a clinical assistant professor at the University of Texas Health Science Center Dental Branch at Houston, Texas. In addition to his published textbooks on restorative dentistry, he has written three client educational books. What's in Your Mouth? Your Guide to a Lifelong Smile is a sequel to his children's book, similarly titled What's in Your Child's Mouth? The book's purpose is to provide a guide for dental clients on the prevention of oral disease. The second book, Smile! Your Guide to Esthetic Dental Treatment, provides answers to clients' possible questions and illustrates different treatment options to improve one's smile esthetically.

On the cover of *What's in Your Mouth? Your Guide to a Lifelong Smile*, there is an unusually large corner-to-corner image of a mouth and toothbrush, which is not appealing to the eye. In contrast, *Smile! Your Guide to Esthetic Dental Treatment's* cover is eye catching and may prompt a client to pick it up and review.

The written preamble explaining the purpose of both books is easily missed because of the grey font colour superimposed over a grey photo. Tables of contents are absent as well, which is a significant drawback because dental hygienists would find them much easier to use as a guide for their clients, and clients would have greater success in maneuvering from topic to topic, if the books were clearly organized by subject area. In What's in Your Mouth? Your Guide to a Lifelong Smile, the reader floats from one page to another wondering whether he or she is learning about the oral disease or the preventive measures. For example, on the left-hand side of one page the reader learns about chronic periodontal disease and on the right side, demineralization. The same can be said for Smile! Your Guide to Esthetic Dental Treatment, in which the reader will find a description of an overdenture inserted

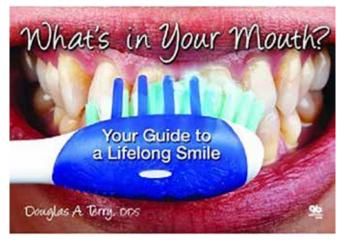
in the middle of several pages describing veneers. Titles are needed to lead the reader into the next oral condition or into the next esthetic treatment being discussed. A concluding page would have been appropriate to sum up the content.

Both books contain images that are either too large or too graphic. There are close ups of mouths showing various states of poor hygiene, dental disease or stages of esthetic treatment. The moustaches found in several photos in Smile! Your Guide to Esthetic Dental Treatment are unappealing. Furthermore, the book has many pictures that clients may find difficult to interpret even with the descriptions provided, especially where implants are concerned. The books are designed with the large photo(s) on the top two-thirds of the page and a written description on the bottom third. The written discussions do correspond to the photos found above. The language is at an appropriate adult reading level. Both books have an adequate number of pages to keep the client's interest. If the books were to be used as educational guides by dental hygienists, then shorter written descriptions would be more appropriate and titles would be a must.

The content of both books appears to be comprehensive. The wide range of preventive oral care is present as is the wide range of esthetic treatment options. Surprisingly, however, in What's in Your Mouth? Your Guide to a Lifelong Smile, the last page on oral cancer does not mention the human papillomavirus (HPV) as one of the potential causes. We were also disappointed that the term "dental professional" was used in the preventive discussions in What's in Your Mouth? Your Guide to a Lifelong Smile. Because this is a book on oral health and the prevention of oral disease, dental hygiene professionals should have been mentioned specifically.

These books could be used by dental hygienists as an educational visual guide or they could be placed in the office waiting area for perusal by clients. However, we do not recommend either of the books because of the absence of a table of contents, which makes it very difficult to maneuver from topic to topic, and the unappealing photographs.

Michelle Blumer, DipDH, RDH, and Connie Goertson, DipDH, RDH, are full-time dental hygienists practising in Cranbrook, British Columbia.



What's in Your Mouth? Your Guide to a Lifelong Smile



Smile! Your Guide to Esthetic Dental Treatment

In support of dental hygiene education research

Dear editor,

This letter is in response to the editorial by Zul Kanji ("The importance of researching dental hygiene education," *Can J Dent Hyg* 48(3):87–89), which was published in the August 2014 issue of the journal.

I was intrigued by Mr. Kanji's editorial and feel compelled to express that I agree with his observations about researching dental hygiene education. We share many of the same sentiments regarding the current state, and future vision, of the dental hygiene profession in Canada. I am also frustrated that the entry-to-practice (ETP) credential in Canada remains a diploma. In addition, I agree that the first step is to start increasing the number of dental hygiene degree programs available in Canada, regardless of the ETP credential.

I fear that dental hygienists are joining the ranks of the precariat. I think many dental hygienists are feeling the same way but may feel uncomfortable with the word precariat, which blends the word "precarious" with "proletariat." I have heard accounts from many clinical dental hygienists that they feel they face a lack of job security and predictability, they often work below employment standards (perhaps no breaks, no lunch, no overtime, no raises, no sick days, etc.), and are forced to accept poor employment standards and ethical standards in order to keep their job. There are stories of billing in excess of services actually performed and the installation of video recording devices in dental operatories. Many dental hygienists have also mentioned they feel that they have become replaceable and therefore highly manipulated. These are just a few anecdotal examples of the labour atrocities that exist for dental hygienists in the clinical arena.

I worked as a dental hygienist with the diploma credential for 13 years before obtaining my dental hygiene degree. Prior to obtaining my dental hygiene degree I felt that I knew everything I needed to know in order to perform my skills as a clinical dental hygienist. It was only through getting my dental hygiene degree that I realized that there is much more to being a dental hygienist than scaling and other clinical skills. I simply did not know what I did not know. In saying this, I realize that there will be resistance and uncomfortable feelings among the members of our profession because practising diploma dental hygienists may falsely believe that they already know everything they need to know.

I strongly believe we need to do whatever research, or next step, is necessary to propel our profession to a degree as the ETP credential. The professionalism of dental hygiene is at stake, and currently we are in a downward spiral. Our profession has an ailment and I believe the prescription starts with advancing the ETP credential to a baccalaureate degree. We can either maintain status quo or try to advance our profession for the betterment of oral health and overall health of Canadians. Right now our state is precariat, whether we like it or not, and historically conditions do not get better for precariats unless they consciously, and actively, work to improve these conditions.

Sincerely, Heather Nelson, BSc(DH), MEd, RDH *Calgary, Alberta* 

#### **EDITOR'S NOTE**

The Journal welcomes letters to the editor in response to recently published articles.

Letters should be no more than 500 words long, and may be submitted via email to scientificeditor@cdha.ca or journal@cdha.ca



#### **CALL FOR ABSTRACTS**

The Canadian Dental Hygienists Association (CDHA) is accepting abstracts in preparation for our 2015 national conference, EXPLORE, in Victoria, British Columbia, October 29-31, 2015.

Abstract submissions can be for either

#### **Research Presentations**

This category includes 1-hour oral presentations on research, which may include new research, systematic reviews and new programs; OR

#### **Poster Presentations**

Topics for poster presentations are research, programs, and community projects.

#### Abstracts must be no longer than 300 words and include the appropriate headings:

For Research and Systematic Reviews use: For Programs and Projects use:

Objective(s) Background
Methods Objective(s)
Results Approach
Conclusions Evaluation

Deadline to submit an abstract is **January 16, 2015,** and acceptance notifications will be issued in April 2015.

Further details and submission form may be accessed at www.cdha.ca/2015conference. Questions and submission forms should be directed to Paula Benbow at pbenbow@cdha.ca.



# FREE ACCESS TO COMPENDIUM OF PHARMACEUTICALS AND SPECIALTIES (e-CPS)!

Working with the Canadian Pharmacists
Association, publisher of the Compendium of
Pharmaceuticals and Specialties (CPS), CDHA
is pleased to offer an exclusive benefit, not
available through any other dental hygiene
association. All CDHA members have free access
(a \$349 value) to both the desktop and brand
new mobile versions of this valuable electronic
point-of-care tool.

The CPS is used by more than 200,000 Canadian healthcare providers as a primary source for drug information. It contains more than 2000 product monographs, indications, formulations and doses, relevant practice guidelines, and patient information.

Both the desktop version and CPS mobile on CPhA's RxTx app offer quick and easy search functionality by brand name, generic name, therapeutic class, manufacturer, and DIN or NPN. Both are bilingual, updated regularly, and feature Health Canada advisories.

## NEW e-CPS RXTX MOBILE APP



CPS mobile on CPHA's RxTx app is available for downloading on iOS and Android devices and adds a notes feature, favourites list, email and print functionality, interactive calculators, offline capability not requiring Internet connection except for installation, direct link to publisher, and much more.



Using your mobile device, visit www.cdha.ca/ecps to download the RxTx Mobile app



Using your computer, visit www.cdha.ca/ecps to access e-CPS





## **CJDH** Call for Papers

The Canadian Journal of Dental Hygiene (CJDH) is a quarterly, peerreviewed journal that publishes research on topics of relevance to dental hygiene practice, education, theory, and policy.

CJDH is currently seeking high-quality manuscripts of the following types:

- Original research: These manuscripts (maximum 6000 words) report on the findings of quantitative or qualitative research studies that explore a specific research question.
- **Literature reviews:** These manuscripts (maximum 4000 words) are informative and critical syntheses of existing research on a particular topic. They summarize current knowledge and identify gaps for further study.
- **Short communications:** These manuscripts (maximum 2000 words) should be on a clinical or theoretical topic of interest to oral health professionals.

We also invite readers to submit **Letters to the Editor**, discussing issues raised in CJDH articles published in the previous two issues.

#### **Submission guidelines**

Manuscripts may be submitted electronically to the editorial office at journal@cdha.ca, and should include a covering letter declaring the originality of the work, any conflicts of interests of the author(s), and contact information for the corresponding author. Technical details on the formatting and structure of manuscript submissions may be found in our *Guidelines for Authors* at www.cdha.ca/cjdh.

#### Advertisers' Index

Philips ( <i>ZOOM</i> )IFC
Dentsply ( <i>Cavitron Inserts</i> ) IBC
Canada Post ( <i>Snap AdMail</i> )
GSK (Sensodyne)130
Sunstar G•U•M
Sun Life Financial138
SciCan ( <i>OPTIM 33TB</i> )
e-CPS (Mobile App)
Hu-Friedy ( <i>Resin 8 Colors</i> )215

## THE COLOR RESIN YOU WANT, THE QUALITY YOU DESERVE.

Resin 8 Colors from Hu-Friedy







With Hu-Friedy Resin 8 Colors, you can have the best of both worlds-

the color resin you want, with the Hu-Friedy efficiency and quality you deserve. Hu-Friedy's Resin 8 Colors are ergonomic, lightweight and offer a color-coding system based on specific areas of the mouth.

Plus, each scaler and curette features Hu-Friedy's proprietary EverEdge® technology, which keeps the working ends sharper longer.



## Index to Volume 48 (2014)

The Canadian Journal of Dental Hygiene is indexed according to the medical subject headings established by the National Library of Medicine, US National Institutes of Health, as well as by author. The title of each article is followed by a code that designates the article's category. The categories used in this volume are listed below.

Book Review (BR)
Conference Proceedings (CP)
Editorial (E)
Literature Review (LR)
Letter to the Editor (L)
Original Research (OR)
Short Communication (SC)

#### **SUBJECT INDEX**

#### access to care

Oral cancer screening: Dental hygienists' responsibility, scope of practice, and referral pathway (Rock LD, Takach EA, Laronde DM) (SC) 1:42–46

Poor oral health literacy: Why nobody understands you (Smith W, Brach C, Horowitz AM) (CP) 4:185–86

#### acculturation

Exploring the views of and challenges experienced by dental hygienists practising in a multicultural society: A pilot study (Charbonneau CJ, Kelly DM, Donnelly LR) (OR) 4:139–46

#### adverse effects

Treatment modalities of oral cancer (Prelec J, Laronde DM) (LR) 1:13–19

#### anxiety

Communicating effectively with the dental hygiene client about referral and biopsy (Laronde DM, Wu KY) (SC) 1:40–41

#### biopsy

Communicating effectively with the dental hygiene client about referral and biopsy (Laronde DM, Wu KY) (SC) 1:40–41

A dental hygienist's journey through oral cancer treatment (Eaton M) (E) 1:9–10

Oral cancer and biopsy protocol: A primer for the dental hygienist (Wu KY, Laronde DM) (LR) 1:34–39

#### burnout

Stress and the dental hygiene profession: Risk factors, symptoms, and coping strategies (Lopresti S) (LR) 2:63–69

#### cancer, early detection

Oral cancer and the dental hygienist:

Making a difference and saving lives
(Laronde DM) (E) 1:5-6

Oral cancer screening: Dental hygienists' responsibility, scope of practice, and referral pathway (Rock LD, Takach EA, Laronde DM) (SC) 1:42–46

The oral microbiome and cancer (Kerr AR) (CP) 4:171–73

#### causality

Overcoming the fear of statistics: Survival skills for researchers (Williams KB) (CP) 4:190–92

#### chemotherapy

Dental hygiene care of the head and neck cancer patient and survivor (Rhodes-Nesset S, Laronde DM) (LR) 1:20–26

#### child, preschool

Looking back to move forward:

Understanding service provider, parent, and caregiver views on early childhood oral health promotion in Manitoba, Canada (Schroth RJ, Wilson A, Prowse S, Edwards JM, Gojda J, Sarson J, Harms L, Hai-Santiago K, Moffatt MEK) (OR) 3:99–108

#### clinical compassion

Dental hygiene care of the head and neck cancer patient and survivor (Rhodes-Nesset S, Laronde DM) (LR) 1:20–26

#### community water fluoridation

Community water fluoridation: Why the debate continues/Fluoration de l'eau potable des collectivités: pourquoi le débat se poursuit-il? (Bertone M) (E) 3:92–94

#### **CONSORT** guidelines

Overcoming the fear of statistics: Survival skills for researchers (Williams KB) (CP) 4:190–92

#### cultural competency

Exploring the views of and challenges experienced by dental hygienists practising in a multicultural society: A pilot study (Charbonneau CJ, Kelly DM, Donnelly LR) (OR) 4:139–46

#### data preparation

Data management 101: How to construct and maintain a usable dataset (Bay RC)

(CP) 4:202-203

#### dental benefit plans

Creating a risk-based model for dental benefit design (Mills SE) (CP) 4:174-75

#### dental care

Treatment modalities of oral cancer (Prelec J, Laronde DM) (LR) 1:13–19

What's in your mouth? Your guide to a lifelong smile, by Douglas A Terry; Smile! Your guide to esthetic dental treatment, by Douglas A Terry (Reviewed by Blumer M, Goertson C) (BR) 4:210–11

#### dental care utilization

The influence of social support on dental care utilization among older adults in Canada (Campo M, Yon Y) (OR) 4:147–57

#### dental health behaviour

Causes for non-usage of floss among students in a dental institution in North India: A questionnaire study (Srinivas SR, Singhal R, Kaur N) (OR) 3:109–114

#### dental hygiene

Causes for non-usage of floss among students in a dental institution in North India: A questionnaire study (Srinivas SR, Singhal R, Kaur N) (OR) 3:109–114

Oral cancer and biopsy protocol: A primer for the dental hygienist (Wu KY, Laronde DM) (LR) 1:34–39

#### dental hygiene care

Creating a risk-based model for dental benefit design (Mills SE) (CP) 4:174–75

Dental hygiene care of the head and neck cancer patient and survivor (Rhodes-Nesset S, Laronde DM) (LR) 1:20–26

Dental hygienists: Agents of change for tomorrow's seniors/Les hygiénistes dentaires : des agents de changement pour les aînés de demain (Bertone M) (E) 1:7–8

Interprofessional practice: Translating evidence-based oral care to hospital

care (Prendergast V, Kleiman C) (CP) 4:182–84

What's in your mouth? Your guide to a lifelong smile, by Douglas A Terry; Smile! Your guide to esthetic dental treatment, by Douglas A Terry (Reviewed by Blumer M, Goertson C) (BR) 4:210–11

#### dental hygiene education

Dental hygiene's scholarly identity and roadblocks to achieving it (Walsh MM, Ortega E, Heckman B) (CP) 4:161–63

Exploring the views of and challenges experienced by dental hygienists practising in a multicultural society: A pilot study (Charbonneau CJ, Kelly DM, Donnelly LR) (OR) 4:139–46

The importance of researching dental hygiene education (Kanji Z) (E) 3:87–89

Millennials and dental education: Utilizing educational technology for effective teaching (Blue C, Henson HA) (CP) 4:193–94

Personal technology in the classroom (Hayre M) (E) 4:133–36

In support of dental hygiene education research (Nelson H) (L) 4:212

#### dental students

Causes for non-usage of floss among students in a dental institution in North India: A questionnaire study (Srinivas SR, Singhal R, Kaur N) (OR) 3:109–114

#### dental therapy

Everything old is new again (Long B) (E) 2:51–53

#### diagnosis

Oral cancer and biopsy protocol: A primer for the dental hygienist (Wu KY, Laronde DM) (LR) 1:34–39

#### diversity

Exploring the views of and challenges experienced by dental hygienists practising in a multicultural society: A pilot study (Charbonneau CJ, Kelly DM, Donnelly LR) (OR) 4:139–46

#### drug therapy

Treatment modalities of oral cancer (Prelec J, Laronde DM) (LR) 1:13–19

#### dysplasia

Oral cancer and biopsy protocol: A primer for the dental hygienist (Wu KY, Laronde DM) (LR) 1:34–39

#### early childhood caries

Looking back to move forward:

Understanding service provider, parent, and caregiver views on early childhood oral health promotion in Manitoba, Canada (Schroth RJ, Wilson A, Prowse S, Edwards JM, Gojda J, Sarson J, Harms L, Hai-Santiago K, Moffatt MEK) (OR) 3:99-108

Poor oral health literacy: Why nobody understands you (Smith W, Brach C, Horowitz AM) (CP) 4:185–86

#### entry-to-practice requirement

The importance of researching dental hygiene education (Kanji Z) (E) 3:87–89

#### ethical research

Successfully navigating the human subjects approval process (Cugini MA) (CP) 4:200–201

#### evidence-based practice

Beyond the boundaries: Discovery, innovation, and transformation. . . through collaboration (Wilder RS, Zmetana K) (E) 4:131–32

A journey to improve oral care with best practices in long-term care (McKeown LL, Woodbeck HH, Lloyd M) (OR) 2:57–62

Interprofessional practice: Translating evidence-based oral care to hospital care (Prendergast V, Kleiman C) (CP) 4:182–84

Using the best evidence to enhance dental hygiene decision making (Frantsve-Hawley J, Clarkson JE, Slot DE) (CP) 4:187–89

#### excisional

Oral cancer and biopsy protocol: A primer for the dental hygienist (Wu KY, Laronde DM) (LR) 1:34–39

#### flossing

Causes for non-usage of floss among students in a dental institution in North India: A questionnaire study (Srinivas SR, Singhal R, Kaur N) (OR) 3:109–114

#### focus groups

Looking back to move forward:

Understanding service provider, parent, and caregiver views on early childhood oral health promotion in Manitoba, Canada (Schroth RJ, Wilson A, Prowse S, Edwards JM, Gojda J, Sarson J, Harms L, Hai-Santiago K, Moffatt MEK) (OR) 3:99–108

#### frail elder

A journey to improve oral care with best practices in long-term care (McKeown LL, Woodbeck HH, Lloyd M) (OR) 2:57–62

#### general surgery

Treatment modalities of oral cancer (Prelec J, Laronde DM) (LR) 1:13–19

#### health care providers

Interprofessional practice: Translating

evidence-based oral care to hospital care (Prendergast V, Kleiman C) (CP) 4:182–84

Poor oral health literacy: Why nobody understands you (Smith W, Brach C, Horowitz AM) (CP) 4:185–86

Stress and the dental hygiene profession: Risk factors, symptoms, and coping strategies (Lopresti S) (LR) 2:63–69

#### health promotion

Looking back to move forward:

Understanding service provider, parent, and caregiver views on early childhood oral health promotion in Manitoba, Canada (Schroth RJ, Wilson A, Prowse S, Edwards JM, Gojda J, Sarson J, Harms L, Hai-Santiago K, Moffatt MEK) (OR) 3:99–108

What's in your mouth? Your guide to a lifelong smile, by Douglas A Terry; Smile! Your guide to esthetic dental treatment, by Douglas A Terry (Reviewed by Blumer M, Goertson C) (BR) 4:210–11

#### health surveys

Stress and the dental hygiene profession: Risk factors, symptoms, and coping strategies (Lopresti S) (LR) 2:63–69

#### hierarchy of knowledge

Dental hygiene's scholarly identity and roadblocks to achieving it (Walsh MM, Ortega E, Heckman B) (CP) 4:161–63

#### hookah

Waterpipe smoking: A "health" alternative to cigarettes or a health hazard in disguise? (Khan A, Laronde DM) (LR) 1:27–33

#### human subjects, research involving

Successfully navigating the human subjects approval process (Cugini MA) (CP) 4:200–201

#### hyposalivation

Dental hygiene care of the head and neck cancer patient and survivor (Rhodes-Nesset S, Laronde DM) (LR) 1:20–26

#### imposter phenomenon

Dental hygiene's scholarly identity and roadblocks to achieving it (Walsh MM, Ortega E, Heckman B) (CP) 4:161–63

#### incisional

Oral cancer and biopsy protocol: A primer for the dental hygienist (Wu KY, Laronde DM) (LR) 1:34–39

#### institutional review board

Successfully navigating the human subjects approval process (Cugini MA) (CP) 4:200–201

#### instructions

Causes for non-usage of floss among

students in a dental institution in North India: A questionnaire study (Srinivas SR, Singhal R, Kaur N) (OR) 3:109-114

#### interprofessional practice

Beyond the boundaries: Discovery, innovation, and transformation. . . through collaboration (Wilder RS, Zmetana K) (E) 4:131-32

Interprofessional practice: Translating evidence-based oral care to hospital care (Prendergast V, Kleiman C) (CP) 4:182-84

#### literacy, oral health

Poor oral health literacy: Why nobody understands you (Smith W, Brach C, Horowitz AM) (CP) 4:185-86

#### long-term care

A journey to improve oral care with best practices in long-term care (McKeown LL, Woodbeck HH, Lloyd M) (OR) 2:57-62

#### molecular targeted therapy

Treatment modalities of oral cancer (Prelec J, Laronde DM) (LR) 1:13-19

#### mouth neoplasms

Treatment modalities of oral cancer (Prelec J, Laronde DM) (LR) 1:13-19

#### neck dissection

Treatment modalities of oral cancer (Prelec J, Laronde DM) (LR) 1:13-19

#### occupational stress and dental hygienists

Stress and the dental hygiene profession: Risk factors, symptoms, and coping strategies (Lopresti S) (LR) 2:63-69

#### older adults

Dental hygienists: Agents of change for tomorrow's seniors/Les hygiénistes dentaires : des agents de changement pour les aînés de demain (Bertone M) (E) 1:7-8

The influence of social support on dental care utilization among older adults in Canada (Campo M, Yon Y) (OR) 4:147-57

#### oral cancer

Communicating effectively with the dental hygiene client about referral and biopsy (Laronde DM, Wu KY) (SC) 1:40-41

A dental hygienist's journey through oral cancer treatment (Eaton M) (E) 1:9-10

Oral cancer and biopsy protocol: A primer for the dental hygienist (Wu KY, Laronde DM) (LR) 1:34-39

Oral cancer and the dental hygienist: Making a difference and saving lives (Laronde DM) (E) 1:5-6

Oral cancer screening: Dental hygienists' responsibility, scope of practice, and referral pathway (Rock LD, Takach EA, Laronde DM) (SC) 1:42-46

#### oral care protocol, hospital setting

Interprofessional practice: Translating evidence-based oral care to hospital care (Prendergast V, Kleiman C) (CP) 4:182-84

#### oral health

Exploring the views of and challenges experienced by dental hygienists practising in a multicultural society: A pilot study (Charbonneau CJ, Kelly DM, Donnelly LR) (OR) 4:139-46

The influence of social support on dental care utilization among older adults in Canada (Campo M, Yon Y) (OR) 4:147-57

A journey to improve oral care with best practices in long-term care (McKeown LL, Woodbeck HH, Lloyd M) (OR) 2:57-62

The oral microbiome and cancer (Kerr AR) (CP) 4:171-73

Waterpipe smoking: A "health" alternative to cigarettes or a health hazard in disguise? (Khan A, Laronde DM) (LR) 1:27-33

What's in your mouth? Your guide to a lifelong smile, by Douglas A Terry; Smile! Your quide to esthetic dental treatment, by Douglas A Terry (Reviewed by Blumer M, Goertson C) (BR) 4:210-11

#### oral microbiome

The oral microbiome and cancer (Kerr AR) (CP) 4:171-73

#### osteoradionecrosis

Dental hygiene care of the head and neck cancer patient and survivor (Rhodes-Nesset S, Laronde DM) (LR) 1:20-26

#### pathologist

Oral cancer and biopsy protocol: A primer for the dental hygienist (Wu KY, Laronde DM) (LR) 1:34-39

#### pathology report

Oral cancer and biopsy protocol: A primer for the dental hygienist (Wu KY, Laronde DM) (LR) 1:34-39

#### patient-centred care

Opportunities to increase prevention in dentistry (Compton R) (CP) 4:179-81

Using the best evidence to enhance dental hygiene decision making (Frantsve-Hawley J, Clarkson JE, Slot DE) (CP) 4:187-89

Using prevention and measurement to drive

quality improvement (Smiley CJ) (CP) 4:176-78

#### peer review

Becoming an effective journal reviewer (Spolarich AE, Wilder RS) (CP) 4:197-99

#### periodontal disease

Dental hygiene care of the head and neck cancer patient and survivor (Rhodes-Nesset S, Laronde DM) (LR) 1:20-26

#### prevention

Creating a risk-based model for dental benefit design (Mills SE) (CP) 4:174-75

Dental hygiene care of the head and neck cancer patient and survivor (Rhodes-Nesset S, Laronde DM) (LR) 1:20-26

Everything old is new again (Long B) (E) 2:51-53

Opportunities to increase prevention in dentistry (Compton R) (CP) 4:179-81

Using prevention and measurement to drive quality improvement (Smiley CJ) (CP) 4:176-78

Waterpipe smoking: A "health" alternative to cigarettes or a health hazard in disguise? (Khan A, Laronde DM) (LR) 1:27-33

What's in your mouth? Your guide to a lifelong smile, by Douglas A Terry; Smile! Your guide to esthetic dental treatment, by Douglas A Terry (Reviewed by Blumer M, Goertson C) (BR) 4:210-11

#### professional identity

Advancing the profession (Gurenlian JR) (CP) 4:164-66

Getting your name in print (Fried JL, Battani KE) (CP) 4:195-96

Reflecting on our professional identity/ Réflexions sur notre identité professionnelle (Bertone M) (E) 2:54-56 public health

#### Advancing the profession (Gurenlian JR)

(CP) 4:164-66

Waterpipe smoking: A "health" alternative to cigarettes or a health hazard in disquise? (Khan A, Laronde DM) (LR) 1:27-33

#### punch biopsy

Oral cancer and biopsy protocol: A primer for the dental hygienist (Wu KY, Laronde DM) (LR) 1:34-39

#### quality improvement

A journey to improve oral care with best practices in long-term care (McKeown LL, Woodbeck HH, Lloyd M) (OR)

Using prevention and measurement to drive quality improvement (Smiley CJ) (CP) 4:176-78

#### queen bee syndrome

Dental hygiene's scholarly identity and roadblocks to achieving it (Walsh MM, Ortega E, Heckman B) (CP) 4:161–63

#### radiation

Dental hygiene care of the head and neck cancer patient and survivor (Rhodes-Nesset S, Laronde DM) (LR) 1:20–26

A dental hygienist's journey through oral cancer treatment (Eaton M) (E) 1:9–10

#### radiation caries

Dental hygiene care of the head and neck cancer patient and survivor (Rhodes-Nesset S, Laronde DM) (LR) 1:20–26

#### radiotherapy

Treatment modalities of oral cancer (Prelec J, Laronde DM) (LR) 1:13–19

#### referral

Communicating effectively with the dental hygiene client about referral and biopsy (Laronde DM, Wu KY) (SC) 1:40–41

Oral cancer screening: Dental hygienists' responsibility, scope of practice, and referral pathway (Rock LD, Takach EA, Laronde DM) (SC) 1:42–46

#### risk assessment

Creating a risk-based model for dental benefit design (Mills SE) (CP) 4:174–75 Opportunities to increase prevention in dentistry (Compton R) (CP) 4:179–81

Using prevention and measurement to drive quality improvement (Smiley CJ) (CP) 4:176–78

#### scholarly identity

Dental hygiene's scholarly identity and roadblocks to achieving it (Walsh MM, Ortega E, Heckman B) (CP) 4:161–63

#### scientific writing

Becoming an effective journal reviewer (Spolarich AE, Wilder RS) (CP) 4:197–99 Getting your name in print (Fried JL, Battani KE) (CP) 4:195–96

#### scope of practice

Everything old is new again (Long B) (E) 2:51–53

Oral cancer and the dental hygienist: Making a difference and saving lives (Laronde DM) (E) 1:5-6

Oral cancer screening: Dental hygienists' responsibility, scope of practice, and referral pathway (Rock LD, Takach EA, Laronde DM) (SC) 1:42–46

#### screening

Oral cancer and the dental hygienist: Making a difference and saving lives (Laronde DM) (E) 1:5–6

Oral cancer screening: Dental hygienists' responsibility, scope of practice, and

referral pathway (Rock LD, Takach EA, Laronde DM) (SC) 1:42–46

#### seniors

Dental hygienists: Agents of change for tomorrow's seniors/Les hygiénistes dentaires : des agents de changement pour les aînés de demain (Bertone M) (E) 1:7–8

The influence of social support on dental care utilization among older adults in Canada (Campo M, Yon Y) (OR) 4:147–57

#### shisha

Waterpipe smoking: A "health" alternative to cigarettes or a health hazard in disguise? (Khan A, Laronde DM) (LR) 1:27–33

#### social determinants of health

Exploring the views of and challenges experienced by dental hygienists practising in a multicultural society: A pilot study (Charbonneau CJ, Kelly DM, Donnelly LR) (OR) 4:139–46

#### social support

The influence of social support on dental care utilization among older adults in Canada (Campo M, Yon Y) (OR) 4:147–57

#### squamous cell carcinoma

Dental hygiene care of the head and neck cancer patient and survivor (Rhodes-Nesset S, Laronde DM) (LR) 1:20–26

A dental hygienist's journey through oral cancer treatment (Eaton M) (E) 1:9–10

Treatment modalities of oral cancer (Prelec J, Laronde DM) (LR) 1:13–19

#### stress management

Stress and the dental hygiene profession: Risk factors, symptoms, and coping strategies (Lopresti S) (LR) 2:63–69

#### stress reduction

Stress and the dental hygiene profession: Risk factors, symptoms, and coping strategies (Lopresti S) (LR) 2:63–69

#### stress risk factors

Stress and the dental hygiene profession: Risk factors, symptoms, and coping strategies (Lopresti S) (LR) 2:63–69

#### surgery

Dental hygiene care of the head and neck cancer patient and survivor (Rhodes-Nesset S, Laronde DM) (LR) 1:20–26

A dental hygienist's journey through oral cancer treatment (Eaton M) (E) 1:9–10

#### technology, personal

Millennials and dental education: Utilizing educational technology for effective

teaching (Blue C, Henson HA) (CP) 4:193–94

Personal technology in the classroom (Hayre M) (E) 4:133–36

#### therapeutics

Treatment modalities of oral cancer (Prelec J, Laronde DM) (LR) 1:13–19

#### tobacco cessation

Interrupting the disease of tobacco addiction (Els C) (CP) 4:167–70

Waterpipe smoking: A "health" alternative to cigarettes or a health hazard in disguise? (Khan A, Laronde DM) (LR) 1:27–33

#### tobacco smoking

Interrupting the disease of tobacco addiction (Els C) (CP) 4:167–70

Waterpipe smoking: A "health" alternative to cigarettes or a health hazard in disguise? (Khan A, Laronde DM) (LR) 1:27–33

#### waterpipe

Waterpipe smoking: A "health" alternative to cigarettes or a health hazard in disguise? (Khan A, Laronde DM) (LR) 1:27–33

#### **AUTHOR INDEX**

Battani KE, see Fried JL

#### Bay RC

Data management 101: How to construct and maintain a usable dataset (CP) 4:202–203

#### Bertone M

Community water fluoridation: Why the debate continues/Fluoration de l'eau potable des collectivités: pourquoi le débat se poursuit-il? (E) 3:92–94

Dental hygienists: Agents of change for tomorrow's seniors/Les hygiénistes dentaires : des agents de changement pour les aînés de demain (E) 1:7–8

Reflecting on our professional identity/ Réflexions sur notre identité professionnelle (E) 2:54–56

#### Blue C, Henson HA

Millennials and dental education: Utilizing educational technology for effective teaching (CP) 4:193–94

#### Blumer M, Goertson C

What's in your mouth? Your guide to a lifelong smile, by Douglas A Terry; Smile! Your guide to esthetic dental treatment, by Douglas A Terry (BR) 4:210–11

Brach C, see Smith W

#### Campo M, Yon Y

The influence of social support on dental

care utilization among older adults in Canada (OR) 4:147–57

#### Charbonneau CJ, Kelly DM, Donnelly LR

Exploring the views of and challenges experienced by dental hygienists practising in a multicultural society: A pilot study (OR) 4:139–46

Clarkson JE, see Frantsve-Hawley J Compton R

Opportunities to increase prevention in dentistry (CP) 4:179–81

#### Cugini MA

Successfully navigating the human subjects approval process (CP) 4:200–201

Donnelly LR, see Charbonneau CJ

#### Eaton M

A dental hygienist's journey through oral cancer treatment (E) 1:9–10

Edwards JM, see Schroth RJ Els C

Interrupting the disease of tobacco addiction (CP) 4:167–70

#### Forrest JL, Spolarich AE

Proceedings of the 3rd North American/ Global Dental Hygiene Research Conference: Overview (CP) 4:159-60

Frantsve-Hawley J, Clarkson JE, Slot DE Using the best evidence to enhance dental

hygiene decision making (CP) 4:187–89 Fried JL, Battani KE

Getting your name in print (CP) 4:195-96

Goertson C, see Blumer M Gojda J, see Schroth RJ Gurenlian JR

Advancing the profession (CP) 4:164-66

Hai-Santiago K, see Schroth RJ Harms L, see Schroth RJ Hayre M

Personal technology in the classroom (E) 4:133–36

Heckman B, see Walsh MM Henson HA, see Blue C Horowitz AM, see Smith W

#### Kanji Z

The importance of researching dental hygiene education (E) 3:87–89

Kaur N, see Srinivas SR Kelly DM, see Charbonneau CJ Kerr AR

The oral microbiome and cancer (CP) 4:171–73

#### Khan A, Laronde DM

Waterpipe smoking: A "health" alternative to cigarettes or a health hazard in

disguise? (LR) 1:27–33 **Kleiman C**, see Prendergast V

#### Laronde DM

Oral cancer and the dental hygienist:

Making a difference and saving lives (E)

1:5-6

Laronde DM, see Khan A; see Prelec J; see Rhodes-Nesset S; see Rock LD; see Wu KY

#### Laronde DM, Wu KY

Communicating effectively with the dental hygiene client about referral and biopsy (SC) 1:40–41

Lloyd M, see McKeown LL Long B

Everything old is new again (E) 2:51–53 **Lopresti S** 

Stress and the dental hygiene profession: Risk factors, symptoms, and coping strategies (LR) 2:63–69

#### McKeown LL, Woodbeck HH, Lloyd M

A journey to improve oral care with best practices in long-term care (OR) 2:57–62

#### Mills SE

Creating a risk-based model for dental benefit design (CP) 4:174–75 Moffatt MEK, see Schroth RJ

#### Nelson H

In support of dental hygiene education research (L) 4:212

Ortega E, see Walsh MM

#### Prelec J, Laronde DM

Treatment modalities of oral cancer (LR) 1:13–19

#### Prendergast V, Kleiman C

Interprofessional practice: Translating evidence-based oral care to hospital care (CP) 4:182–84

Prowse S, see Schroth RJ

#### Rhodes-Nesset S, Laronde DM

Dental hygiene care of the head and neck cancer patient and survivor (LR) 1:20–26

#### Rock LD, Takach EA, Laronde DM

Oral cancer screening: Dental hygienists' responsibility, scope of practice, and referral pathway (SC) 1:42–46

Sarson J, see Schroth RJ Schroth RJ, Wilson A, Prowse S, Edwards JM, Gojda J, Sarson J, Harms L, Hai-Santiago K, Moffatt MEK

Looking back to move forward: Understanding service provider, parent, and caregiver views on early childhood oral health promotion in Manitoba, Canada (OR) 3:99–108

Singhal R, see Srinivas SR

Slot DE, see Frantsve-Hawley J Smiley CJ

Using prevention and measurement to drive quality improvement (CP) 4:176–78

#### Smith W, Brach C, Horowitz AM

Poor oral health literacy: Why nobody understands you (CP) 4:185–86

**Spolarich AE**, see Forrest JL **Spolarich AE**, **Wilder RS** 

Becoming an effective journal reviewer (CP) 4:197–99

#### Srinivas SR, Singhal R, Kaur N

Causes for non-usage of floss among students in a dental institution in North India: A questionnaire study (OR) 3:109–114

Takach EA, see Rock LD

#### Walsh MM, Ortega E, Heckman B

Dental hygiene's scholarly identity and roadblocks to achieving it (CP) 4:161–63

Wilder RS, see Spolarich AE

#### Wilder RS, Zmetana K

Beyond the boundaries: Discovery, innovation, and transformation through collaboration (E) 4:131–32

#### Williams KB

Overcoming the fear of statistics: Survival skills for researchers (CP) 4:190–92

Wilson A, see Schroth RJ

Woodbeck HH, see McKeown LL Wu KY, Laronde DM

Oral cancer and biopsy protocol: A primer for the dental hygienist (LR) 1:34–39

Yon Y, see Campo M

Zmetana K, see Wilder RS

#### **MISCELLANEOUS**

Le brossage interdentaire: Déclaration et norme de pratique de l'ACHD 2:70–71 CDHA position statement and practice guideline on interdental brushing 2:70–71 CJDH call for scientific editor 4:209 CJDH editorial board recognition 3:95–97 CJDH ethics policy/Code d'éthique du JCHD 2:75–76; 3:117–18 Guidelines for authors 2:77–79; 3:121–23 Instructions aux auteur(e)s 2:80–82; 3:125–27

Thank you to our reviewers 1:12







## Introducing **Snap Admail**.

Snap Admail™ is a fast and easy online tool for marketing your small business. It gives you a variety of design templates to choose from, precise ways to target your audience and 24/7 expert consultation. Plus printing and mailing of your message is looked after for you. Let Snap Admail™ take the complexity out of marketing your business.

Enter promo code **50SAVE5** and **SAVE \$50**\* on your **FIRST ORDER** at **canadapost.ca/snapadmail** 

